CHILDREN'S, YOUNG PEOPLE AND EDUCATION CABINET COMMITTEE

Wednesday, 12th October, 2022

2.00 pm

Council Chamber

This meeting replaces the one postponed from 13 September 2022, during the period of national mourning





AGENDA

CHILDREN'S, YOUNG PEOPLE AND EDUCATION CABINET COMMITTEE

Wednesday, 12 October 2022 at 2.00 pm
Ask for: Emily Kennedy
Telephone: 03000 419625

Membership

Conservative: Mr M C Dance (Chairman), Mr M Dendor (Vice-Chairman),

Mr D Beaney, Mrs B Bruneau, Mr G Cooke, Mr D Crow-Brown,

Ms S Hamilton, Mr S C Manion, Ms M McArthur and

Mr A Sandhu, MBE

Labour: Mr A Brady and Dr L Sullivan

Liberal Democrat: Mrs T Dean, MBE

Green and

Independent:

Rich Lehmann

Church Mr M Reidy, Mr J Constanti and Mr Q Roper

Representatives:

School Governor

Mrs K Moses

Representative:

UNRESTRICTED ITEMS

(During these items the meeting is likely to be open to the public)

- 1 Introduction/Webcast announcement
- 2 Apologies and Substitutes
- 3 Declarations of Interest
- 4 Minutes of the meeting held on 19 July 2022 (Pages 1 12)
- 5 Performance Monitoring (Pages 13 70)
- 6 Ofsted Update (Pages 71 94)
- 22/00078 Special Educational Needs Commissioning External Tuition Services (Pages 95 - 110)
- 8 SEND Update

- 9 22/00091 Alterations to the Academic School Year 2022-23 (Pages 111 114)
- 10 Verbal Update by Cabinet Members
- 11 Decisions taken outside of the Cabinet Committee meeting cycle (Pages 115 118)
- 12 Work Programme (Pages 119 122)

EXEMPT ITEMS

(At the time of preparing the agenda there were no exempt items. During any such items which may arise the meeting is likely NOT to be open to the public)

Benjamin Watts General Counsel 03000 416814

Tuesday, 4 October 2022



KENT COUNTY COUNCIL

CHILDREN'S, YOUNG PEOPLE AND EDUCATION CABINET COMMITTEE

MINUTES of a meeting of the Children's, Young People and Education Cabinet Committee held at Online on Tuesday, 19th July, 2022.

PRESENT: Mr M C Dance (Chairman), Mr M Dendor (Vice-Chairman), Mr C Beart, Mr A Brady, Mr G Cooke, Mr D Crow-Brown, Ms S Hamilton, Rich Lehmann, Ms M McArthur, Mr A Sandhu, MBE and Dr L Sullivan

OTHER MEMBERS:

OFFICERS:

UNRESTRICTED ITEMS

17. Apologies and Substitutes

(Item 2)

Apologies were received from Mr Manion and Mrs Dean for whom Mr Streatfeild is present.

18. Declarations of Interest

(Item 3)

19. Minutes of the meeting held on 10 May 2022

(Item 4)

RESOLVED that the minutes of the meeting of the Children's, Young People and Education Cabinet Committee held on 10 May 2022 were correctly recorded and that they be signed by the Chair.

20. Performance Monitoring

(Item 5)

Katherine Atkinson, Assistant Director of Management Information and Intelligence; Stuart Collins, Director – Integrated Children's Services- Early Help Lead; and Sarah Hammond, Corporate Director of CYPE were in attendance for this item

- 1) Ms Atkinson introduced the report.
- 2) Further to comments and questions from Members, it was noted:
 - There were no waiting lists for educational psychology assessments. However, there were still EHCPs that were taking longer than 20 weeks. Performance had dropped since the published information. This was due to pressures around finding suitable placements to name on final EHCPs. The SEN service was going through consultation for restructure, and this may have had an impact.

- It was thought that the reoffending rate has been affected by the closure of the courts during the Covid-19 pandemic.
- Social work caseload rates were high, but the caseloads were being managed well and there were strategies in place around recruitment to increase social worker numbers.
- There was a rise in exclusions in secondary education. Close work was being undertaken with schools to understand the reasons and challenges that had come from the Covid-19 pandemic. The Department for Education (DfE) had issued new guidance around attendance and exclusions.
- 3) RESOLVED to note the report.

21. Ofsted Update

(Item 6)

Katherine Atkinson, Assistant Director of Management Information and Intelligence was in attendance for this item

- 1) Ms Atkinson introduced the report.
- 2) RESOLVED to note the report.

22. Ofsted Inspection of Children's Services (Item 7)

Sarah Hammond, Corporate Director of CYPE was in attendance for this item

- 1) Ms Hammond outlined the report. Members were reminded that the inspection related to Children's Services but did not relate to open access services, SEN, schools or the Youth Offending Service.
- 2) Further to comments and questions from Members, it was noted:
 - Mr Brady raised concerns that staff needed to be engaged with, be able to contribute to service improvement and feel reassured that their concerns were heard.
 - An anonymous staff survey of CYPE staff had been conducted at the end of 2021 and had over 1500 responses. The responses from CYPE staff had improved on the responses from the previous year, particularly with regard to senior leadership engagement and feeling able to give their honest opinions about being CYPE staff. There had also been a separate survey for social work staff. The survey results showed communications with staff from senior management was well received.
 - There had been issue nationally with the retention of qualified social workers and many had left the profession. KCC was working hard on the retention of social workers but it was acknowledged that it had been difficult for social workers during the Covid-19 pandemic. Ofsted had looked at supervision files for social workers during their inspection and they had seen that social workers had been personally supported as well as there being communication from senior management.
 - Newly Qualified Social Workers (NQSWs) had capped caseloads of no more than 10 cases and were to be given the less complex cases. Therefore,

recruitment of NQSWs did not have the same impact as recruiting experienced Social Workers. Work was also being undertaken to recruit experienced Social Workers and this would be aided by the outcome of the inspection rating.

- Since the Covid-19 pandemic, cases had become more complex and 'throughput' of cases was slower. Social workers conducting visits had not had the same ad hoc supervision due to the pandemic and other partner agencies involved with children had not been as available.
- No union or staff representative had raised concerns with Ms Hammond or to her knowledge, any of the Directorate's Management. Social work staff were treated with parity of esteem. It was recognised that KCC was able to recruit excellent but diversely qualified staff into Early Help work. Social workers had to be qualified and registered to deliver statutory social work.
- 3) Mrs Chandler said that the judgement of the inspection did not mean that KCC was not going to continue on the journey of improvement. Members had shown their appreciation to front line staff during the debate and this was echoed. Thanks and congratulations were given to staff for their work.
- 4) RESOLVED to note the report.

23. SEND Update

(Item 8)

Mark Walker, Director of SEND and Sarah Hammond, Corporate Director of CYPE were in attendance for this item.

- 1) Further to comments and questions, it was noted:
 - Demand for EHCPs had remained high. Work was being undertaken to make sure all children with SEN were receiving support so that this would reduce the requirement for EHCPs. The redesign of the service would improve performance.
 - There were challenges in identifying placements for EHCPs.
 - There had been a staff consultation on the redesign. Staff were engaged in face-to-face and online sessions, an inbox was set up for questions, staff were able to submit comments anonymously and the consultation was extended to allow further feedback and engagement.
 - Parents and carers were being urged to make their applications for school transport linked to new EHCPs. 38% had not made their application for school transport, some of whom would not require this service but those who did were urged to make their application as soon as possible.
- 3) RESOLVED to note the update.

24. Review of Commissioning Plan for Education Provision in Kent 2022-26 (Item 9)

Nick Abrahams, Area Education Officer (West Kent) was present for this item.

1) Mr Abrahams outlined the report. The report was a review of the previous year's Commissioning Plan for Education Provision (KCP), assessing forecasting

accuracy and outlining any changes in short-term commissioning intentions to the KCP.

- 2) Further to questions and comments, it was noted:
 - 778 SEND places were being commissioned and the report said 40 had been allocated for September. However, places had been brought forward and 106 specialist places were to be commissioned for September.
- 3) RESOLVED to endorse the recommendations as outlined in the report.

25. The Responsibilities and Support Services for Kent's Children Not in Employment, Education and Training (NEET) (Item 10)

Stuart Collins, Integrated Children's Services (Early Help Lead) and Helen Cook, Senior Commissioner were present for this item

- 1) Mr Collins introduced the report.
- 2) Further to questions from Members, it was noted:
 - The greatest numbers of young people dropped out of education at October half-term. In order to address this issue, work was being done to increase the number of Further Education entry point times.
 - The Education People were tracking the young people and the impact of Covid-19. KCC was performing contract monitoring. The biggest challenge was with NEETs who were not engaging with support services.
 - The prevention of NEETs started in reception, building children and young people's aspirations and was about celebrating school.
- 3) RESOLVED to note the report.

26. North Kent Serious Youth Violence Programme; Contextual Safeguarding work

(Item 11)

Hayley Bodiam, Practice Development Lead; Stuart Collins, Integrated Children's Services (Early Help Lead); Ben Watts, General Counsel and Sarah Hammond, Corporate Director for CYPE were in attendance for this item

- 1) Mr Collins introduced the report.
- 2) Further to questions and comments, it was noted:
 - The Contextual Safeguarding work was Kent Police led and evidence-based approach and practice framework. It helped build understanding of the extrafamilial risks to adolescents. It was overseen by the University of Bedfordshire. A report on Serious Youth Violence Programme was commissioned due the need which was identified within data. The Violence Reduction Unit (VRU) was police-led but some KCC staff had been Page 4

seconded into the VRU to work alongside police. These pieces of work were linked but also separate. The Contextual Safeguarding work was with young people looking at places and spaces and making those safer, which had positive impacts on the community.

- One of the reasons for the increase in the re-offending rate was thought to be the delays that had happened with the criminal courts as a result of the Covid-19 pandemic. It was noted that indicators for Gravesend, Sevenoaks and Swale were RAG-rated red. It was noted that there were different challenges in different areas.
- There was no key decision linked to this work. Further work would be undertaken outside of the meeting to ensure due diligence in regard to governance.
- A pilot had taken place in Maidstone and consultations had taken place with partners.
- 3) RESOLVED to note the report.

Dr Sullivan asked for it to be noted that she did not support the motion.

27. Headstart

(Item 12)

Angela Ford, Programme Manager; and Stuart Collins, Integrated Children's Services (Early Help Lead) were in attendance for this item

- 1) Mr Collins introduced the report.
- 2) Further to questions from Members, it was noted:
 - All staff had appropriate future plans or roles to slot into and the learning from HeadStart would assist with taking forward the Thrive programme.
 - Data showed that the aims and goals from Headstart had been met. What success would look like had been agreed with young people and schools had been supportive of the work that had been done. The KPIs had been developed at the beginning of the programme and many of them exceeded. It was a 'test and learn' programme.
 - Social media advertising had been used to promote the two websites linked to HeadStart, Kent Resilience Hub and Moodspark
 - 21 Emotional Wellbeing Teams, funded by NHS England were going to be working in Kent. KCC was project-managing the implementation of the teams on behalf of NHS Kent and Medway. Kent's plan was to roll out Emotional Wellbeing Teams in 50% of schools, whereas nationally only 35% of an area would be rolled out.
 - The sustainability details for HeadStart were contained within the report.
 - Mrs Chandler said the schools' and community awards were particularly valuable and young people who were parents themselves had said that Headstart had helped them with their own children.
- 3) RESOLVED to note the report.

28. SACRE Agreed Syllabus

(Item 13)

Katy Reynolds, Democratic Services Officer was present for this item

- 1) Ms Reynolds introduced the report.
- 2) RESOLVED to agree to note the report.

29. 22/00065 - Multiply Project

(Item 14)

Terry Burgess, Head of CLS; Jude Farrell, Operations Manager – Skills for Life and Christy Holden, Head of Strategic Commissioning (Children and Young People's Services) were present for this item

- 1) Mr Burgess introduced the report.
- 2) Further to questions from Members, it was noted:
 - The work on numeracy would be with Further Education Colleges and there
 was engagement with possible partners. There would be 10 types of
 intervention (as outlined in the report).
 - It was hoped that the reach would be increased through the engagement and procurement process. The aim was that more adults achieve Level 2 qualifications, functional skills qualifications in maths and as a result, employers would report less gaps in numeracy skills. It was hoped that adults would gain confidence through numeracy skills to access work or move up within the workplace. Outcomes from the project would be tracked.
 - This was new funding and participants will be working in a 'greenfield area' for this work.
 - Children's Commissioning were to assist the lead officers on the project to ensure there was no duplication of work.
- 3) Mrs Prendergast said thanks to officers for their work on the project. It was acknowledged that a lack of basic numeracy skills was an obstacle in all sorts of ways including at work and in domestic life, running a household.
- 4) RESOLVED to endorse the recommendations outlined in the report.

30. 22/00057 - Post 16 Transport Policy Statement Correction 2022/23 (Item 15)

Craig Chapman, Head of Fair Access was in attendance for this item

- 1) Mr Chapman introduced the report.
- 2) Further to questions from Members, it was noted:
 - The Kent Wheels 2 Work scheme was not implemented within Fair Access. It was lack of interest which had resulted in the closure of the scheme.
 - A funding source would need to be identified if a new scheme for psot-16 transport was to be put into place.
 Page 6

3) RESOLVED to endorse the recommendations outlined in the report.

31. Update on the 16-19 review and future plans (Item 16)

Christine McInnes, Director of Education was in attendance for this item

- 1) Ms McInnes introduced the report.
- 2) Further to questions and comments from Members, it was noted:
 - A Member said that it was a well thought out review and all reviews should follow the same methodology. The collaborative approach taken, engaging with stakeholders was praised.
 - There were 30 focus groups of young people identified through providers and also, NEET young people were involved. There were around 5 young people in each focus group.
 - Concerns were raised about the availability of apprenticeships in Kent. Issues around apprenticeships and quality were being addressed.
 - The cost of travel was important but it was identified that young people needed good careers information and guidance. Parents were key influencers in the choices their children were making in the post-16 sector but choices were made based on what parents and children were familiar with, as the information parents had was quite confused.
 - There were 2 pilot schemes (in the Gravesham and Dover areas) of joint planning between post-16 providers to try to get more of a spread within local areas.
- 3) RESOLVED to note the report.

32. 22/00055 - Proposed Expansion of Maidstone Grammar School for Girls (Item 17)

1) RESOLVED to endorse the recommendations as outlined in the report.

33. 22/00059 - Proposal to permanently expand Highsted Grammar School, Highsted Road, Sittingbourne, ME10 4PT from 120 places to 150 places for September 2023

(Item 18)

Marisa White (Area Education Officer – East Kent) was in attendance for this item.

- 1) Ms White outlined the report. Following a redesign of the project after Planning Pre-Consultation and increase in prices due to inflation, the cost of the project had increased.
- 2) RESOLVED to endorse the recommendations as outlined in the report.

34. 22/00060 - Governing Body proposal to make prescribed changes to Laleham Gap (Foundation) Special School from September 2022 (Item 19)

Marisa White (Area Education Officer – East Kent) was in attendance for this item.

- 1) Further to guestions from Members, it was noted:
 - When the school was built, a residential block was built next to it. However, prior to the Covid-19 pandemic, there had been a consultation and numbers requiring the residential places had been low so it had not been feasible to continue to offer this.
 - It had been identified that a small number of pupils required targeted support or an extra year to get them ready for college and to prevent drop out. A consultation had been undertaken and the changes were supported
- 2) RESOLVED to endorse the recommendations as outlined in the report.
- 35. 22/00061 Proposal to establish a new 15 place Special Resource Provision at Copperfield Academy, Dover Road East, Gravesend DA11 0RB, for September 2022
 (Item 20)

Ian Watts (Area Education Officer – North Kent) was in attendance for this item.

- 1) Mr Watts introduced the report.
- 2) RESOLVED to endorse the recommendation in the report.
- 36. 22/00066 Notification of an increase in costs to install adequate water supply and hydrants for the proposal to expand Gravesend Grammar School, Church Walk, Gravesend, Kent, DA12, as previously determined by the Cabinet Member on 22nd July 2020 by Decision No 19/00083 (Item 21)

Ian Watts (Area Education Officer – North Kent) was in attendance for this item.

- 1) Mr Watts introduced the report.
- 2) RESOLVED to endorse the recommendation in the report.
- 37. 22/00067 Proposed forecast expenditure of projects exceeding £1m within the Annual Planned Enhancement and Modernisation Programme (Item 22)

Joanne Taylor, Head of Capital Delivery was in attendance for this item

- 1) Ms Taylor introduced the report.
- 2) RESOLVED to endorse the recommendations as outlined in the report.

38. 22/00068 - Refurbishment and reprovisioning of dining facilities at The John Wallis Academy, Ashford

(Item 23)

Lee Round, Area Education Officer was in attendance for this item

- 1) Mr Round introduced the report.
- 2) RESOLVED to endorse the recommendations as outlined in the report.

39. 22/00069 - Proposal to agree funding to expand Meopham School, Wrotham Road, Meopham, Kent DA13 0AH by increasing the Published Admission Number (PAN) from 140 places to 200 places (Item 24)

Ian Watts (Area Education Officer – North Kent) was in attendance for this item.

- 1) Mr Watts introduced the report.
- 2) Further to questions from Members, it was noted:
 - Travel to school areas were much wider for secondary age children. There were 'dot maps' showing where pupils were travelling from.
 - Bus facilities had been enhanced on site. Over the first 5 years after the project was completed, the bus infrastructure would be reviewed and work undertaken collaboratively with colleagues in Highways.
- 3) RESOLVED to endorse the recommendation in the report.

40. Decisions Taken Outside of the Cabinet Committee Meeting Cycle (*Item 25*)

Sarah Hammond, Corporate Director of CYPE and Craig Chapman, Head of Fair Access were in attendance for this item

- 1) Further to questions from Members, the following points were noted:
 - A significant number of parents had not yet applied for SEN transport for September. Those that had applied were in the assessment and allocation system and would have transport allocated to them.
 - Concerns were raised regarding transport for children in transition between schools.
 - Cabinet members and officers were working over the summer period on the transport issues.
- 2) RESOLVED to note the report.

41. Verbal Update by Cabinet Members (Item 26)

1) Mrs Prendergast said the first key stage 2 attainment statistics since 2019 had recently been published, covering the attainment of year 6 pupils. Sadly but not

unexpectedly, 59% of pupils were assessed to be meeting the expected standard in all of reading, writing and maths, down from 65% in 2019.

The Schools Bill had proved to be controversial, with a significant number of amendments made as it has progressed through the House of Lords. KCC was submitting an expression of interest in participating in the "test and learn" phase of the government plans to promote Local Authority established Multi Academy Trusts. Whether KCC was successful or not, during the autumn term officers were work with the Kent Association of Headteachers to engage the range of providers in the education sector to consider options related to the Schools Bill.

There was an update on the locally commissioned review of 16-19 provision -Pathways for All. Members were encouraged to read the summary if not the document in full.

Mrs Prendergast met with Simon Cook, Chief Executive of Mid -Kent college and visited their campus in Maidstone where she learnt about the breadth of their offer. future plans and was able to talk with some students.

The three Kent FE colleges educate 25,470 students and like other education settings, had to support them both during and post pandemic. A letter from Lucy McLeod, Chief Education Officer at the EKC Group, was received about the very positive impact of the Covid Outbreak Management Fund (COMF) funding which was distributed across Kent last year. They expanded 1:1 and group counselling, established a wide range of additional clubs, alongside trips and visits for students to engage in and trained Mental Health First Aiders. Thanks were given to Lucy for taking the time to feedback the impact of the funding on supporting students.

KCC's Reconnect programme was still working with schools, and the second in a series of hackathons last month saw nine school teams focusing on ways to improve health, wellbeing and the ability to engage with learning within their school communities. Mrs Prendergast spent some time talking to pupils as they formulated their ideas and the presentation. The three overall winners were The School of Science and Technology (Maidstone), St Peter's CEP School (Folkestone), and Lady Joanna Thornhill PS (Ashford). Congratulations were given to them and to all those who took part.

Behind the scenes, officers were continuing to drive improvement in a variety of ways and thanks were given for this good work.

The Transport Eligibility team in Fair Access had streamlined the way parents secure free school transport for their children. Secondary transfer mainstream families were contacted to advise them of their child's eligibility status, reducing the administrative burden of processing two and a half thousand applications. This allowed the team to focus on the assessment of SEN pupils applications, which could be fully automated to allow consideration of each child's individual circumstances. This placed KCC in the best possible position to meet the challenges of finalising school transport against a backdrop of a pressured transport sector and record high fuel prices.

Some bus services which serve schools are being withdrawn from September. This was unfortunately due to a combination of bus operator service withdrawals and the reduction in bus subsidies that KCC provided to keep certain services operating. Page $10\,$

The challenges that had led to these service withdrawals included lower passenger numbers combined with expensive fuel costs, driver shortages and rising inflation affecting the cost of maintaining vehicles. Colleagues in Public Transport were in direct communication with schools who were to be affected by service withdrawals, and communications were being distributed to Kent families and on our website.

KCC would ensure that travel options were provided to pupils who are eligible for free school transport, fulfilling our statutory duty to do so. A child's entitlement to free school transport was not dependent on the mode of travel they currently use, which unfortunately meant that pupils would not become entitled to free school transport as a result of the changes. A dedicated resource was available on Kent.gov.uk to advise parents on what they could do if they found themselves affected by the changes. KCC was to provide refunds to any parents who have bought a Kent Travel Saver bus pass which could not be used because services had been withdrawn or were to be later this year. KCC was also working closely with other bus operators to see if they were able to offer any services to those being withdrawn but it was recognised that all operators are facing the same set of challenges.

It was acutely understood how difficult these changes would be for families across Kent and every effort was being undertaken to reduce their impact, however, KCC alone was not able to balance the impact currently being felt nationally across the transport sector.

Last week, two burst water mains on the Isle of Sheppey resulted in residents and schools being left without water for two days. Schools and settings had to clos as they could not operate safely.

A Red Alert weather warning had been issued for the first time for the week beginning 18 July 2022. Officers disseminated DfE advice and guidance to schools, which was to stay open if possible and to take sensible precautions and very small number of schools closed, if, for example, their air conditioning had broken down. Thanks were given to school colleagues in continuing to work and ensure schools remained open for children and young people.

On related matters, at the beginning of May, Internal Audit reviewed CYPE's Business Continuity Plans. CYPE's engagement was managed through the Directorate's Resilience Forum and the Directorate received the highest possible Audit rating of "high assurance" with prospects for further improvements being deemed "very good".

On 4 July, a webinar covering Emergency Planning, Business Continuity Planning and Prevent was held for all schools to highlight the Council's roles and responsibilities in planning for and responding to incidents and emergencies and to highlight the services on offer to support schools. More than 200 school colleagues participated and gave positive very feedback and we have seen increased contact from schools seeking advice and support. The webinar recording was still available on KELSI for those who did not attend the live event.

Thanks were given to all the education leaders and staff across the county that have worked with children, young people and adults through a very challenging year.

- 2) In response to questions from Members, it was noted:
 - There had been a technical issue with the website for Kent Saver Bus Pass applications but this had been resolved.
- 3) Mrs Chandler said that the preliminary work had begun on the 0-5 Strategy and there was an intention to set up a 'Task and Finish Group' to start in September.

The KCC response to the SEND green paper was to go to the meeting of Cabinet on 21 July 2022. While the response was from KCC, Mrs Chandler and Mrs Prendergast had been holding stakeholder events and speaking to children and young people, parents, head teachers and deputy head teachers, SEN coordinators, primary and secondary schools, to formulate the response.

Mrs Chandler was looking forward to attending Virtual School Kent's evening event for its young people in care in years 12 to 13. The Greatest Gala was being held at Detling Showground and was to bring young people together from around the county to celebrate their achievements over the past year. 250 nominations were received, with 200 receiving awards and 14 receiving top awards. A special award was to be presented in memory of Mrs Ann Allen and her contribution to the community.

42. Work Programme

(Item 27)

1) Members noted the work programme.

Children, Young People and Education Directorate Scorecard

June 2022

Produced by: Management Information & Intelligence, KCC

Publication Date: 18th August 2022



This page is intentionally blank

Children, Young People and Education Directorate Scorecard

Guidance Notes

Notes: Please note that there is no 2019-20 or 2020-21 Education attainment data due to the impact of Coronavirus (COVID-19).

Figures for indicator CYPE8 (Rate of proven re-offending by CYP) shown in red have not been published by the Minstry of Justice (MoJ) but are included for information in this scorecard.

Please note that not all Children's Social Work indicators can be shown broken down by District for the associated CSWS team, as caseloads relating to these indicators are held by Area and Kent LA level teams. Cases included in a dataset are based on the Service working with the child and not the child's geographical residence. For new Teams/Services that are created within CSWS or EH, there will be no historical data shown initially, as it is only available from the point at which the new Team/Service begins.

POLARITY

Н	The aim of this indicator is to achieve the highest number/percentage possible
L	The aim of this indicator is to achieve the lowest number/percentage possible
Т	The aim of this indicator is to stay close to the target that has been set

RAG RATINGS

RED Floor Standard* has not been achieved

AMBER Floor Standard* achieved but Target has not been met

GREEN Target has been achieved

* Floor Standards are set in Directorate Business Plans and if not achieved must result in management action

$DIREC \frac{\Phi}{1}ON OF TRAVEL (DOT)$

്വ

Performance has improved

Performance has worsened

Performance has remained the same

INCOMPLETE DATA

N/A

Data not available

Data to be supplied

Data in italics indicates previous reporting year

MANAGEMENT INFORMATION CONTACT DETAILS

 Wendy Murray
 03000 419417

 Maureen Robinson
 03000 417164

 Matt Ashman
 03000 417012

 Chris Nunn
 03000 417145

MIEducation&WiderEH@kent.gov.uk
MIIntensiveEH&SocialCare@kent.gov.uk

DATA PERIOD

R12M Monthly Rolling 12 months

MS Monthly Snapshot

YTD Year To Date

Q Quarterly

A Annual

CHILDREN, YOUNG PEOPLE AND EDUCATION SCORECARDS

CYPE Children, Young People and Education Directorate Scorecard

EY Early Years Scorecard

NEET NEET Monthly Scorecard

SEND Special Educational Needs & Disabilities Scorecard

ICS Intensive EH and CSWS Monthly Performance Report

KEY TO ABBREVIATIONS

CIC Children in Care

CSWT Children's Social Work Teams
CYP Children and Young People

DWP Department for Work and Pensions

EY Early Years

EYFE Early Years Free Entitlement
EYFS Early Years Foundation Stage

FF2 Free For Two
FSM Free School Meals

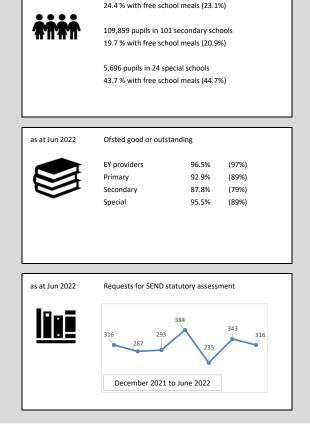
NEET Not in Education, Employment or Training

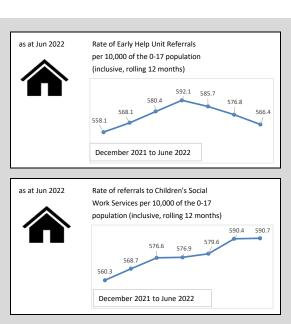
SCS Specialist Children's Services
SEN Special Educational Needs

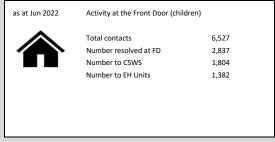
131,441 pupils in 459 primary schools


Directorate Scorecard - Kent Activity/Volume

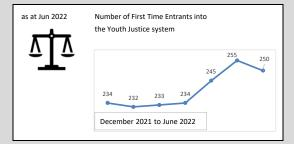
as at May 2022











as at Jun 2022	Open Access Indicators	
. M .	Number of Focused Support Requests started during the month	142
4 II II II	• by Children Centre	65
	by Youth Hub	77
	% of Focused Support Requests supported by Open Access after 3 months	59.4%
	Number of clients supported (interventions and sessions)	6,452

- · Figures shown in brackets are National averages
- Free School Meal averages are as at January 2022 school census and based on state funded schools only
- Ofsted National averages are as at 30th June 2022, except EY Providers average which is as at August 2021

Integra	ted Children's Services Monthly Indicators	Polarity Data Period QPR			Monthly	/ Trends			Latest Month	DOT	Target 2022-23	RAG 2022-23	Kent Outturn 2021-22	Target 2021-22	RAG 2021-22	Benchmark Group 2020- 21	England 2020-21	Linked to SDP?
			Dec-21	Jan-22	Feb-22	Mar-22	Apr-22	May-22	Jun-22							SN or SE		
SCS03	Percentage re-referrals to Children's Social Work Services within 12 months of a previous referral (R12M)	L R12M	22.9	22.4	22.2	22.0	21.8	21.3	21.4	Û	25.0	GREEN	22.0	25.0	GREEN	21.5	22.7	
SCS08	Percentage of Returner Interviews completed for those with SCS Involvement	H R12M	93.0	93.1	93.0	92.6	92.6	91.8	90.1	Û	90.0	GREEN	92.6	90.0	GREEN	N/A	N/A	1
SCS13	Percentage of children becoming subject to a child protection plan for the second or subsequent time	T R12M ✓	19.7	20.2	20.0	19.8	20.5	20.1	21.4	Û	20.0	GREEN	19.8	20.0	GREEN	22.5	22.1	
SCS18	Children in Care in same placement for the last two years (for those in care for two and a half years or more)	H MS 🗸	74.6	74.6	76.0	76.1	75.8	76.2	75.2	Û	70.0	GREEN	76.1	70.0	GREEN	64	N/A	
SCS19	Percentage of CIC Foster Care in KCC Foster Care/Rel & Friends placements (exc UASC)	H MS ✓	79.2	79.3	78.1	78.3	78.0	76.7	75.4	$\hat{\mathbb{T}}$	85.0	AMBER	78.3	85.0	AMBER	N/A	N/A	1
SCS29	Average number of days between becoming a child in care and moving in with an adoptive family	L R12M ✓	372.1	368.9	374.3	391.1	401.9	393.2	418.7	Û	426.0	GREEN	391.1	426.0	GREEN	372	418	
SCS34	Percentage of care leavers in education, employment or training (of those KCC is in touch with)	H R12M ✓	56.0	55.6	57.3	57.9	59.6	60.4	60.5	仓	65.0	AMBER	57.9	65.0	AMBER	N/A	N/A	
SCS37	Percentage of Case File Audits graded good or outstanding	H R12M ✓	81.8	80.2	80.2	79.9	79.9	79.9	79.9	⇔	80.0	AMBER	79.9	80.0	AMBER	N/A	N/A	
SCS40	Percentage of case holding posts filled by permanent qualified social workers	H MS ✓	90.5	89.0	85.3	83.3	77.2	77.0	75.9	Û	85.0	AMBER	83.3	85.0	AMBER	N/A	N/A	
SCS42	Average caseloads in the CIC Teams	L MS	14.8	15.0	15.1	16.0	16.2	17.1	16.6	仓	15.0	AMBER	16.0	15.0	AMBER	N/A	N/A	
SCS43	Average caseloads in the CSWT Teams	L MS	22.9	23.3	24.0	25.9	27.3	27.2	28.3	Û	18.0	RED	25.9	18.0	RED	N/A	N/A	
EH72-F	Percentage of referrals to an Early Help Unit where a previous episode ended within 12 months	L R12M	27.4	27.0	26.9	26.6	26.7	27.0	27.2	Û	25.0	AMBER	26.6	25.0	AMBER	28	N/A	Yes
EH52-F	Percentage of EH Assessments completed in the given month, within 6 weeks of allocation	H MS	84.8	84.8	85.2	85.3	84.9	84.3	83.8	Û	85.0	AMBER	85.3	80.0	GREEN	N/A	N/A	Yes
	Percentage of EH Unit Case Audits rated good or outstanding	H R12M	75.3	78.2	78.2	78.1	78.1	79.4	79.4	⇔	80.0	AMBER	78.1	80.0	AMBER	N/A	N/A	
EH16-F	Percentage of EH cases closed with outcomes achieved that come back to EH or CSWS in 3 mths $$	L R12M	13.1	13.1	13.2	13.4	13.4	13.6	13.4	仓	15.0	GREEN	13.4	15.0	GREEN	N/A	N/A	
	Average Caseload within EH Units (Families)	L MS	14.5	15.0	15.4	15.6	14.9	14.7	14.8	Û	15.0	GREEN	15.6	15.0	AMBER	N/A	N/A	

Integra	ted Children's Services Quarterly Indicators	Polarity	Data Period	QPR	Qu	arterly Tre	nds	Latest Quarter	DOT	Target 2022-23	RAG	Kent Outturn 2021-22	Target 2021-22	RAG 2021-22	Benchmark	England & Wales as at May 2021	Linked
					Q2 21-22	Q3 21-22	Q4 21-22	Q1 22-23							SN or SE		
CYPE8	Rate of proven re-offending by CYP	L	Q		37.5	40.9	39.4	40.3	仓			39.4	35.0	AMBER	38.3	37.8	

Note: This target is out of date and the indicator requires updating and therefore this will be refreshed once this work has been done by the County Youth Justice Board.

Management Information, CYPE, KCC

Education	on Monthly Indicators	Polarity	Data Period	QPR			Monthly	/ Trends			Latest Month	DOT	Target 2021-22	RAG	Kent Outturn 2020-21	Target 2020-21	RAG 2020-21	Benchmark Group 2020- 21	England 2020-21	Linked to SDP?
					Dec-21	Jan-22	Feb-22	Mar-22	Apr-22	May-22	Jun-22							SN or SE		
SEND20	Percentage of Education, Health and Care Plans (EHCPs) issued within 20 weeks	Н	MS		32.2	46.2	51.7	59.2	51.8	30.3	39.4	仓	60	RED	31.6	60	RED	66.8	58	Yes
SISE71	Percentage of Year 12-13 age-group (16-17 year olds) not in education, employment or training (NEET) [seasonally impacted indicator]	L	MS		2.6	2.8	2.9	3.1	3.1	3.1	3.2	Û	2.9	AMBER	3.0	2.9	AMBER	2.5	2.8	Yes
CYPE1	Percentage of pupils being placed in independent or out-of-county special schools - Kent responsible EHCPs	L	MS		10.7	10.8	10.8	10.8	10.7	10.6	10.6	\$	9	RED	10.5	9	AMBER	N/A	N/A	Yes
EH43	Number of pupils permanently excluded from the primary phase - all Year R to Year 6 pupils	L	R12M		10	12	13	14	14	16	16	\$	8	RED	3	8	GREEN	N/A	N/A	Yes
EH44	Number of pupils permanently excluded from the secondary phase - all Year 7 to Year 14 pupils	L	R12M		15	16	22	24	28	34	34	\$	18	RED	9	27	GREEN	N/A	N/A	Yes
CYPE6	Percentage of Children Missing Education cases, closed within 30 school days	н	R12M		90.9	90.1	89.3	89.9	90.1	91.2	88.2	Û	90	AMBER	88.8	90	AMBER	N/A	N/A	
CYPE22	Percentage of CYP registered to EHE who receive an offer of a visit within 10 school days of them being brought to our attention	Н	R12M		92.6	91.5	89.0	88.8	88.6	89.1	89.1	⇔	95	AMBER	92.7	95	AMBER	N/A	N/A	

Please note that there is no 2019-20 or 2020-21 Education attainment data due to the impact of Coronavirus (COVID-19) Data Perio Linked Latest Target Target England **Education Annual Indicators** Annual Trends RAG DOT Group 2020-21 to SDP? Year 2020-21 2021-22 2020-21 2019-20 2020-21 SN or SE Percentage of DWP and other identified eligible 2 year olds taking up a free early Û н Α 74.4 69.8 64.0 70 RED 70 N/A N/A education place [seasonally impacted indicator Н EY14 Percentage of pupils at EYFS achieving a Good Level of Development Α 74.0 N/A N/A 76 N/A N/A 76 N/A N/A Yes EY15 Α 19 Yes Percentage of pupils at EYFS achieving a Good Level of Development - FSM gap 21 N/A N/A 19 N/A N/A N/A N/A Percentage of pupils at KS2 achieving age-related expectations in Reading, writing & SISE4 Α 68 N/A N/A 70 N/A N/A N/A Percentage of pupils at KS2 achieving age-related expectations in Reading, writing & SISE16 Α 23 20 20 N/A N/A N/A N/A N/A N/A Yes mathematics - FSM gap SISE12 Average score at KS4 in Attainment 8 Н Α 47.4 N/A N/A 49.0 N/A N/A 49.0 N/A N/A Yes SISE19 Average score at KS4 in Attainment 8 - FSM gap Α 18.1 N/A N/A 12 N/A N/A 12 N/A N/A Yes CYPE23 н Α 33.23 N/A N/A 36 N/A N/A 36 N/A Average point score per A Level entry at KS5 [School students only] Н CYPE24 Average point score per Applied General entry at KS5 [School students only] Α 27.69 N/A N/A 31 N/A N/A 31 N/A N/A CYPE25 Н Α 31.40 34 34 N/A Average point score per Tech Level entry at KS5 [School students only] N/A N/A N/A N/A N/A Percentage of pupils with an Education, Health and Care Plan (EHCP) Û SEND10 Α 3.4 3.8 4.2 3.0 RED 3.0 3.9 3.7 Yes Kent resident pupils Û CYPE2 н Α 89.3 88.3 89.2 90 AMBER 90 91.1 91.8 Percentage of parents getting first preference of primary school Н Û CYPE3 Percentage of parents getting first preference of secondary school Α 79.0 77.7 69.7 77 RED 77 79.5 81.1 Percentage of pupils who are persistently absent from primary schools - all pupils based EH46 Α 9.2 N/A 9.2 AMBER N/A 8.7 8.1 8.7 7.5 on 10% threshold Percentage of pupils who are persistently absent from secondary schools - all pupils EH47 Α 15.2 N/A 12.2 14.5 **GREEN** N/A 14.5 11.1 11.7 based on 10% threshold

Page 18

Page 4

Education and Early Help targets have been reviewed as they were out of date. Many of the targets were set when new measures were introduced, without any trend or comparative data to support this process. Targets now take into account the national position, where this is available, and the year on year improvements seen to date, and seek to drive continuous improvement.

Commentary on Integrated Children's Services Indicators:

Children's Social Care

RED: The average caseload in the Children's Social Work Teams (CSWT) is 28.3 cases, which is considerably above the target caseload of no more than 18 children/young people. Average caseloads in these teams have seen month-on-month increases since December 2021. Several factors have contributed to this increase, including an increase in the average duration of children in need cases and a reduction in the number of social workers 'present' (this takes into account vacancies but also long term sickness and maternity leave). To reduce the reliance on agency staff, reduce caseloads and ensure the right levels of staff are in the right teams and districts DMT commissioned a piece of analysis which recommended an increase of 21 FTE. On 5th April 2022 an additional £1.4m per annum in funding from base budget for this increase in staff was agreed corporately following a business case by CYPE Directors. Other actions taken include a change to the way that Agency Social Workers are recruited, with agreement being given for Children's Services to operate outside of the Managed Service locum agency which will allow a greater degree of flexibility in sourcing locum staff, and an increase in the number of Newly Qualified Social Workers - 63 have just been recruited in comparison to an average of 50 in previous years.

AMBER: The percentage of CIC Foster Care in KCC Foster Care/Rel & Friends placements (excluding UASC) is 75.4% which is below the target of 85.0% and a decrease from the start of the reporting year when it was 78.0% (April 2022). This is an ambitious target, set to drive up the use of in-house placements however Kent's performance compares well against comparators. For 2020/21 Kent had 63% of its CIC within in-house provision compared to an England average of 50% for Kent's Statistical Neighbours. Information regarding the availability of in-house foster placements is continued focus on recruiting and retaining Kent Foster Carers.

AMBER: The percentage of care leavers in education, employment or training (of those KCC is in touch with) is 60.5%. Whilst this is below the 65.0% target the performance for June 2022 continues to show improvement and is the highest performance achieved since December 2020 when it was 60.7%

AMBER: The percentage of Children's Social Work Case File Audits graded good or outstanding is 79.9%, which is just below, and very close to, the 80.0% Target. Performance has remained the same as there were no Audits during June 2022 as part of the audit cycle.

AMBER: The percentage of case holding posts filled by permanent qualified social workers is 75.9%, below the target of 85.0% (which is based on the national average for Agency Social Workers of 15%). The percentage of social work posts filled by permanent staff has seen month-on-month decreases since November 2021. Actions in place include those noted above with regard to average caseloads.

AMBER: The average caseload in the Children in Care (CIC) Teams is 16.6 cases, above target of 15. This is an improvement in performance when compared to the previous month of May 2022 when the average caseload was 17.1 cases. A comprehensive set of measures to improve the recruitment and retention of social workers is in place, aimed at reducing the average caseloads for all teams

GREEN: The percentage re-referrals to Children's Social Work Services within 12 months of a previous referral was 21.4% for June 2022, achieving the Target of below 25.0%. This performance compares to the latest published England average of 22.7%, 21.5% for Kent's Statistical Neighbours and 27.7% for the South East (all comparative rates are for 2020/21 performance).

GREEN: The Percentage of Returner Interviews completed for those with Children's Social Work Involvement is 90.1%, just above the 90.0% Target. No comparative data for other local authorities is available

GREEN: The percentage of children becoming subject to a child protection plan for the second or subsequent time is 21.4% which is within the target range of 17.5% - 22.5% and compares to average rates for England of 22.1%, Statistical Neighbours 22.5% and the South East 23.5% (2020/21).

GREEN: The percentage of Children in Care in same placement for the last two years (for those in care for two and a half years or more) is 75.2% and above the Target of 70.0%. Kent's performance remains above the latest published the average for Kent's Statistical Neighbours of 69.3%, the average for the South East of 68.0% and the England average of 70.0% (comparative data is for 2020/21).

GREEN: The average number of days between becoming a child in care and moving in with an adoptive family is 419 days, within the nationally set target of less than 426 days. The average number of days has been increasing as a result of delays to court hearings which continues to be an issue following the Covid-19 pandemic.

Intensive Early Help

AMBER: The percentage of referrals to an Early Help Unit where a previous episode ended within 12 months is 27.2%, which is above the target of 25.0%.

AMBER: The percentage of EH Assessments completed in the given month, within 6 weeks of allocation, is at 83.8% which is close to the target of 85.0%

AMBER: The percentage of cases open to Intensive Early Help that were audited and graded as good or outstanding is 79.4% which is just below the 80.0% target. Performance has remained the same as there were no Audits during June 2022 as part of the audit cycle.

GREEN: The percentage of EH cases closed with outcomes achieved that come back to EH or CSWS in 3 months is 13.4%, remaiing below the Target of 15.0%

Commentary on Education Indicators:

The majority of education indicators are annual. Commentary has only been provided for indicators where new data has been published since the last scorecard was issued

RED: The percentage of Education, Health and Care Plans (EHCPs) issued within 20 weeks each month has fallen in recent months. In June 99 out of 251 plans (39.4%) were completed with 20 weeks. The rolling 12-month average to June 2022 is slightly higher at 44.6% with 1,167 out of 2,616 being issued within timescale. There is a high volume of open cases as demand into the system remains high. Currently, 28% of all open cases are over 20 weeks. Timescales are being closely monitored and are currently being impacted by staffing pressures and the SEND service redesign. A lack of timely advice and guidance also impacts timescales for some cases, and means decisions cannot be made within 16 weeks, affecting the 20-week timescale.

RED: The percentage of pupils being placed in independent or out-of-county special schools for Kent responsible EHCPs is 10.6% and is higher than the target of 9%. This is reflective on demand within the system. Work is taking place to forecast need for different types of SEND placements, and this will inform the strategy for SEND place planning going forward, including use of Specialist Resourced Provision (SRPs). The DfE is increasing its focus on SEND place planning, and from 2023, the annual statutory School Capacity return (SCAP) will include SEND places.

RED: 16 primary aged pupils were permanently excluded from school during the last 12 months, double the target (of 8). The latest 12-month period is not directly impacted on by the Covid-19 'National 3.0' school closures, and therefore, is more reflective of the level of permanent exclusions prior to the pandemic outbreak. The rolling 12-month average in June 2019 was 13 pupils.

RED: The number of permanent exclusions from secondary schools at 34 pupils is above the target of 18. The latest 12-month period is not directly impacted on by the Covid-19 'National 3.0' school closures and is now higher than the pre pandemic rolling 12-month average in June 2019 which was 28 pupils.

Advisers from the PRU, Inclusion and Attendance Service (PIAS) have been working closely with schools to find alternatives to permanent exclusion, where possible, within the constraints of the statutory processes and DfE guidance. Permanent exclusion remains the very last resort for the most serious incidents and where all school resources, multi-agency intervention and services to promote inclusion within the setting have been exhausted.

RED: The percentage of DWP and other identified eligible 2-year-olds taking up a free early education place had been falling over the last 2 years. A working group is focusing on FF2 take-up rates and looking at new approaches in this area. Termly data shows that FF2 take-up appears to have reached pre-pandemic levels again but continues to present challenges in some districts. Following discussions with providers, Reconnect funding is facilitating some targeted family marketing work in Dartford and Gravesham, the impact of which will be available at the end of the autumn term. In the meantime, we continue to market FF2 information within available resources to drive take-up.

AMBER: The Percentage of Year 12-13 age-group (16-17 year olds) not in education, employment or training (NEET) in has been very slightly increasing since December from 2.6% to 3.2% which means the target of 2.9% has not been met. Please note this is a seasonal indicator and numbers will naturally increase as the academic year progresses. For this reason, the DfE uses the rolled average for November, January and February which is 2.8%. When combined with the Not Known cohort (2.3%) the aggregate figure is 5.1% which is an overall improvement of 2.4 percentage points from last year's performance of 7.5%. The improvement is largely due to reducing the number of not knowns through enhanced tracking. There were 758 fewer young people whose activity was not known than in the previous year.

AMBER: The Percentage of Children Missing Education cases, closed within 30 school days has fallen in June from 91.2% in May to 88.2% which means it is now below the target (90%)

AMBER: The percentage of CYP registered to EHE who receive an offer of a visit within 10 school days of them being brought to our attention at 89.1% remains consistently below the target of 95%

Page 20

Data Sources for Current Report

Code	Indicator	Source Description	Latest data Description	Latest data release date
Activity	r-Volume Measures			Tuute
CYPE10	Number of Primary Schools	MI School Census Database	Summer 2022 School Census	Aug 2022
CYPE11	Number of Secondary Schools	MI School Census Database	Summer 2022 School Census	Aug 2022
CYPE12	Number of Special Schools	MI School Census Database	Summer 2022 School Census	Aug 2022
CYPE13	Total pupils on roll in Primary Schools	MI School Census Database	Summer 2022 School Census	Aug 2022
CYPE14	Total pupils on roll in Secondary Schools	MI School Census Database	Summer 2022 School Census	Aug 2022
CYPE15	Total pupils on roll in Special Schools	MI School Census Database	Summer 2022 School Census	Aug 2022
CYPE16	Percentage of Primary School pupils eligible for Free School Meals	MI School Census Database	Summer 2022 School Census	Aug 2022
CYPE17	Percentage of Secondary School pupils eligible for Free School Meals	MI School Census Database	Summer 2022 School Census	Aug 2022
CYPE18	Percentage of Special School pupils eligible for Free School Meals	MI School Census Database	Summer 2022 School Census	Aug 2022
EY8	Percentage of EY settings with Good or Outstanding Ofsted Judgements - Overall Effectiveness (non-domestic premises)	MI Ofsted Database	Inspections as at end of June 2022	July 2022
SISE35	Percentage of Primary Schools with Good or Outstanding Ofsted Judgements - Overall Effectiveness	MI Ofsted Database	Inspections as at end of June 2022	July 2022
SISE36	Percentage of Secondary Schools with Good or Outstanding Ofsted Judgements - Overall Effectiveness	MI Ofsted Database	Inspections as at end of June 2022	July 2022
SISE37	Percentage of Special Schools with Good or Outstanding Ofsted Judgements - Overall Effectiveness	MI Ofsted Database	Inspections as at end of June 2022	July 2022
CYPE19	Number of requests for SEND statutory assessment	Synergy reporting	Snapshot data as at end of June 2022	July 2022
EH71-C	Rate of notifications received into Early Help per 10,000 of the 0-17 population (inclusive, rolling 12 months)	Early Help module	Rolling 12 months up to end of June 2022	July 2022
SCS02	Rate of referrals to Children's Social Work Services per 10,000 of the 0-17 population (inclusive, rolling 12 months)	Liberi	Rolling 12 months up to end of June 2022	July 2022
FD0 <u>1-C</u>	Number of contacts processed in the Front Door	Early Help module	Children referred during the month of June 2022	July 2022
FD1 6 C	Number of Information, Advice and Guidance contacts processed in the Front Door	Early Help module	Children referred during the month of June 2022	July 2022
FD(S C	Number of contacts processed in the Front Door which met the threshold for CSWS involvement	Early Help module	Children referred during the month of June 2022	July 2022
FDOGC FDOG-C	Number of contacts processed in the Front Door which proceeded to Early Help	Early Help module	Children referred during the month of June 2022	July 2022
EH0 5-\F	Number of cases open to Early Help Units	Early Help module	Snapshot data as at end of June 2022	July 2022
SCS01	Number of open Social Work cases	Liberi	Snapshot data as at end of June 2022	July 2022
30301	Number of Child Protection cases	Liberi	Snapshot data as at end of June 2022	July 2022
	Number of Children in Care	Liberi	Snapshot data as at end of June 2022	July 2022
	Number of Care Leavers	Liberi	Snapshot data as at end of June 2022	July 2022
EH35	Number of First Time Entrants into the Youth Justice system	MI monthly reporting (CareDirector Youth)	Rolling 12 months up to June 2021	July 2022
FS3	Number of Focused Support Requests started during the month	Core+	Snapshot data as at end of June 2022	July 2022
FS3a	Number of Focused Support Requests started during the month - by Children Centre	Core+	Snapshot data as at end of June 2022	July 2022
FS3b	Number of Focused Support Requests started during the month - by Youth Hub	Core+	Snapshot data as at end of June 2022	July 2022
FS8	Percentage of Focused Support Requests supported by Open Access after 3 months	Core+	Snapshot data as at end of June 2022	July 2022
TS3	Number of Clients supported (interventions and sessions)	Core+	Snapshot data as at end of June 2022	July 2022
Key Per	formance Indicators			
SCS03	Percentage re-referrals to Children's Social Work Services within 12 months of a previous referral (R12M)	Liberi	Rolling 12 months up to June 2022	July 2022
SCS08	Percentage of Returner Interviews completed for those with SCS Involvement	Liberi	Rolling 12 months up to June 2022	July 2022
SCS13	Percentage of children becoming subject to a child protection plan for the second or subsequent time	Liberi	Rolling 12 months up to June 2022	July 2022
SCS18	Children in Care in same placement for the last two years (for those in care for two and a half years or more)	Liberi	Snapshot as at June 2022	July 2022
SCS19	Percentage of CIC Foster Care in KCC Foster Care/Rel & Friends placements (exc UASC)	Liberi	Snapshot as at June 2022	July 2022
SCS29	Average number of days between becoming a child in care and moving in with an adoptive family	Liberi	Rolling 12 months up to June 2022	July 2022
SCS34	Percentage of care leavers in education, employment or training (of those KCC is in touch with)	Liberi	Rolling 12 months up to June 2022	July 2022
SCS37	Percentage of Case File Audits graded good or outstanding	Liberi	Rolling 12 months up to June 2022	July 2022
SCS40	Percentage of case holding posts filled by permanent qualified social workers	Area Staffing Spreadsheets	Snapshot as at June 2022	July 2022
SCS42	Average caseloads in the CIC Teams	Liberi / Area Staffing Spreadsheets	Snapshot as at June 2022	July 2022
SCS43	Average caseloads in the CSWT Teams	Liberi / Area Staffing Spreadsheets	Snapshot as at June 2022	July 2022

Data Sources for Current Report

Code	Indicator	Source Description	Latest data Description	Latest data release date
Key Pe	rformance Indicators (Continued)			
EH72-F	Percentage of referrals to an Early Help Unit where a previous episode ended within 12 months	Early Help module	Snapshot as at June 2022	July 2022
EH52-F	Percentage of EH Assessments completed in the given month, within 6 weeks of allocation	Early Help module	Snapshot as at June 2022	July 2022
	Percentage of EH Unit Case Audits rated good or outstanding	Early Help module	Snapshot as at June 2022	July 2022
EH16-F	Percentage of EH cases closed with outcomes achieved that come back to EH or CSWS in 3 mths	Early Help module	Snapshot as at June 2022	July 2022
	Average Caseload within EH Units (Families)	Early Help module	Snapshot as at June 2022	July 2022
CYPE8	Rate of proven re-offending by CYP	MOJ quarterly reporting	Data for July 2019 to June 2020 cohort	July 2022
SEND20	Percentage of Education, Health and Care Plans (EHCPs) issued within 20 weeks	Synergy - monthly reported data	Snapshot as at June 2022	July 2022
SISE71	Percentage of Year 12-13 age-group (16-17 year olds) not in education, employment or training (NEET)	Monthly submission to DfE via NCCIS for KCC	Snapshot as at June 2022	July 2022
CYPE1	Percentage of pupils being placed in independent or out-of-county special schools - Kent responsible EHCPs	Synergy - monthly reported data	Snapshot as at June 2022	July 2022
EH43	Number of pupils permanently excluded from the primary phase - all Year R to Year 6 pupils	Synergy - monthly reported data	Rolling 12 months up to June 2022	July 2022
EH44	Number of pupils permanently excluded from the secondary phase - all Year 7 to Year 14 pupils	Synergy - monthly reported data	Rolling 12 months up to June 2022	July 2022
CYPE6	Percentage of Children Missing Education cases, closed within 30 school days	Fair Access Team Synergy reporting	Rolling 12 months up to June 2022	July 2022
CYPE22	Percentage of CYP registered to EHE who receive an offer of a visit within 10 school days of them being brought to our attention	Fair Access Team Synergy reporting	Rolling 12 months up to June 2022	July 2022
EY2	Percentage of DWP and other identified eligible 2 year olds taking up a free early education place	FF2 Team in Early Years & Childcare	Snapshot as at 21st December 2020	Dec 2020
EY14	Percentage of pupils at EYFS achieving a Good Level of Development	End of year assessments based on EYFSP framework	2018-19 DfE published	Oct 2019
EY15	Percentage of pupils at EYFS achieving a Good Level of Development - FSM Eligible achievement gap	End of year assessments based on EYFSP framework	2018-19 DfE published	Nov 2019
SISE*	Percentage of pupils at KS2 achieving age-related expectations in Reading, writing & mathematics	Test/TA results for end of academic year	2018-19 DfE published (LA) MI Calcs (Distr)	Dec 2019
SISP\$6	Percentage of pupils at KS2 achieving age-related expectations in Reading, writing & mathematics - FSM gap	Test/TA results for end of academic year	2018-19 DfE published (LA) MI Calcs (Distr)	Dec 2019
SIS EN S	Average score at KS4 in Attainment 8	Test results for end of academic year	2018-19 DfE published (LA) NPD Dataset (Distr)	Feb 2020
SISINO	Average score at KS4 in Attainment 8 - FSM gap	Test results for end of academic year	2017-18 DfE published (LA), MI Calcs (Distr)	Feb 2020
CYPE23	Average point score per A Level entry at KS5 [School students only]	Test results for end of academic year	2018-19 DfE published (LA) NPD Dataset (Distr)	Jan 2020
CYPE24	Average point score per Applied General entry at KS5 [School students only]	Test results for end of academic year	2018-19 DfE published (LA) NPD Dataset (Distr)	Jan 2020
CYPE25	Average point score per Tech Level entry at KS5 [School students only]	Test results for end of academic year	2018-19 DfE published (LA) NPD Dataset (Distr)	Jan 2020
SEND10	Percentage of pupils with a Statement or Education, Health and Care Plan (EHCP) - Kent resident pupils	DfE annual snapshot based on school census	Snapshot as at January 2021	July 2021
CYPE2	Percentage of parents getting first preference of primary school	Admissions school places offered for start of academic year	Offers data for academic year 2021-22	June 2021
CYPE3	Percentage of parents getting first preference of secondary school	Admissions school places offered for start of academic year	Offers data for academic year 2021-22	June 2021
EH46	Percentage of pupils who are persistently absent from primary schools - all pupils based on 10% threshold	Autumn and Spring data for academic year 2020-21	2020-21 DfE Published & MI Calculations	Oct 2021
EH47	Percentage of pupils who are persistently absent from secondary schools - all pupils based on 10% threshold	Autumn and Spring data for academic year 2020-21	2020-21 DfE Published & MI Calculations	Oct 2021

Indicator Definitions

Code	Indicator	Definition
Activity-	Volume Measures	
CYPE10	Number of Primary Schools	The number of Kent maintained Primary schools (excluding Nurseries) and Primary academies (including Free Schools). Total is as at the latest available termly school census.
CYPE11	Number of Secondary Schools	The number of Kent maintained Secondary schools and Secondary academies (including Free Schools). Total is as at the latest available termly school census.
CYPE12	Number of Special Schools	The number of Kent maintained Special schools and Special academies. Total is as at the latest available termly school census.
CYPE13	Total pupils on roll in Primary Schools	The number of pupils on roll in Kent maintained Primary schools (excluding Nurseries) and Primary academies (including Free Schools). Total excludes guest and subsidiary pupils and is as at the latest available termly school census.
CYPE14	Total pupils on roll in Secondary Schools	The number of pupils on roll in Kent maintained Secondary schools and Secondary academies (including Free Schools). Total excludes guest and subsidiary pupils and is as at the latest available termly school census.
CYPE15	Total pupils on roll in Special Schools	The number of pupils on roll in Kent maintained Special schools and Special academies. Total excludes guest and subsidiary pupils and is as at the latest available termly school census.
CYPE16	Percentage of Primary School pupils eligible for Free School Meals	The number of pupils eligible for Free School Meals in Kent maintained Primary schools (excluding Nurseries) and Primary academies (including Free Schools) as a proportion of all pupils on roll. Totals for both numerator and denominator are for statutory aged pupils only and excludes guest and subsidiary pupils. Data is as at the latest available termly school census.
CYPEO 7	Percentage of Secondary School pupils eligible for Free School Meals	The number of pupils eligible for Free School Meals in Kent maintained Secondary schools and Secondary academies (including Free Schools) as a proportion of all pupils on roll. Totals for both numerator and denominator are for statutory aged pupils only and excludes guest and subsidiary pupils. Data is as at the latest available termly school census.
CYPE	Percentage of Special School pupils eligible for Free School Meals	The number of pupils eligible for Free School Meals in Kent maintained Special schools and Special academies as a proportion of all pupils on roll. Totals for both numerator and denominator are for statutory aged pupils only and excludes guest and subsidiary pupils. Data is as at the latest available termly school census.
EY8	Percentage of EY settings with Good or Outstanding Ofsted Judgements - Overall Effectiveness (non-domestic premises)	The percentage of Kent Early Years settings (non-domestic premises only), judged good or outstanding for overall effectiveness in their latest inspection, as a proportion of all inspected Kent Early Years settings (non domestic premises only).
SISE35	Percentage of Primary Schools with Good or Outstanding Ofsted Judgements - Overall Effectiveness	The percentage of Kent maintained Primary schools and Primary academies judged good or outstanding for Overall Effectiveness in their latest inspection, as a proportion of all inspected Kent maintained Primary schools and Primary academies.
SISE36	Percentage of Secondary Schools with Good or Outstanding Ofsted Judgements - Overall Effectiveness	The percentage of Kent maintained Secondary schools and Secondary academies judged good or outstanding for Overall Effectiveness in their latest inspection, as a proportion of all inspected Kent maintained Secondary schools and Secondary academies.
SISE37	Percentage of Special Schools with Good or Outstanding Ofsted Judgements - Overall Effectiveness	The percentage of Kent maintained Special schools and Special academies judged good or outstanding for Overall Effectiveness in their latest inspection, as a proportion of all inspected Kent maintained Special schools and Special academies.
CYPE19	Number of requests for SEND statutory assessment	The number of initial requests for assessment for Education, Health and Care Plans (EHCPs) for 0-25 year olds in Kent LA.
EH71-C	Rate of notifications received into Early Help per 10,000 of the 0-17 population (inclusive, rolling 12 months)	The total number of referrals to an Early Help Unit completed during the corresponding reporting month per 10,000 (Population figures are updated upon reciept of the latest ONS Mid Year population estimates). This is a child level indicator.
SCS02	Rate of referrals to Children's Social Work Services per 10,000 of the 0-17 population (inclusive, rolling 12 months)	This indicator shows the rate of referrals received by Children's Social Work Services. Numerator: Number of referrals (rolling 12 month period). Denominator: child population figure divided by 10,000 (Population figures are updated upon receipt of the latest ONS Mid Year Estimates).
FD01-C	Number of contacts processed in the Front Door	The total number of notifications received during the corresponding reporting month that were processed by the Front Door. District and Area splits are not available for this indicator. The data includes all contact reasons processed by the Front Door. This is a child level indicator.
FD14-C	Number of Information, Advice and Guidance contacts processed in the Front Door	The total number of notifications with a contact outcome of "Information, Advice & Guidance" received during the corresponding reporting month that were processed by the Front Door. District and Area splits are not available for this indicator. The data includes all contact reasons processed by the Front Door. This is a child level indicator.

Page 9

Indicator Definitions

Code	Indicator	Definition
Activity	-Volume Measures (Continued)	
FD02-C	Number of contacts processed in the Front Door which met the threshold for CSWS involvement	The total number of notifications with a contact outcome of "Threshold met for CSWS" received during the corresponding reporting month that were processed by the Front Door. District and Area splits are not available for this indicator. The data includes all contact reasons processed by the Front Door. This is a child level indicator.
FD03-C	Number of contacts processed in the Front Door which proceeded to Early Help	The total number of notifications with a contact outcome of "Proceed to Early Help Unit" received during the corresponding reporting month that were processed by the Front Door. District and Area splits are not available for this indicator. The data includes all contact reasons processed by the Front Door. This is a child level indicator.
EH05-F	Number of cases open to Early Help Units	The number of open cases as at the end of the corresponding reporting month. The data includes all cases sent to units at Early Help Record stage prior to the end of the month. This is a family level indicator.
SCS01	Number of open Social Work cases	The total caseload figures for Children's Social Work Services.
	Number of Child Protection cases	The number of Children who have a Child Protection Plan as at the end of the corresponding reporting month.
	Number of Children in Care	The number of Children in Care as at the end of the corresponding reporting month.
77	Number of Care Leavers	The number of Care Leavers as at the end of the corresponding reporting month.
Page EH3Ge	Number of First Time Entrants into the Youth Justice system	First time entrants are defined as young people (aged 10 – 17 years) who receive their first substantive outcome (relating to a Youth Caution with or without an intervention, or a Conditional Caution or a Court disposal for those who go directly to Court without a Youth Caution or Conditional Caution).
FS3 4	Number of Focused Support Requests started during the month	The total number of focused support referrals started in the month. The total is the number of family referrals, not number of clients.
FS3a	Number of Focused Support Requests started during the month - by Children Centre	The total number of focused support referrals started in the month by Children Centre. The total is the number of family referrals, not number of clients.
FS3b	Number of Focused Support Requests started during the month - by Youth Hub	The total number of focused support referrals started in the month by Youth Hub. The total is the number of family referrals, not number of clients.
FS8	Percentage of Focused Support Requests supported by Open Access after 3 months	Percentage of referrals still supported by Open Access within 3 months of focus support closing (Further Engagement). Reported month is the date three months after focus support closed date. Further engagement is at least one member of the family to have attended any type of session or taken part in a client/family intervention. Interventions counted as successful are as follows: 'Direct Intervention outside of a group setting', 'Direct Intervention in group setting', 'Email/Telephone/Text', 'Meeting - Client(s) present', 'FF2 Contact', 'NEET Contact', 'Contact with Client'.
TS3	Number of Clients supported (interventions and sessions)	Number of distinct clients who have attended at least one session or client/family intervention (excluding focused support) within the month.
Key Per	formance Indicators	
		The percentage of referrals to SCS in the last 12 months where the previous referral date (if any) is within 12 months of the new
SCS03	Percentage re-referrals to Children's Social Work Services within 12 months of a previous referral (R12M)	referral date.
SCS08	Percentage of Returner Interviews completed for those with SCS Involvement	The percentage of returner interviews completed in the last 12 months where the case was open to SCS at the point the child went missing and the child was aged under 18 at the point of going missing.
SCS13	Percenatge of children becoming subject to a child protection plan for the second or subsequent time	The percentage of children who become subject to a Child Protection Plan during the last 12 months who have been subject to a previous plan.

Page 10

Indicator Definitions

Code	Indicator	Definition
Key Pe	rformance Indicators (Continued)	
SCS18	Children in Care in same placement for the last two years (for those in care for two and a half years or more)	The percentage of Children in Care aged under 16 at the snapshot date who had been looked after continuously for at least 2.5 years who were living in the same placement for at least 2 years, or are placed for adoption and their adoptive placement together with their previous placement together last for at least 2 years.
SCS19	Percentage of CIC Foster Care in KCC Foster Care/Rel & Friends placements (exc UASC)	The percentage of Kent Children in Care at the snapshot date who are in Foster Care and are placed with KCC Foster Carers or with Relatives and Friends. UASC are excluded
SCS29	Average number of days between becoming a child in care and moving in with an adoptive family	The average number of days between becoming a Looked After Child and moving in with Adoptive Family (for children who have been Adopted in the last 12 months)
SCS34	Percentage of care leavers in education, employment or training (of those KCC is in touch with)	The percentage of relevant and former relevant care leavers who we were in contact with in a 4 month window around their birthday who were aged 17, 18, 19, 20 or 21 and were in education, employment or training.
SCS37	Percentage of Case File Audits graded good or outstanding	The percentage of all completed case audits in the last 12 months where the overall grading was good or outstanding
SCS40	Percentage of case holding posts filled by permanent qualified social workers	The percentage of case holding posts (FTE) at the snapshot date which are held by qualified social workers employed by Kent County Council.
SCS470	Average caseloads in the CIC Teams	The average caseload of social workers within district based CIC Teams at the snapshot date.
3 3 3 5 5 5 5 5 5 5 5 5 5 5 5 5 5 5 5 5	Average caseloads in the CSWT Teams	The average caseload of social workers within the district based Children's Social Work Teams (CSWTs) at the snapshot date.
C1 EH72-F	Percentage of re-referrals to an Early Help Unit within 12 months of a previous Unit case (R12M)	The percentage of referrals into an EH Unit (R12M) that previously had an episode open to an Early Help Unit in the preceding 12 months. The data only looks at referrals allocated to a Unit. It is calculated using a comparison between the episode end date of the previous episode and the episode start date of the subsequent referral.
EH52-F	Percentage of Assessments completed in the given month, within 6 weeks of allocation	The percentage of assessments completed in the reporting month, where the assessment was completed within 30 working days of allocation.
	Percentage of EH Unit Case Audits rated good or outstanding	The percentage of all EH Unit completed case audits in the last 12 months where the overall grading was good or outstanding
EH16-F	Percentage of EH cases closed with outcomes achieved that come back to EH or CSWS in 3 mths	The percentage of EH cases that have been closed with an outcome of "outcomes achieved" and then came back into either EH or CSWS in the next 3 months. Please note that there is a 3 month time lag on this data so the result shown for May 2020 is actually looking at all EH Closures in the 12 months up to February 2020.
	Average Caseload within EH Units (Families)	Definition to be confirmed.
CYPE8	Rate of proven re-offending by CYP	An offender enters the cohort if they are released from custody, received a non-custodial conviction at court or received a reprimand or warning (caution) in a three month period. A proven reoffence is defined as any offence committed in a one year follow-up period that leads to a court conviction, caution, reprimand or warning in the one year follow-up or within a further six month waiting period to allow the offence to be proven in court. It is important to note that this is not comparable to previous proven reoffending publications which reported on a 12 month cohort.
SEND20	Percentage of Education, Health and Care Plans (EHCPs) issued within 20 weeks	The percentage of Education and Health Care Plans that are issued within 20 weeks as a proportion of all such plans. The data is a snapshot at the end of the month. An education, health and care plan (EHCP) replaced statements and are for children and young people aged up to 25 who need more support than is available through special educational needs support.
SISE71	Percentage of Year 12-13 age-group (16-17 year olds) not in education, employment or training (NEET)	The percentage of young people who have left compulsory education, up until the end of National Curriculum Year 13, who have not achieved a positive education, employment or training destination.

Indicator Definitions

Code	Indicator	Definition	
Key Performance Indicators (Continued)			
CYPE1	Percentage of pupils being placed in independent or out-of-county special schools - Kent responsible EHCPs	The number of pupils with an EHCP that are placed in independent Special schools or out-of-county Special schools as a percentage of the total number of pupils with an EHCP	
EH43	Number of pupils permanently excluded from the primary phase - all Year R to Year 6 pupils	The total number of pupils in Year R to Year 6 that have been permanently excluded from a Kent maintained Primary school, Special school or Pupil Referral Unit (PRU) or Primary academy or Special academy during the last 12 months.	
EH44	Number of pupils permanently excluded from the secondary phase - all Year 7 to Year 14 pupils	The total number of pupils in Year 7 to Year 14 that have been permanently excluded from a Kent maintained Secondary school, Special school or Pupil Referral Unit (PRU) or Secondary academy or Special academy during the last 12 months.	
CYPE6	Percentage of Children Missing Education cases, closed within 30 school days	The number of closed cases within 30 school days of their referral to Kent County Council's CME Team, as a percentage of the total number of cases opened within the period.	
CYPE22	Percentage of CYP registered to EHE who receive an offer of a visit within 10 school days of them being brought to our attention	The number of CYP who register with the LA to Home Educate contacted to include the offer of a visit, within 10 days of receipt of the referral to Kent County Council's EHE Team, as a percentage of the total number of cases opened within the period.	
EY2	Percentage of DWP and other identified eligible 2 year olds taking up a free early education place	The number of two year old children accessing a free early education place at an early years provider as a proportion of the total number of families identified as potentially eligible for funding by the Department for Work and Pensions (DWP).	
EY14D a g	Percentage of pupils at EYFS achieving a Good Level of Development	Percentage of pupils assessed as achieving Expected or Exceeding in all Prime Learning Goals and all literacy and mathematics Early Learning Goals at the end of reception year, based on the Early Years Foundation Stage framework.	
EY15 ^{OD}	Percentage of pupils at EYFS achieving a Good Level of Development - FSM Eligible achievement gap	The difference between the achievement of non-FSM eligible pupils and FSM eligible pupils in terms of percentage assessed as achieving Expected or Exceeding in all Prime Learning Goals and all literacy and mathematics Early Learning Goals at the end of reception year, based on the Early Years Foundation Stage framework.	
SISE4	Percentage of pupils at KS2 achieving age-related expectations in Reading, writing & mathematics	The percentage of pupils at the end of Key Stage 2 working at the Expected Standard in all of Reading, Writing & maths. Includes Kent maintained schools and academies.	
SISE16	Percentage of pupils at KS2 achieving age-related expectations in Reading, writing & mathematics - FSM gap	The difference between the achievement of non-FSM eligible pupils and FSM eligible pupils in terms of percentage working at the Expected Standard in all of Reading, Writing & maths at KS2. Includes Kent maintained schools and academies.	
SISE12	Average score at KS4 in Attainment 8	The average Attainment 8 score for pupils at end of Key Stage 4. Attainment 8 is a point score based on attainment across eight subjects which must include English; mathematics; three other English Baccalaureate (EBacc) subjects (sciences, computer science, geography, history and languages); and three further subjects, which can be from the range of EBacc subjects, or can be any other approved, high-value arts, academic, or vocational qualification.	
SISE19	Average score at KS4 in Attainment 8 - FSM gap	The difference between the Attainment 8 score of non-FSM eligible pupils and FSM eligible pupils at the end of KS4 (see above definition for SISE12a). Includes Kent maintained schools and academies.	
CYPE23	Average point score per A Level entry at KS5 [School students only]	The total number of points achieved in A-Level qualifications by pupils at the end of Key Stage 5 divided by the total number of entries made in all A-Level qualifications. Outcomes are for Kent maintained schools and academies only.	
CYPE24	Average point score per Applied General entry at KS5 [School students only]	The total number of points achieved in Applied General qualifications by pupils at the end of Key Stage 5 divided by the total number of entries made in all Applied General qualifications. Outcomes are for Kent maintained schools and academies only.	
CYPE25	Average point score per Tech Level entry at KS5 [School students only]	The total number of points achieved in Tech Level qualifications by pupils at the end of Key Stage 5 divided by the total number of entries made in all Tech Level qualifications. Outcomes are for Kent maintained schools and academies only.	
SEND10	Percentage of pupils with a Statement or Education, Health and Care Plan (EHCP) - Kent resident pupils	Percentage of pupils with an Education, Health and care Plan (EHCP) as a proportion of all pupils on roll in all schools as at January school census. Includes maintained schools and academies, Pupil Referral Units, Free schools and Independent schools (DfE published data).	
CYPE2	Percentage of parents getting first preference of primary school	The percentage of parents who got their first preference of Primary school (out of their three ordered preferences) for their child.	

Page 12
Management Information, CYPE, KCC

Indicator Definitions

Code	Indicator	Definition	
Key Performance Indicators (Continued)			
CYPE3	Percentage of parents getting first preference of secondary school	The percentage of parents who got their first preference of Secondary school (out of their three ordered preferences) for their child.	
EH46	Percentage of pupils who are persistently absent from primary schools - all pupils based on 10% threshold	The percentage of pupils that have been persistently absent from a Kent maintained Primary school or a Primary academy for 10% or more of their expected sessions over the reported time period.	
EH47	Percentage of pupils who are persistently absent from secondary schools - all pupils based on 10% threshold	The percentage of pupils that have been persistently absent from a Kent maintained Secondary school or a Secondary academy for 10% or more of their expected sessions over the reported time period.	

Page 27

This page is intentionally left blank

Children, Young People and Education Directorate Scorecard

June 2022

Produced by: Management Information & Intelligence, KCC

Publication Date: 18th August 2022



This page is intentionally blank

Children, Young People and Education Directorate Scorecard

Guidance Notes

Notes: Please note that there is no 2019-20 or 2020-21 Education attainment data due to the impact of Coronavirus (COVID-19).

Figures for indicator CYPE8 (Rate of proven re-offending by CYP) shown in red have not been published by the Minstry of Justice (MoJ) but are included for information in this scorecard.

Please note that not all Children's Social Work indicators can be shown broken down by District for the associated CSWS team, as caseloads relating to these indicators are held by Area and Kent LA
level teams. Cases included in a dataset are based on the Service working with the child and not the child's geographical residence. For new Teams/Services that are created within CSWS or EH,
there will be no historical data shown initially, as it is only available from the point at which the new Team/Service begins.

POLARITY

Н	The aim of this indicator is to achieve the highest number/percentage possible
L	The aim of this indicator is to achieve the lowest number/percentage possible
Т	The aim of this indicator is to stay close to the target that has been set

RAG RATINGS

AMBER Floor Standard* achieved but Target has not been met

GREEN Target has been achieved

* Floor Standards are set in Directorate Business Plans and if not achieved must result in management action

DIRECTION OF TRAVEL (DOT)

Performance has improved

Performance has worsened

Performance has remained the same

INCOMPLETE DATA

N/A Data not available
Data to be supplied

Data in italics indicates previous reporting year

MANAGEMENT INFORMATION CONTACT DETAILS

 Wendy Murray
 03000 419417

 Maureen Robinson
 03000 417164

 Matt Ashman
 03000 417012

 Chris Nunn
 03000 417145

MIEducation&WiderEH@kent.gov.uk
MIIntensiveEH&SocialCare@kent.gov.uk

DATA PERIOD

R12M Monthly Rolling 12 months

MS Monthly Snapshot

YTD Year To Date

Q Quarterly

A Annual

CHILDREN, YOUNG PEOPLE AND EDUCATION SCORECARDS

CYPE Children, Young People and Education Directorate Scorecard

EY Early Years Scorecard

NEET NEET Monthly Scorecard

SEND Special Educational Needs & Disabilities Scorecard

ICS Intensive EH and CSWS Monthly Performance Report

KEY TO ABBREVIATIONS

CIC Children in Care

CSWT Children's Social Work Teams
CYP Children and Young People

DWP Department for Work and Pensions

EY Early Years

EYFE Early Years Free Entitlement
EYFS Early Years Foundation Stage

FF2 Free For Two
FSM Free School Meals

NEET Not in Education, Employment or Training

SCS Specialist Children's Services
SEN Special Educational Needs

131,441 pupils in 459 primary schools

24.4 % with free school meals (23.1%)

2,776 (Families)

142

65

77

59.4%

6,452

12,493

1,342

1,848

2,075

Open cases

Including:
• Child Protection

Intensive Early Help

• Children in Care

• Care Leavers

Open Social Work Cases

Number of First Time Entrants into

233

Number of Focused Support Requests

% of Focused Support Requests supported

Number of clients supported (interventions

December 2021 to June 2022

Open Access Indicators

started during the month

by Open Access after 3 months

• by Children Centre

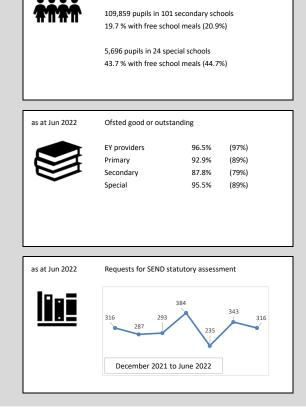
• by Youth Hub

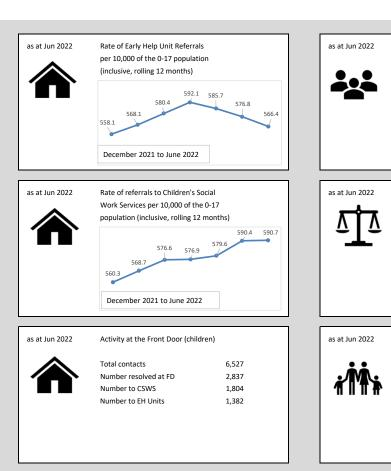
and sessions)

the Youth Justice system

Directorate Scorecard - Kent Activity/Volume

as at May 2022







- Free School Meal averages are as at January 2022 school census and based on state funded schools only
- Ofsted National averages are as at 30th June 2022, except EY Providers average which is as at August 2021

Integra	ated Children's Services Monthly Indicators	Polarity	Data Period QPR			Monthly	/ Trends			Latest Month	DOT	Target 2022-23	RAG 2022-23	Kent Outturn 2021-22	Target 2021-22	RAG 2021-22	Benchmark Group 2020- 21	England 2020-21	Linked to SDP?
				Dec-21	Jan-22	Feb-22	Mar-22	Apr-22	May-22	Jun-22							SN or SE		
SCS03	Percentage re-referrals to Children's Social Work Services within 12 months of a previous referral (R12M)	L	R12M	22.9	22.4	22.2	22.0	21.8	21.3	21.4	Û	25.0	GREEN	22.0	25.0	GREEN	21.5	22.7	
SCS08	Percentage of Returner Interviews completed for those with SCS Involvement	н	R12M	93.0	93.1	93.0	92.6	92.6	91.8	90.1	Û	90.0	GREEN	92.6	90.0	GREEN	N/A	N/A	
SCS13	Percentage of children becoming subject to a child protection plan for the second or subsequent time	Т	R12M ✓	19.7	20.2	20.0	19.8	20.5	20.1	21.4	Û	20.0	GREEN	19.8	20.0	GREEN	22.5	22.1	
SCS18	Children in Care in same placement for the last two years (for those in care for two and a half years or more)	Н	MS 🗸	74.6	74.6	76.0	76.1	75.8	76.2	75.2	₽	70.0	GREEN	76.1	70.0	GREEN	64	N/A	
SCS19	Percentage of CIC Foster Care in KCC Foster Care/Rel & Friends placements (exc UASC)	н	MS 🗸	79.2	79.3	78.1	78.3	78.0	76.7	75.4	Û	85.0	AMBER	78.3	85.0	AMBER	N/A	N/A	1
SCS29	Average number of days between becoming a child in care and moving in with an adoptive family	L	R12M ✓	372.1	368.9	374.3	391.1	401.9	393.2	418.7	Û	426.0	GREEN	391.1	426.0	GREEN	372	418	
SCS34	Percentage of care leavers in education, employment or training (of those KCC is in touch with)	Н	R12M ✓	56.0	55.6	57.3	57.9	59.6	60.4	60.5	仓	65.0	AMBER	57.9	65.0	AMBER	N/A	N/A	
SCS37	Percentage of Case File Audits graded good or outstanding	Н	R12M ✓	81.8	80.2	80.2	79.9	79.9	79.9	79.9		80.0	AMBER	79.9	80.0	AMBER	N/A	N/A	
SCS40	Percentage of case holding posts filled by permanent qualified social workers	Н	MS 🗸	90.5	89.0	85.3	83.3	77.2	77.0	75.9	Û	85.0	AMBER	83.3	85.0	AMBER	N/A	N/A	
SCS42	Average caseloads in the CIC Teams	L	MS	14.8	15.0	15.1	16.0	16.2	17.1	16.6	仓	15.0	AMBER	16.0	15.0	AMBER	N/A	N/A	
SCS43	Average caseloads in the CSWT Teams	L	MS	22.9	23.3	24.0	25.9	27.3	27.2	28.3	\updownarrow	18.0	RED	25.9	18.0	RED	N/A	N/A	
EH72-F	Percentage of referrals to an Early Help Unit where a previous episode ended within 12 months	L	R12M	27.4	27.0	26.9	26.6	26.7	27.0	27.2	Û	25.0	AMBER	26.6	25.0	AMBER	28	N/A	Yes
EH52-F	Percentage of EH Assessments completed in the given month, within 6 weeks of allocation	Н	MS	84.8	84.8	85.2	85.3	84.9	84.3	83.8	Û	85.0	AMBER	85.3	80.0	GREEN	N/A	N/A	Yes
	Percentage of EH Unit Case Audits rated good or outstanding	н	R12M	75.3	78.2	78.2	78.1	78.1	79.4	79.4	\$	80.0	AMBER	78.1	80.0	AMBER	N/A	N/A	
EH16-F	Percentage of EH cases closed with outcomes achieved that come back to EH or CSWS in 3 mths	L	R12M	13.1	13.1	13.2	13.4	13.4	13.6	13.4	û	15.0	GREEN	13.4	15.0	GREEN	N/A	N/A	
	Average Caseload within EH Units (Families)	L	MS	14.5	15.0	15.4	15.6	14.9	14.7	14.8	Û	15.0	GREEN	15.6	15.0	AMBER	N/A	N/A	

Integra	ted Children's Services Quarterly Indicators	Polarity	Data Period	QPR	Qu	arterly Tre	nds	Latest Quarter	DOT	Target 2022-23	RAG	Kent Outturn 2021-22	Target 2021-22	RAG 2021-22	Group as at	England & Wales as at May 2021	Linked
					Q2 21-22	Q3 21-22	Q4 21-22	Q1 22-23							SN or SE		
CYPE8	Rate of proven re-offending by CYP	L	Q		37.5	40.9	39.4	40.3	仓			39.4	35.0	AMBER	38.3	37.8	

Note: This target is out of date and the indicator requires updating and therefore this will be refreshed once this work has been done by the County Youth Justice Board.

Education	on Monthly Indicators	Polarity	Data Period	QPR			Monthly	/ Trends			Latest Month	DOT	Target 2021-22	RAG	Kent Outturn 2020-21	Target 2020-21	RAG 2020-21	Benchmark Group 2020- 21	England 2020-21	Linked to SDP?
					Dec-21	Jan-22	Feb-22	Mar-22	Apr-22	May-22	Jun-22							SN or SE		
SEND20	Percentage of Education, Health and Care Plans (EHCPs) issued within 20 weeks	Н	MS		32.2	46.2	51.7	59.2	51.8	30.3	39.4	仓	60	RED	31.6	60	RED	66.8	58	Yes
SISE71	Percentage of Year 12-13 age-group (16-17 year olds) not in education, employment or training (NEET) [seasonally impacted indicator]	L	MS		2.6	2.8	2.9	3.1	3.1	3.1	3.2	Û	2.9	AMBER	3.0	2.9	AMBER	2.5	2.8	Yes
CYPE1	Percentage of pupils being placed in independent or out-of-county special schools - Kent responsible EHCPs	L	MS		10.7	10.8	10.8	10.8	10.7	10.6	10.6	\$	9	RED	10.5	9	AMBER	N/A	N/A	Yes
EH43	Number of pupils permanently excluded from the primary phase - all Year R to Year 6 pupils	L	R12M		10	12	13	14	14	16	16	\$	8	RED	3	8	GREEN	N/A	N/A	Yes
EH44	Number of pupils permanently excluded from the secondary phase - all Year 7 to Year 14 pupils	L	R12M		15	16	22	24	28	34	34	\$	18	RED	9	27	GREEN	N/A	N/A	Yes
CYPE6	Percentage of Children Missing Education cases, closed within 30 school days	Н	R12M		90.9	90.1	89.3	89.9	90.1	91.2	88.2	Û	90	AMBER	88.88	90	AMBER	N/A	N/A	
CYPE22	Percentage of CYP registered to EHE who receive an offer of a visit within 10 school days of them being brought to our attention	Н	R12M		92.6	91.5	89.0	88.8	88.6	89.1	89.1	⇔	95	AMBER	92.7	95	AMBER	N/A	N/A	

	Please note that there is no 2019-20 or 2020-21 Ed	luca	tion a	ttain	ment da	ta due to	the impa	ct of Coro	navirus (COVID-19	9)			
Education	on Annual Indicators	Polarity	Data Period	QPR	Annual	Trends	Latest Year	Target 2020-21	RAG	DOT	Target 2021-22	Benchmark Group 2020-21	England 2020-21	Linked to SDP?
					2018-19	2019-20	2020-21					SN or SE		
EY2	Percentage of DWP and other identified eligible 2 year olds taking up a free early education place [seasonally impacted indicator]	Н	Α		74.4	69.8	64.0	70	RED	Û	70	N/A	N/A	
EY14	Percentage of pupils at EYFS achieving a Good Level of Development	Н	Α		74.0	N/A	N/A	76	N/A	N/A	76	N/A	N/A	Yes
EY15	Percentage of pupils at EYFS achieving a Good Level of Development - FSM gap	L	Α		21	N/A	N/A	19	N/A	N/A	19	N/A	N/A	Yes
SISE4	Percentage of pupils at KS2 achieving age-related expectations in Reading, writing & mathematics	Н	Α		68	N/A	N/A	70	N/A	N/A	70	N/A	N/A	
SISE16	Percentage of pupils at KS2 achieving age-related expectations in Reading, writing & mathematics - FSM gap	L	Α		23	N/A	N/A	20	N/A	N/A	20	N/A	N/A	Yes
SISE12	Average score at KS4 in Attainment 8	Н	Α		47.4	N/A	N/A	49.0	N/A	N/A	49.0	N/A	N/A	Yes
SISE19	Average score at KS4 in Attainment 8 - FSM gap	L	Α		18.1	N/A	N/A	12	N/A	N/A	12	N/A	N/A	Yes
CYPE23	Average point score per A Level entry at KS5 [School students only]	Н	Α		33.23	N/A	N/A	36	N/A	N/A	36	N/A	N/A	
CYPE24	Average point score per Applied General entry at KS5 [School students only]	Н	Α		27.69	N/A	N/A	31	N/A	N/A	31	N/A	N/A	
CYPE25	Average point score per Tech Level entry at KS5 [School students only]	Н	Α		31.40	N/A	N/A	34	N/A	N/A	34	N/A	N/A	
SEND10	Percentage of pupils with an Education, Health and Care Plan (EHCP) - Kent resident pupils	L	Α		3.4	3.8	4.2	3.0	RED	Û	3.0	3.9	3.7	Yes
CYPE2	Percentage of parents getting first preference of primary school	Н	Α		89.3	88.3	89.2	90	AMBER	Û	90	91.1	91.8	
CYPE3	Percentage of parents getting first preference of secondary school	Н	Α		79.0	77.7	69.7	77	RED	Û	77	79.5	81.1	
EH46	Percentage of pupils who are persistently absent from primary schools - all pupils based on 10% threshold	L	Α		9.2	N/A	9.2	8.7	AMBER	N/A	8.7	7.5	8.1	
EH47	Percentage of pupils who are persistently absent from secondary schools - all pupils based on 10% threshold	L	Α		15.2	N/A	12.2	14.5	GREEN	N/A	14.5	11.1	11.7	

Page 34

Education and Early Help targets have been reviewed as they were out of date. Many of the targets were set when new measures were introduced, without any trend or comparative data to support this process. Targets now take into account the national position, where this is available, and the year on year improvements seen to date, and seek to drive continuous improvement.

Commentary on Integrated Children's Services Indicators:

Children's Social Care

RED: The average caseload in the Children's Social Work Teams (CSWT) is 28.3 cases, which is considerably above the target caseload of no more than 18 children/young people. Average caseloads in these teams have seen month-on-month increases since December 2021. Several factors have contributed to this increase, including an increase in the average duration of children in need cases and a reduction in the number of social workers' present' (this takes into account vacancies but also long term sickness and maternity leave). To reduce the reliance on agency staff, reduce caseloads and ensure the right levels of staff are in the right teams and districts DMT commissioned a piece of analysis which recommended an increase of 21 FTE. On 5th April 2022 an additional £1.4m per annum in funding from base budget for this increase in staff was agreed corporately following a business case by CYPE Directors. Other actions taken include a change to the way that Agency Social Workers are recruited, with agreement being given for Children's Services to operate outside of the Managed Service locum agency which will allow a greater degree of flexibility in sourcing locum staff, and an increase in the number of Newly Qualified Social Workers - 63 have just been recruited in comparison to an average of 50 in previous years.

AMBER: The percentage of CIC Foster Care in KCC Foster Care/Rel & Friends placements (excluding UASC) is 75.4% which is below the target of 85.0% and a decrease from the start of the reporting year when it was 78.0% (April 2022). This is an ambitious target, set to drive up the use of in-house placements however Kent's performance compares well against comparators. For 2020/21 Kent had 63% of its CIC within in-house provision compared to an England average of 50% for Kent's Statistical Neighbours. Information regarding the availability of in-house foster placements is continued focus on recruiting and retaining Kent Foster Carers.

AMBER: The percentage of care leavers in education, employment or training (of those KCC is in touch with) is 60.5%. Whilst this is below the 65.0% target the performance for June 2022 continues to show improvement and is the highest performance achieved since December 2020 when it was 60.7%

AMBER: The percentage of Children's Social Work Case File Audits graded good or outstanding is 79.9%, which is just below, and very close to, the 80.0% Target. Performance has remained the same as there were no Audits during June 2022 as part of the audit cycle.

AMBER: The percentage of case holding posts filled by permanent qualified social workers is 75.9%, below the target of 85.0% (which is based on the national average for Agency Social Workers of 15%). The percentage of social work posts filled by permanent staff has seen month-on-month decreases since November 2021. Actions in place include those noted above with regard to average caseloads.

AMBER: The average caseload in the Children in Care (CIC) Teams is 16.6 cases, above target of 15. This is an improvement in performance when compared to the previous month of May 2022 when the average caseload was 17.1 cases. A comprehensive set of measures to improve the recruitment and retention of social workers is in place, aimed at reducing the average caseloads for all teams

GREEN: The percentage re-referrals to Children's Social Work Services within 12 months of a previous referral was 21.4% for June 2022, achieving the Target of below 25.0%. This performance compares to the latest published England average of 22.7%, 21.5% for Kent's Statistical Neighbours and 27.7% for the South East (all comparative rates are for 2020/21 performance).

GREEN: The Percentage of Returner Interviews completed for those with Children's Social Work Involvement is 90.1%, just above the 90.0% Target. No comparative data for other local authorities is available

GREEN: The percentage of children becoming subject to a child protection plan for the second or subsequent time is 21.4% which is within the target range of 17.5% - 22.5% and compares to average rates for England of 22.1%, Statistical Neighbours 22.5% and the South East 23.5% (2020/21).

GREEN: The percentage of Children in Care in same placement for the last two years (for those in care for two and a half years or more) is 75.2% and above the Target of 70.0%. Kent's performance remains above the latest published the average for Kent's Statistical Neighbours of 69.3%, the average for the South East of 68.0% and the England average of 70.0% (comparative data is for 2020/21).

GREEN: The average number of days between becoming a child in care and moving in with an adoptive family is 419 days, within the nationally set target of less than 426 days. The average number of days has been increasing as a result of delays to court hearings which continues to be an issue following the Covid-19 pandemic.

Intensive Early Help

AMBER: The percentage of referrals to an Early Help Unit where a previous episode ended within 12 months is 27.2%, which is above the target of 25.0%.

AMBER: The percentage of EH Assessments completed in the given month, within 6 weeks of allocation, is at 83.8% which is close to the target of 85.0%

AMBER: The percentage of cases open to Intensive Early Help that were audited and graded as good or outstanding is 79.4% which is just below the 80.0% target. Performance has remained the same as there were no Audits during June 2022 as part of the audit cycle.

GREEN: The percentage of EH cases closed with outcomes achieved that come back to EH or CSWS in 3 months is 13.4%, remaiing below the Target of 15.0%

Commentary on Education Indicators:

The majority of education indicators are annual. Commentary has only been provided for indicators where new data has been published since the last scorecard was issued

RED: The percentage of Education, Health and Care Plans (EHCPs) issued within 20 weeks each month has fallen in recent months. In June 99 out of 251 plans (39.4%) were completed with 20 weeks. The rolling 12-month average to June 2022 is slightly higher at 44.6% with 1,167 out of 2,616 being issued within timescale. There is a high volume of open cases as demand into the system remains high. Currently, 28% of all open cases are over 20 weeks. Timescales are being closely monitored and are currently being impacted by staffing pressures and the SEND service redesign. A lack of timely advice and guidance also impacts timescales for some cases, and means decisions cannot be made within 16 weeks, affecting the 20-week timescale.

RED: The percentage of pupils being placed in independent or out-of-county special schools for Kent responsible EHCPs is 10.6% and is higher than the target of 9%. This is reflective on demand within the system. Work is taking place to forecast need for different types of SEND placements, and this will inform the strategy for SEND place planning going forward, including use of Specialist Resourced Provision (SRPs). The DfE is increasing its focus on SEND place planning, and from 2023, the annual statutory School Capacity return (SCAP) will include SEND places.

RED: 16 primary aged pupils were permanently excluded from school during the last 12 months, double the target (of 8). The latest 12-month period is not directly impacted on by the Covid-19 'National 3.0' school closures, and therefore, is more reflective of the level of permanent exclusions prior to the pandemic outbreak. The rolling 12-month average in June 2019 was 13 pupils.

RED: The number of permanent exclusions from secondary schools at 34 pupils is above the target of 18. The latest 12-month period is not directly impacted on by the Covid-19 'National 3.0' school closures and is now higher than the pre pandemic rolling 12-month average in June 2019 which was 28 pupils.

Advisers from the PRU, Inclusion and Attendance Service (PIAS) have been working closely with schools to find alternatives to permanent exclusion, where possible, within the constraints of the statutory processes and DfE guidance. Permanent exclusion remains the very last resort for the most serious incidents and where all school resources, multi-agency intervention and services to promote inclusion within the setting have been exhausted.

RED: The percentage of DWP and other identified eligible 2-year-olds taking up a free early education place had been falling over the last 2 years. A working group is focusing on FF2 take-up rates and looking at new approaches in this area. Termly data shows that FF2 take-up appears to have reached pre-pandemic levels again but continues to present challenges in some districts. Following discussions with providers, Reconnect funding is facilitating some targeted family marketing work in Dartford and Gravesham, the impact of which will be available at the end of the autumn term. In the meantime, we continue to market FF2 information within available resources to drive take-up.

AMBER: The Percentage of Year 12-13 age-group (16-17 year olds) not in education, employment or training (NEET) in has been very slightly increasing since December from 2.6% to 3.2% which means the target of 2.9% has not been met. Please note this is a seasonal indicator and numbers will naturally increase as the academic year progresses. For this reason, the DfE uses the rolled average for November, January and February which is 2.8%. When combined with the Not Known cohort (2.3%) the aggregate figure is 5.1% which is an overall improvement of 2.4 percentage points from last year's performance of 7.5%. The improvement is largely due to reducing the number of not knowns through enhanced tracking. There were 758 fewer young people whose activity was not known than in the previous year.

AMBER: The Percentage of Children Missing Education cases, closed within 30 school days has fallen in June from 91.2% in May to 88.2% which means it is now below the target (90%)

AMBER: The percentage of CYP registered to EHE who receive an offer of a visit within 10 school days of them being brought to our attention at 89.1% remains consistently below the target of 95%

Directorate Scorecard - Ashford District

Page 37

Integra	ted Children's Services Monthly Indicators	Polarity	Data Period	QPR			Monthl	y Trends			Latest Month	DOT	Target 2022-23	RAG 2022-23	District Outturn 2021-22	Target 2021-22	RAG 2021-22	Benchmark Group 2020- 21	England 2020-21	
Ashford	CSWT				Dec-21	Jan-22	Feb-22	Mar-22	Apr-22	May-22	Jun-22							SN or SE		
SCS03	Percentage re-referrals to Children's Social Work Services within 12 months of a previous referral (R12M)	L	R12M	I	22.7	22.7	23.7	23.9	24.6	24.6	23.9	仓	25.0	GREEN	23.9	25.0	GREEN	21.5	22.7	
SCS08	Percentage of Returner Interviews completed for those with SCS Involvement	н	R12M	ı	100.0	100.0	100.0	100.0	100.0	100.0	100.0	\Leftrightarrow	90.0	GREEN	100.0	90.0	GREEN	N/A	N/A	
SCS13	Percentage of children becoming subject to a child protection plan for the second or subsequent time	Т	R12M	·	18.2	21.5	22.3	20.6	21.3	22.2	21.6	仓	20.0	GREEN	20.6	20.0	GREEN	22.5	22.1	
SCS18	Children in Care in same placement for the last two years (for those in care for two and a half years or more)	Н	MS	~														64	N/A	
SCS19	Percentage of CIC Foster Care in KCC Foster Care/Rel & Friends placements (exc UASC)	н	MS	✓														N/A	N/A	I
SCS29	Average number of days between becoming a child in care and moving in with an adoptive family	L	R12M	·														372	418	
SCS34	Percentage of care leavers in education, employment or training (of those KCC is in touch with)	Н	R12M	·														N/A	N/A	
SCS37	Percentage of Case File Audits graded good or outstanding	н	R12M	ı 🗸	56.3	52.6	52.6	60.9	60.9	57.9	57.9	\Leftrightarrow	80.0	RED	60.9	80.0	RED	N/A	N/A	
SCS40	Percentage of case holding posts filled by permanent qualified social workers	Н	MS	~	88.4	93.4	85.1	85.1	85.1	85.8	85.8	\$	85.0	GREEN	85.1	85.0	GREEN	N/A	N/A	
SCS42	Average caseloads in the CIC Teams	L	MS															N/A	N/A	
SCS43	Average caseloads in the CSWT Teams	L	MS		27.1	23.2	26.5	27.5	27.2	29.9	31.5		18.0	RED	27.5	18.0	RED	N/A	N/A	
Ashford	EHU				Dec-21	Jan-22	Feb-22	Mar-22	Apr-22	May-22	Jun-22									
EH72-F	Percentage of referrals to an Early Help Unit where a previous episode ended within 12 months	L	R12M	ı	25.7	25.6	25.5	24.6	24.4	23.3	23.8	Û	25.0	GREEN	24.6	25.0	GREEN	28	N/A	Yes
EH52-F	Percentage of EH Assessments completed in the given month, within 6 weeks of allocation	Н	MS		94.9	94.7	95.6	94.8	94.8	94.8	94.7		85.0	GREEN	94.8	80.0	GREEN	N/A	N/A	Yes
	Percentage of EH Unit Case Audits rated good or outstanding	Н	R12M	1	66.7	70.0	70.0	66.7	66.7	60.0	60.0		80.0	RED	66.7	80.0	AMBER	N/A	N/A	
EH16-F	Percentage of EH cases closed with outcomes achieved that come back to EH or CSWS in 3 mths $$	L	R12M	ı	13.3	13.7	13.0	13.1	12.3	12.9	11.9	仓	15.0	GREEN	13.1	15.0	GREEN	N/A	N/A	
	Average Caseload within EH Units (Families)	L	MS		15.6	15.8	16.5	15.7	14.4	14.6	14.2	û	15.0	GREEN	15.7	15.0	AMBER	N/A	N/A	

Integrated Children's Services Quarterly Indicators - Ashford	Polarity	Data Period	QPR	Qu	arterly Tre	nds	Latest Quarter	DOT	Target 2022-23	RAG	District Outturn 2021-22	Target 2021-22	RAG 2021-22	Benchmark Group as at May 2021	England & Wales as at May 2021	
				Q2 21-22	Q3 21-22	Q4 21-22	Q1 22-23							SN or SE		
CYPE8 Rate of proven re-offending by CYP	L	Q		46.4	48.3	47.8	50.0	Û			47.8	35.0	RED	38.3	37.8	

Note: This target is out of date and the indicator requires updating and therefore this will be refreshed once this work has been done by the County Youth Justice Board.

Directorate Scorecard - Ashford District

Educati	on Monthly Indicators - Ashford	Polarity	Data Period	QPR			Monthly	/ Trends			Latest Month	DOT	Target 2021-22	RAG	District Outturn 2020-21	Target 2020-21	RAG 2020-21	Benchmark Group 2019- 20	England 2019-20	Linked to SDP?
					Dec-21	Jan-22	Feb-22	Mar-22	Apr-22	May-22	Jun-22							SN or SE		
SEND20	Percentage of Education, Health and Care Plans (EHCPs) issued within 20 weeks	Н	MS		50.0	51.7	65.0	54.2	64.3	46.2	56.0	企	60	AMBER	92.3	60	GREEN	58.5	60.4	Yes
SISE71	Percentage of Year 12-13 age-group (16-17 year olds) not in education, employment or training (NEET) [seasonally impacted indicator]	L	MS		2.5	2.8	2.7	3.1	2.9	2.8	2.9	Û	3.2	GREEN	3.0	3.2	GREEN	2.4	2.7	Yes
CYPE1	Percentage of pupils being placed in independent or out-of-county special schools - Kent responsible EHCPs	L	MS		10.5	10.6	10.5	10.4	10.2	9.8	10.0	Û	9	AMBER	N/A	N/A	N/A	N/A	N/A	Yes
EH43	Number of pupils permanently excluded from the primary phase - all Year R to Year 6 pupils	L F	R12M		0	0	0	1	1	1	2	Û	N/A	N/A	0	N/A	N/A	N/A	N/A	Yes
EH44	Number of pupils permanently excluded from the secondary phase - all Year 7 to Year 14 pupils	L F	R12M		1	1	1	1	3	2	2	\Leftrightarrow	N/A	N/A	1	N/A	N/A	N/A	N/A	Yes
CYPE6	Percentage of Children Missing Education cases, closed within 30 school days	H F	R12M		86.6	85.4	85.1	88.3	90.6	89.1	85.5	Û	90	RED	79.6	90	RED	N/A	N/A	
CYPE22	Percentage of CYP registered to EHE who receive an offer of a visit within 10 school days of them being brought to our attention	H F	R12M		92.3	93.2	91.6	86.9	87.1	87.2	86.1	Û	95	AMBER	92.4	95	AMBER	N/A	N/A	

Education	on Annual Indicators - Ashford	Polarity	Data Period	QPR	Annual	l Trends	Latest Year	Target 2020-21	RAG	DOT	Target 2021-22	Benchmark Group 2020-21	England 2020-21	Linked to SDP?
					2018-19	2019-20	2020-21					SN or SE		
EY2	Percentage of DWP and other identified eligible 2 year olds taking up a free early education place [seasonally impacted indicator]	Н	MS		78.6	67.0	71.5	70	GREEN	①	70	N/A	N/A	
EY14	Percentage of pupils at EYFS achieving a Good Level of Development	Н	Α		73.3	N/A	N/A	76	N/A	N/A	76	N/A	N/A	Yes
EY15	Percentage of pupils at EYFS achieving a Good Level of Development - FSM gap	L	Α		21.1	N/A	N/A	19	N/A	N/A	19	N/A	N/A	Yes
SISE4	Percentage of pupils at KS2 achieving age-related expectations in Reading, writing & mathematics	Н	Α		64.9	N/A	N/A	70	N/A	N/A	70	N/A	N/A	
SISE16	Percentage of pupils at KS2 achieving age-related expectations in Reading, writing & mathematics - FSM gap	L	Α		24.7	N/A	N/A	20	N/A	N/A	20	N/A	N/A	Yes
SISE12	Average score at KS4 in Attainment 8	н	Α		45.1	N/A	N/A	49.0	N/A	N/A	49.0	N/A	N/A	Yes
SISE19	Average score at KS4 in Attainment 8 - FSM gap	L	Α		18.2	N/A	N/A	12	N/A	N/A	12	N/A	N/A	Yes
CYPE23	Average point score per A Level entry at KS5 [School students only]	Н	Α		33.75	N/A	N/A	36	N/A	N/A	36	N/A	N/A	
CYPE24	Average point score per Applied General entry at KS5 [School students only]	Н	Α		27.13	N/A	N/A	31	N/A	N/A	31	N/A	N/A	
CYPE25	Average point score per Tech Level entry at KS5 [School students only]	Н	Α		23.00	N/A	N/A	34	N/A	N/A	34	N/A	N/A	
SEND10	Percentage of pupils with an Education, Health and Care Plan (EHCP) - Kent resident pupils	L	Α		3.1	3.6	4.1	3.0	RED	Ţ	3.0	3.9	3.7	Yes
CYPE2	Percentage of parents getting first preference of primary school	Н	Α		N/A	N/A	N/A	90	N/A	N/A	90	91.1	91.8	
CYPE3	Percentage of parents getting first preference of secondary school	Н	Α		N/A	N/A	N/A	77	N/A	N/A	77	79.5	81.1	
EH46	Percentage of pupils who are persistently absent from primary schools - all pupils based on 10% threshold	L	Α		8.6	N/A	8.3	8.7	GREEN	N/A	8.7	7.5	8.1	
EH47	Percentage of pupils who are persistently absent from secondary schools - all pupils based on 10% threshold	L	Α		16.0	N/A	11.6	14.5	GREEN	N/A	14.5	11.1	11.7	

Page 38

Directorate Scorecard - Canterbury District

Page 39

Integra	ted Children's Services Monthly Indicators	Polarity	Data Period	QPR			Monthly	y Trends			Latest Month	DOT	Target 2022-23	RAG 2022-23	District Outturn 2021-22	Target 2021-22	RAG 2021-22	Benchmark Group 2020- 21	England 2020-21	
Canterb	ıry CSWT				Dec-21	Jan-22	Feb-22	Mar-22	Apr-22	May-22	Jun-22							SN or SE		
SCS03	Percentage re-referrals to Children's Social Work Services within 12 months of a previous referral (R12M)	L	R12M		30.6	29.7	28.3	27.9	27.8	26.8	26.3	仓	25.0	AMBER	27.9	25.0	AMBER	21.5	22.7	
SCS08	Percentage of Returner Interviews completed for those with SCS Involvement	Н	R12M		90.6	90.0	93.5	94.1	97.3	97.1	97.1	\Leftrightarrow	90.0	GREEN	94.1	90.0	GREEN	N/A	N/A	
SCS13	Percentage of children becoming subject to a child protection plan for the second or subsequent time	Т	R12M	~	27.9	29.6	23.7	25.5	23.3	22.8	26.5	Û	20.0	AMBER	25.5	20.0	AMBER	22.5	22.1	
SCS18	Children in Care in same placement for the last two years (for those in care for two and a half years or more)	Н	MS	~														64	N/A	
SCS19	Percentage of CIC Foster Care in KCC Foster Care/Rel & Friends placements (exc UASC)	Н	MS	✓														N/A	N/A	
SCS29	Average number of days between becoming a child in care and moving in with an adoptive family	L	R12M	~														372	418	
SCS34	Percentage of care leavers in education, employment or training (of those KCC is in touch with)	Н	R12M	~														N/A	N/A	
SCS37	Percentage of Case File Audits graded good or outstanding	Н	R12M	~	88.2	88.9	88.9	90.9	90.9	88.9	88.9	\Leftrightarrow	80.0	GREEN	90.9	80.0	GREEN	N/A	N/A	
SCS40	Percentage of case holding posts filled by permanent qualified social workers	Н	MS	~	80.4	80.4	84.8	82.6	73.9	73.9	69.6	Û	85.0	RED	82.6	85.0	AMBER	N/A	N/A	
SCS42	Average caseloads in the CIC Teams	Г	MS															N/A	N/A	
SCS43	Average caseloads in the CSWT Teams	L	MS		28.5	25.1	21.8	25.3	30.2	31.8	34.1	Û	18.0	RED	25.3	18.0	RED	N/A	N/A	
Canterb	ıry EHU				Dec-21	Jan-22	Feb-22	Mar-22	Apr-22	May-22	Jun-22									
EH72-F	Percentage of referrals to an Early Help Unit where a previous episode ended within 12 months	L	R12M		26.4	26.6	26.3	24.8	24.9	24.0	24.0	⇔	25.0	GREEN	24.8	25.0	GREEN	28	N/A	Yes
EH52-F	Percentage of EH Assessments completed in the given month, within 6 weeks of allocation	Н	MS		79.1	79.4	79.1	79.0	78.5	79.4	79.1	Û	85.0	AMBER	79.0	80.0	AMBER	N/A	N/A	Yes
	Percentage of EH Unit Case Audits rated good or outstanding	Н	R12M		77.8	80.0	80.0	81.8	81.8	77.8	77.8	⇔	80.0	AMBER	81.8	80.0	GREEN	N/A	N/A	
EH16-F	Percentage of EH cases closed with outcomes achieved that come back to EH or CSWS in 3 mths $$	L	R12M		8.3	8.1	8.3	8.0	7.8	8.3	7.6	Û	15.0	GREEN	8.0	15.0	GREEN	N/A	N/A	
	Average Caseload within EH Units (Families)	L	MS		13.8	16.2	14.4	14.6	14.4	13.9	13.1	仓	15.0	GREEN	14.6	15.0	GREEN	N/A	N/A	

Integrated Children's Services Quarterly Indicators - Canterbury	Polarity	Data Period	QPR	Qu	arterly Tre	ends	Latest Quarter	DOT	Target 2022-23	RAG	District Outturn 2021-22	Target 2021-22	RAG 2021-22	Benchmark Group as at May 2021	England & Wales as at May 2021	
				Q2 21-22	Q3 21-22	Q4 21-22	Q1 22-23							SN or SE		
CYPE8 Rate of proven re-offending by CYP	L	Q		47.1	57.1	56.1	47.8	①			56.1	35.0	RED	38.3	37.8	

Note: This target is out of date and the indicator requires updating and therefore this will be refreshed once this work has been done by the County Youth Justice Board.

Directorate Scorecard - Canterbury District

Educati	on Monthly Indicators - Canterbury	Polarity	Data Period	QPR			Monthly	' Trends			Latest Month	DOT	Target 2021-22	RAG	District Outturn 2020-21	Target 2020-21	RAG 2020-21		England 2019-20	
					Dec-21	Jan-22	Feb-22	Mar-22	Apr-22	May-22	Jun-22							SN or SE		
SEND20	Percentage of Education, Health and Care Plans (EHCPs) issued within 20 weeks	Н	MS		26.3	44.4	75.0	66.7	56.5	36.8	45.5	企	60	RED	50.0	60	AMBER	58.5	60.4	Yes
SISE71	Percentage of Year 12-13 age-group (16-17 year olds) not in education, employment or training (NEET) [seasonally impacted indicator]	L	MS		2.0	2.5	2.6	3.0	3.3	3.6	3.8	Û	2.7	RED	2.5	2.7	GREEN	2.4	2.7	Yes
CYPE1	Percentage of pupils being placed in independent or out-of-county special schools - Kent responsible EHCPs	L	MS		10.9	11.0	10.9	10.9	10.8	11.0	10.9	仓	9	RED	N/A	N/A	N/A	N/A	N/A	Yes
EH43	Number of pupils permanently excluded from the primary phase - all Year R to Year 6 pupils	L	R12M		1	1	1	1	1	1	2	Û	N/A	N/A	0	N/A	N/A	N/A	N/A	Yes
EH44	Number of pupils permanently excluded from the secondary phase - all Year 7 to Year 14 pupils	L	R12M		0	0	0	0	0	0	0	⇔	N/A	N/A	0	N/A	N/A	N/A	N/A	Yes
CYPE6	Percentage of Children Missing Education cases, closed within 30 school days	Н	R12M		89.0	86.3	79.1	80.3	80.6	81.7	74.4	Û	90	RED	85.0	90	RED	N/A	N/A	
CYPE22	Percentage of CYP registered to EHE who receive an offer of a visit within 10 school days of them being brought to our attention	Н	R12M		98.8	97.8	97.3	97.8	97.2	97.7	97.8	仓	95	GREEN	98.9	95	GREEN	N/A	N/A	

Educati	on Annual Indicators - Canterbury	Polar	Data Po	QPI	Annual	Trends	Year	2020-21	RAG	DOT	2021-22	Group 2020-21	2020-21	to SDP?
					2018-19	2019-20	2020-21					SN or SE		
EY2	Percentage of DWP and other identified eligible 2 year olds taking up a free early education place [seasonally impacted indicator]	Н	MS		72.4	73.0	71.7	70	GREEN	Û	70	N/A	N/A	
EY14	Percentage of pupils at EYFS achieving a Good Level of Development	н	Α		74.9	N/A	N/A	76	N/A	N/A	76	N/A	N/A	Yes
EY15	Percentage of pupils at EYFS achieving a Good Level of Development - FSM gap	L	Α		25.3	N/A	N/A	19	N/A	N/A	19	N/A	N/A	Yes
SISE4	Percentage of pupils at KS2 achieving age-related expectations in Reading, writing & mathematics	Н	Α		74.3	N/A	N/A	70	N/A	N/A	70	N/A	N/A	
SISE16	Percentage of pupils at KS2 achieving age-related expectations in Reading, writing & mathematics - FSM gap	L	Α		28.1	N/A	N/A	20	N/A	N/A	20	N/A	N/A	Yes
SISE12	Average score at KS4 in Attainment 8	П	Α		45.8	N/A	N/A	49.0	N/A	N/A	49.0	N/A	N/A	Yes
SISE19	Average score at KS4 in Attainment 8 - FSM gap	L	Α		17.5	N/A	N/A	12	N/A	N/A	12	N/A	N/A	Yes
CYPE23	Average point score per A Level entry at KS5 [School students only]	Н	Α		32.64	N/A	N/A	36	N/A	N/A	36	N/A	N/A	
CYPE24	Average point score per Applied General entry at KS5 [School students only]	Н	Α		27.44	N/A	N/A	31	N/A	N/A	31	N/A	N/A	
CYPE25	Average point score per Tech Level entry at KS5 [School students only]	Н	Α		27.29	N/A	N/A	34	N/A	N/A	34	N/A	N/A	
SEND10	Percentage of pupils with an Education, Health and Care Plan (EHCP) - Kent resident pupils	L	Α		3.7	4.1	4.3	3.0	RED	Û	3.0	3.9	3.7	Yes
CYPE2	Percentage of parents getting first preference of primary school	Н	Α		N/A	N/A	N/A	90	N/A	N/A	90	91.1	91.8	
CYPE3	Percentage of parents getting first preference of secondary school	Н	Α		N/A	N/A	N/A	77	N/A	N/A	77	79.5	81.1	
EH46	Percentage of pupils who are persistently absent from primary schools - all pupils based on 10% threshold	L	Α		9.1	N/A	9.8	8.7	RED	N/A	8.7	7.5	8.1	

Α

18.0

12.4

14.5

14.5

11.1

11.7

Page 40

Page 10

based on 10% threshold

Percentage of pupils who are persistently absent from secondary schools - all pupils

Directorate Scorecard - Dartford District

Page 41

Integra	ted Children's Services Monthly Indicators	Polarity Data Period	QPR			Monthly	y Trends			Latest Month	DOT	Target 2022-23	RAG 2022-23	District Outturn 2021-22	Target 2021-22	RAG 2021-22	Benchmark Group 2020- 21	England 2020-21	Linked to SDP?
Dartford	CSWT			Dec-21	Jan-22	Feb-22	Mar-22	Apr-22	May-22	Jun-22							SN or SE		
SCS03	Percentage re-referrals to Children's Social Work Services within 12 months of a previous referral (R12M)	L R12M	1	16.9	16.4	16.2	15.5	15.2	14.7	14.8	Û	25.0	GREEN	15.5	25.0	GREEN	21.5	22.7	
SCS08	Percentage of Returner Interviews completed for those with SCS Involvement	H R12M		100.0	100.0	95.0	90.5	91.3	87.0	77.3	$\hat{\mathbb{T}}$	90.0	RED	90.5	90.0	GREEN	N/A	N/A	
SCS13	Percentage of children becoming subject to a child protection plan for the second or subsequent time	T R12M	·	11.0	11.7	14.0	14.2	12.0	13.5	16.0	仓	20.0	AMBER	14.2	20.0	AMBER	22.5	22.1	
SCS18	Children in Care in same placement for the last two years (for those in care for two and a half years or more) ${}^{\circ}$	H MS	~														64	N/A	
SCS19	Percentage of CIC Foster Care in KCC Foster Care/Rel & Friends placements (exc UASC)	H MS	~														N/A	N/A	
SCS29	Average number of days between becoming a child in care and moving in with an adoptive family	L R12M	·														372	418	
SCS34	Percentage of care leavers in education, employment or training (of those KCC is in touch with)	H R12M	·														N/A	N/A	
SCS37	Percentage of Case File Audits graded good or outstanding	H R12M	·	73.7	73.7	73.7	73.9	73.9	84.2	84.2	\Leftrightarrow	80.0	GREEN	73.9	80.0	AMBER	N/A	N/A	
SCS40	Percentage of case holding posts filled by permanent qualified social workers	H MS	~	108.2	113.3	113.3	88.0	77.5	73.8	78.9	仓	85.0	AMBER	88.0	85.0	GREEN	N/A	N/A	
SCS42	Average caseloads in the CIC Teams	L MS															N/A	N/A	
SCS43	Average caseloads in the CSWT Teams	L MS		22.0	22.8	23.5	27.2	24.1	24.9	29.1	Û	18.0	RED	27.2	18.0	RED	N/A	N/A	
Dartford	EHU			Dec-21	Jan-22	Feb-22	Mar-22	Apr-22	May-22	Jun-22									
EH72-F	Percentage of referrals to an Early Help Unit where a previous episode ended within 12 months	L R12M		26.2	26.9	27.0	25.4	26.5	27.4	27.4	⇔	25.0	AMBER	25.4	25.0	AMBER	28	N/A	Yes
EH52-F	Percentage of EH Assessments completed in the given month, within 6 weeks of allocation	H MS		84.1	85.3	87.2	88.1	90.5	89.3	88.3	Û	85.0	GREEN	88.1	80.0	GREEN	N/A	N/A	Yes
	Percentage of EH Unit Case Audits rated good or outstanding	H R12M	ı	77.8	88.9	88.9	90.9	90.9	88.9	88.9	\Leftrightarrow	80.0	GREEN	90.9	80.0	GREEN	N/A	N/A	
EH16-F	Percentage of EH cases closed with outcomes achieved that come back to EH or CSWS in 3 mths $$	L R12M		9.5	11.0	13.2	13.0	13.4	14.0	15.5	Û	15.0	AMBER	13.0	15.0	GREEN	N/A	N/A	
	Average Caseload within EH Units (Families)	L MS		11.8	13.3	10.7	13.5	12.8	11.5	12.4	Û	15.0	GREEN	13.5	15.0	GREEN	N/A	N/A	

Integra	ted Children's Services Quarterly Indicators - Dartford	Polarity	Data Period	QPR	Qu	arterly Tre	nds	Latest Quarter	DOT	Target 2022-23	RAG	District Outturn 2021-22	Target 2021-22	RAG 2021-22	Benchmark Group as at May 2021	England & Wales as at May 2021	Linked
					Q2 21-22	Q3 21-22	Q4 21-22	Q1 22-23							SN or SE		
CYPE8	Rate of proven re-offending by CYP	L	Q		50.0	48.5	52.9	57.1	Û			52.9	35.0	RED	38.3	37.8	

Note: This target is out of date and the indicator requires updating and therefore this will be refreshed once this work has been done by the County Youth Justice Board.

Directorate Scorecard - Dartford District

Educati	on Monthly Indicators - Dartford	Polarity	Data Period	QPR			Monthly	/ Trends			Latest Month	DOT	Target 2021-22	RAG	District Outturn 2020-21	Target 2020-21	RAG 2020-21	Benchmark Group 2019- 20	England 2019-20	Linked to SDP?
					Dec-21	Jan-22	Feb-22	Mar-22	Apr-22	May-22	Jun-22							SN or SE		
SEND20	Percentage of Education, Health and Care Plans (EHCPs) issued within 20 weeks	Н	MS		53.8	33.3	34.5	60.0	63.2	52.4	46.7	Û	60	RED	14.9	60	RED	58.5	60.4	Yes
SISE71	Percentage of Year 12-13 age-group (16-17 year olds) not in education, employment or training (NEET) [seasonally impacted indicator]	L	MS		2.1	2.4	2.4	2.2	2.2	2.2	2.3	Û	3.6	GREEN	3.4	3.6	GREEN	2.4	2.7	Yes
CYPE1	Percentage of pupils being placed in independent or out-of-county special schools - Kent responsible EHCPs	L	MS		11.1	10.9	11.2	11.0	11.1	11.1	11.0	①	9	RED	N/A	N/A	N/A	N/A	N/A	Yes
EH43	Number of pupils permanently excluded from the primary phase - all Year R to Year 6 pupils	L	R12M		1	3	3	3	3	3	3	\$	N/A	N/A	0	N/A	N/A	N/A	N/A	Yes
EH44	Number of permanent exclusions from the secondary phase - all Year 7 to Year 14 pupils	L	R12M		0	0	0	0	1	1	1	\$	N/A	N/A	0	N/A	N/A	N/A	N/A	Yes
CYPE6	Percentage of Children Missing Education cases, closed within 30 school days	Н	R12M		88.6	88.0	86.9	85.1	86.1	86.7	85.1	Û	90	RED	86.1	90	RED	N/A	N/A	
CYPE22	Percentage of CYP registered to EHE who receive an offer of a visit within 10 school days of them being brought to our attention	Н	R12M		95.2	95.4	93.8	93.8	93.6	93.6	90.9	Û	95	AMBER	95.7	95	GREEN	N/A	N/A	

Education	on Annual Indicators - Dartford	Polarity	Data Period	QPR	Annual	Trends	Latest Year	Target 2020-21	RAG	DOT	Target 2021-22	Benchmark Group 2020-21	England 2020-21	Linked to SDP?
					2018-19	2019-20	2020-21					SN or SE		
EY2	Percentage of DWP and other identified eligible 2 year olds taking up a free early education place [seasonally impacted indicator]	Н	MS		64.7	60.5	45.4	70	RED	Û	70	N/A	N/A	
EY14	Percentage of pupils at EYFS achieving a Good Level of Development	Н	Α		73.5	N/A	N/A	76	N/A	N/A	76	N/A	N/A	Yes
EY15	Percentage of pupils at EYFS achieving a Good Level of Development - FSM gap	L	Α		18.3	N/A	N/A	19	N/A	N/A	19	N/A	N/A	Yes
SISE4	Percentage of pupils at KS2 achieving age-related expectations in Reading, writing & mathematics	Н	Α		70.4	N/A	N/A	70	N/A	N/A	70	N/A	N/A	
SISE16	Percentage of pupils at KS2 achieving age-related expectations in Reading, writing & mathematics - FSM gap	L	Α		21.1	N/A	N/A	20	N/A	N/A	20	N/A	N/A	Yes
SISE12	Average score at KS4 in Attainment 8	Н	Α		52.6	N/A	N/A	49.0	N/A	N/A	49.0	N/A	N/A	Yes
SISE19	Average score at KS4 in Attainment 8 - FSM gap	L	Α		18.1	N/A	N/A	12	N/A	N/A	12	N/A	N/A	Yes
CYPE23	Average point score per A Level entry at KS5 [School students only]	Н	Α		30.38	N/A	N/A	36	N/A	N/A	36	N/A	N/A	
CYPE24	Average point score per Applied General entry at KS5 [School students only]	Н	Α		27.74	N/A	N/A	31	N/A	N/A	31	N/A	N/A	
CYPE25	Average point score per Tech Level entry at KS5 [School students only]	Н	Α		27.58	N/A	N/A	34	N/A	N/A	34	N/A	N/A	
SEND10	Percentage of pupils with an Education, Health and Care Plan (EHCP) - Kent resident pupils	L	Α		1.9	2.1	2.4	3.0	GREEN	Û	3.0	3.9	3.7	Yes
CYPE2	Percentage of parents getting first preference of primary school	Н	Α		N/A	N/A	N/A	90	N/A	N/A	90	91.1	91.8	
CYPE3	Percentage of parents getting first preference of secondary school	Н	Α		N/A	N/A	N/A	77	N/A	N/A	77	79.5	81.1	
EH46	Percentage of pupils who are persistently absent from primary schools - all pupils based on 10% threshold	L	Α		9.9	N/A	8.4	8.7	GREEN	N/A	8.7	7.5	8.1	
EH47	Percentage of pupils who are persistently absent from secondary schools - all pupils based on 10% threshold	L	Α		11.2	N/A	7.5	14.5	GREEN	N/A	14.5	11.1	11.7	

Page 42

Directorate Scorecard - Dover District

Page 43

Integra	eted Children's Services Monthly Indicators	Polarity	Data Period	QPR			Monthly	' Trends			Latest Month	DOT	Target 2022-23	RAG 2022-23	District Outturn 2021-22	Target 2021-22	RAG 2021-22	Benchmark Group 2020- 21	England 2020-21	Linked to SDP?
Dover C	SWT				Dec-21	Jan-22	Feb-22	Mar-22	Apr-22	May-22	Jun-22							SN or SE		
SCS03	Percentage re-referrals to Children's Social Work Services within 12 months of a previous referral (R12M)	L R	12M		28.7	28.4	27.2	26.1	24.4	23.7	24.7	Û	25.0	GREEN	26.1	25.0	AMBER	21.5	22.7	
SCS08	Percentage of Returner Interviews completed for those with SCS Involvement	H R	12M		100.0	100.0	100.0	100.0	100.0	100.0	100.0	\Leftrightarrow	90.0	GREEN	100.0	90.0	GREEN	N/A	N/A	
SCS13	Percentage of children becoming subject to a child protection plan for the second or subsequent time	T R	12M	~	11.8	11.6	11.5	14.1	15.7	15.9	16.8	仓	20.0	AMBER	14.1	20.0	AMBER	22.5	22.1	
SCS18	Children in Care in same placement for the last two years (for those in care for two and a half years or more)	н г	4S	~														64	N/A	
SCS19	Percentage of CIC Foster Care in KCC Foster Care/Rel & Friends placements (exc UASC)	Н	ИS	1														N/A	N/A	1
SCS29	Average number of days between becoming a child in care and moving in with an adoptive family	L R	12M	~														372	418	
SCS34	Percentage of care leavers in education, employment or training (of those KCC is in touch with)	H R	12M	✓														N/A	N/A	
SCS37	Percentage of Case File Audits graded good or outstanding	H R	12M	✓	57.1	53.3	53.3	52.6	52.6	50.0	50.0	\Leftrightarrow	80.0	RED	52.6	80.0	RED	N/A	N/A	1
SCS40	Percentage of case holding posts filled by permanent qualified social workers	н	ИS	~	87.0	82.6	82.6	78.3	73.9	73.9	73.9	⇔	85.0	RED	78.3	85.0	AMBER	N/A	N/A	
SCS42	Average caseloads in the CIC Teams	L	ИS															N/A	N/A	
SCS43	Average caseloads in the CSWT Teams	L I	MS		27.1	22.2	23.9	21.8	23.6	25.3	27.6	Û	18.0	RED	21.8	18.0	AMBER	N/A	N/A	
Dover E	HU				Dec-21	Jan-22	Feb-22	Mar-22	Apr-22	May-22	Jun-22									
EH72-F	Percentage of referrals to an Early Help Unit where a previous episode ended within 12 months	L R	12M		25.4	26.0	25.7	25.3	24.8	26.1	26.7	Û	25.0	AMBER	25.3	25.0	AMBER	28	N/A	Yes
EH52-F	Percentage of EH Assessments completed in the given month, within 6 weeks of allocation	н	4 S		93.1	93.1	91.9	88.6	87.5	85.8	85.2	Û	85.0	GREEN	88.6	80.0	GREEN	N/A	N/A	Yes
	Percentage of EH Unit Case Audits rated good or outstanding	H R	12M		77.8	70.0	70.0	58.3	58.3	60.0	60.0	\Leftrightarrow	80.0	RED	58.3	80.0	RED	N/A	N/A	
EH16-F	Percentage of EH cases closed with outcomes achieved that come back to EH or CSWS in 3 mths	L R	L2M		16.5	17.1	17.5	17.2	18.0	18.9	17.9	仓	15.0	AMBER	17.2	15.0	AMBER	N/A	N/A	
	Average Caseload within EH Units (Families)	L I	ИS		12.7	12.0	14.0	14.4	14.0	12.6	12.8	Û	15.0	GREEN	14.4	15.0	GREEN	N/A	N/A	

Integrated Children's Services Quarterly Indicators - Dover	Polarity	Data Period	QPR	Qua	arterly Tre	nds	Latest Quarter	DOT	Target 2022-23	RAG	District Outturn 2021-22	Target 2021-22	RAG	Benchmark Group as at	England & Wales as at May 2021	Linked
				Q2 21-22	Q3 21-22	Q4 21-22	Q1 22-23							SN or SE		
CYPE8 Rate of proven re-offending by CYP	L	Q		36.8	31.6	28.6	31.3	仓			28.6	35.0	GREEN	38.3	37.8	

Note: This target is out of date and the indicator requires updating and therefore this will be refreshed once this work has been done by the County Youth Justice Board.

Directorate Scorecard - Dover District

Education	on Monthly Indicators - Dover	Polarity Data Period	=	:		Monthly	/ Trends			Latest Month	DOT	Target 2021-22	RAG	District Outturn 2020-21	Target 2020-21	RAG 2020-21	Benchmark Group 2019- 20	England 2019-20	
				Dec-21	Jan-22	Feb-22	Mar-22	Apr-22	May-22	Jun-22							SN or SE		
SEND20	Percentage of Education, Health and Care Plans (EHCPs) issued within 20 weeks	н мя	6	0.0	46.2	41.7	53.8	42.9	32.0	25.7	Û	60	RED	66.7	60	GREEN	58.5	60.4	Yes
SISE71	Percentage of Year 12-13 age-group (16-17 year olds) not in education, employment or training (NEET) [seasonally impacted indicator]	L MS	5	2.7	2.8	2.8	3.1	3.2	3.2	3.5	Û	2.7	AMBER	2.9	2.7	AMBER	2.4	2.7	Yes
CYPE1	Percentage of pupils being placed in independent or out-of-county special schools - Kent responsible EHCPs	L MS	5	11.7	12.2	12.2	12.1	12.0	11.7	11.7	♦	9	RED	N/A	N/A	N/A	N/A	N/A	Yes
EH43	Number of pupils permanently excluded from the primary phase - all Year R to Year 6 pupils	L R12	М	0	0	0	0	0	0	0	♦	N/A	N/A	0	N/A	N/A	N/A	N/A	Yes
EH44	Number of permanent exclusions from the secondary phase - all Year 7 to Year 14 pupils	L R12	М	1	1	1	1	1	3	3	♦	N/A	N/A	0	N/A	N/A	N/A	N/A	Yes
CYPE6	Percentage of Children Missing Education cases, closed within 30 school days	H R12	М	84.7	80.0	75.2	79.3	72.6	75.0	77.2	仓	90	RED	81.0	90	RED	N/A	N/A	
CYPE22	Percentage of CYP registered to EHE who receive an offer of a visit within 10 school days of them being brought to our attention	H R12	М	84.9	83.7	85.6	81.6	79.4	81.9	85.4	①	95	AMBER	88.3	95	AMBER	N/A	N/A	

Education	on Annual Indicators - Dover	Polarity	Data Period	QPR	Annual	Trends	Latest Year	Target 2020-21	RAG	DOT	Target 2021-22	Benchmark Group 2020-21	England 2020-21	Linked to SDP?
					2018-19	2019-20	2020-21					SN or SE		
EY2	Percentage of DWP and other identified eligible 2 year olds taking up a free early education place [seasonally impacted indicator]	Н	MS		73.1	77.5	74.1	70	GREEN	Û	70	N/A	N/A	
EY14	Percentage of pupils at EYFS achieving a Good Level of Development	Н	Α		75.0	N/A	N/A	76	N/A	N/A	76	N/A	N/A	Yes
EY15	Percentage of pupils at EYFS achieving a Good Level of Development - FSM gap	Г	Α		13.8	N/A	N/A	19	N/A	N/A	19	N/A	N/A	Yes
SISE4	Percentage of pupils at KS2 achieving age-related expectations in Reading, writing & mathematics	Н	Α		69.0	N/A	N/A	70	N/A	N/A	70	N/A	N/A	
SISE16	Percentage of pupils at KS2 achieving age-related expectations in Reading, writing & mathematics - FSM gap	L	Α		16.6	N/A	N/A	20	N/A	N/A	20	N/A	N/A	Yes
SISE12	Average score at KS4 in Attainment 8	Н	Α		44.6	N/A	N/A	49.0	N/A	N/A	49.0	N/A	N/A	Yes
SISE19	Average score at KS4 in Attainment 8 - FSM gap	L	Α		13.3	N/A	N/A	12	N/A	N/A	12	N/A	N/A	Yes
CYPE23	Average point score per A Level entry at KS5 [School students only]	Н	Α		30.41	N/A	N/A	36	N/A	N/A	36	N/A	N/A	
CYPE24	Average point score per Applied General entry at KS5 [School students only]	Н	Α		23.42	N/A	N/A	31	N/A	N/A	31	N/A	N/A	
CYPE25	Average point score per Tech Level entry at KS5 [School students only]	Н	Α		32.67	N/A	N/A	34	N/A	N/A	34	N/A	N/A	
SEND10	Percentage of pupils with an Education, Health and Care Plan (EHCP) - Kent resident pupils	L	Α		3.2	3.6	3.9	3.0	RED	Û	3.0	3.9	3.7	Yes
CYPE2	Percentage of parents getting first preference of primary school	π	Α		N/A	N/A	N/A	90	N/A	N/A	90	91.1	91.8	
CYPE3	Percentage of parents getting first preference of secondary school	Н	Α		N/A	N/A	N/A	77	N/A	N/A	77	79.5	81.1	
EH46	Percentage of pupils who are persistently absent from primary schools - all pupils based on 10% threshold	L	Α		8.9	N/A	8.6	8.7	GREEN	N/A	8.7	7.5	8.1	
EH47	Percentage of pupils who are persistently absent from secondary schools - all pupils based on 10% threshold	L	Α		18.0	N/A	13.1	14.5	GREEN	N/A	14.5	11.1	11.7	

Page 44

Page 45

Directorate Scorecard - Folkestone and Hythe District

Integra	ted Children's Services Monthly Indicators	Polarity Data Period	QPR			Monthly	/ Trends			Latest Month	DOT	Target 2022-23	RAG 2022-23	District Outturn 2021-22	Target 2021-22	RAG 2021-22	Benchmark Group 2020- 21	England 2020-21	Linked to SDP?
Folkesto	ne and Hythe CSWT			Dec-21	Jan-22	Feb-22	Mar-22	Apr-22	May-22	Jun-22							SN or SE		
SCS03	Percentage re-referrals to Children's Social Work Services within 12 months of a previous referral (R12M)	L R12N	1	21.2	20.6	20.4	21.2	21.2	21.3	22.2	Û	25.0	GREEN	21.2	25.0	GREEN	21.5	22.7	
SCS08	Percentage of Returner Interviews completed for those with SCS Involvement	H R12M	1	100.0	100.0	100.0	100.0	100.0	96.7	96.8	企	90.0	GREEN	100.0	90.0	GREEN	N/A	N/A	
SCS13	Percentage of children becoming subject to a child protection plan for the second or subsequent time	T R12M	1 <	14.1	18.2	17.3	18.2	20.5	18.3	19.3	仓	20.0	GREEN	18.2	20.0	GREEN	22.5	22.1	
SCS18	Children in Care in same placement for the last two years (for those in care for two and a half years or more)	H MS	~														64	N/A	
SCS19	Percentage of CIC Foster Care in KCC Foster Care/Rel & Friends placements (exc UASC)	H MS	~														N/A	N/A	
SCS29	Average number of days between becoming a child in care and moving in with an adoptive family	L R12M	1 <														372	418	
SCS34	Percentage of care leavers in education, employment or training (of those KCC is in touch with)	H R12M	1 <														N/A	N/A	
SCS37	Percentage of Case File Audits graded good or outstanding	H R12N	1 <	83.3	78.9	78.9	69.6	69.6	68.4	68.4	\Leftrightarrow	80.0	RED	69.6	80.0	RED	N/A	N/A	
SCS40	Percentage of case holding posts filled by permanent qualified social workers	H MS	~	101.8	101.8	97.5	93.1	93.1	93.1	93.1	\Leftrightarrow	85.0	GREEN	93.1	85.0	GREEN	N/A	N/A	
SCS42	Average caseloads in the CIC Teams	L MS															N/A	N/A	
SCS43	Average caseloads in the CSWT Teams	L MS		21.2	23.1	25.3	28.4	28.5	26.1	28.8	Û	18.0	RED	28.4	18.0	RED	N/A	N/A	
Folkesto	ne and Hythe EHU			Dec-21	Jan-22	Feb-22	Mar-22	Apr-22	May-22	Jun-22									
EH72-F	Percentage of referrals to an Early Help Unit where a previous episode ended within 12 months	L R12M	1	25.5	27.1	27.9	27.2	28.4	29.1	29.3	Û	25.0	AMBER	27.2	25.0	AMBER	28	N/A	Yes
EH52-F	Percentage of EH Assessments completed in the given month, within 6 weeks of allocation	H MS		80.4	81.7	81.6	81.8	80.7	79.0	77.1	Û	85.0	AMBER	81.8	80.0	GREEN	N/A	N/A	Yes
	Percentage of EH Unit Case Audits rated good or outstanding	H R12M	1	75.0	70.0	70.0	75.0	75.0	80.0	80.0	\Leftrightarrow	80.0	GREEN	75.0	80.0	AMBER	N/A	N/A	
EH16-F	Percentage of EH cases closed with outcomes achieved that come back to EH or CSWS in 3 mths $$	L R12M	1	11.3	10.8	10.5	12.3	13.1	13.4	13.8	Û	15.0	GREEN	12.3	15.0	GREEN	N/A	N/A	
	Average Caseload within EH Units (Families)	L MS		13.4	14.4	15.8	14.8	14.9	15.6	13.7	①	15.0	GREEN	14.8	15.0	GREEN	N/A	N/A	

Integrated Children's Services Quarterly Indicators - Folkestone and Hythe	Polarity	Data Period	QPR	Qu	arterly Tre	nds	Latest Quarter	DOT	Target 2022-23	RAG	District Outturn 2021-22	Target 2021-22	RAG 2021-22	Benchmark	England & Wales as at May 2021	Linked
				Q2 21-22	Q3 21-22	Q4 21-22	Q1 22-23							SN or SE		
CYPE8 Rate of proven re-offending by CYP	L	Q		42.9	44.4	28.6	21.4	仓			28.6	35.0	GREEN	38.3	37.8	

Note: This target is out of date and the indicator requires updating and therefore this will be refreshed once this work has been done by the County Youth Justice Board.

Directorate Scorecard - Folkestone and Hythe District

Educati	on Monthly Indicators - Folkestone and Hythe	Polarity	Data Period	QPR			Monthly	/ Trends			Latest Month	DOT	Target 2021-22	RAG	District Outturn 2020-21	Target 2020-21	RAG 2020-21	Benchmark Group 2019- 20		
					Dec-21	Jan-22	Feb-22	Mar-22	Apr-22	May-22	Jun-22							SN or SE		
SEND20	Percentage of Education, Health and Care Plans (EHCPs) issued within 20 weeks	Н	MS		25.0	77.8	87.5	74.1	45.5	36.0	66.7	①	60	GREEN	100.0	60	GREEN	58.5	60.4	Yes
SISE71	Percentage of Year 12-13 age-group (16-17 year olds) not in education, employment or training (NEET) [seasonally impacted indicator]	L	MS		3.4	3.4	3.2	3.2	3.1	3.3	3.3	\$	3.4	GREEN	3.3	3.4	GREEN	2.4	2.7	Yes
CYPE1	Percentage of pupils being placed in independent or out-of-county special schools - Kent responsible EHCPs	L	MS		9.7	9.7	9.5	9.9	9.9	9.9	10.0	Û	9	AMBER	N/A	N/A	N/A	N/A	N/A	Yes
EH43	Number of pupils permanently excluded from the primary phase - all Year R to Year 6 pupils	L	R12M		0	0	0	0	0	0	0	\$	N/A	N/A	0	N/A	N/A	N/A	N/A	Yes
EH44	Number of permanent exclusions from the secondary phase - all Year 7 to Year 14 pupils	L	R12M		1	1	1	1	1	1	1	\$	N/A	N/A	0	N/A	N/A	N/A	N/A	Yes
CYPE6	Percentage of Children Missing Education cases, closed within 30 school days	н	R12M		91.9	91.3	90.4	89.4	91.0	95.9	85.9	Û	90	RED	92.9	90	GREEN	N/A	N/A	
CYPE22	Percentage of CYP registered to EHE who receive an offer of a visit within 10 school days of them being brought to our attention	н	R12M		83.8	84.8	85.8	88.1	87.6	87.6	87.5	Û	95	AMBER	91.4	95	AMBER	N/A	N/A	

Education	on Annual Indicators - Folkestone and Hythe	Polarity	Data Period	QPR	Annual	Trends	Latest Year	Target 2020-21	RAG	DOT	Target 2021-22	Benchmark Group 2020-21	England 2020-21	Linked to SDP?
					2018-19	2019-20	2020-21					SN or SE		
EY2	Percentage of DWP and other identified eligible 2 year olds taking up a free early education place [seasonally impacted indicator]	Н	MS		78.7	76.4	69.7	70	AMBER	Û	70	N/A	N/A	
EY14	Percentage of pupils at EYFS achieving a Good Level of Development	Н	Α		75.0	N/A	N/A	76	N/A	N/A	76	N/A	N/A	Yes
EY15	Percentage of pupils at EYFS achieving a Good Level of Development - FSM gap	L	Α		16.5	N/A	N/A	19	N/A	N/A	19	N/A	N/A	Yes
SISE4	Percentage of pupils at KS2 achieving age-related expectations in Reading, writing & mathematics	Н	Α		67.6	N/A	N/A	70	N/A	N/A	70	N/A	N/A	
SISE16	Percentage of pupils at KS2 achieving age-related expectations in Reading, writing & mathematics - FSM gap	L	Α		18.4	N/A	N/A	20	N/A	N/A	20	N/A	N/A	Yes
SISE12	Average score at KS4 in Attainment 8	Н	Α		46.9	N/A	N/A	49.0	N/A	N/A	49.0	N/A	N/A	Yes
SISE19	Average score at KS4 in Attainment 8 - FSM gap	L	Α		13.8	N/A	N/A	12	N/A	N/A	12	N/A	N/A	Yes
CYPE23	Average point score per A Level entry at KS5 [School students only]	Н	Α		32.17	N/A	N/A	36	N/A	N/A	36	N/A	N/A	
CYPE24	Average point score per Applied General entry at KS5 [School students only]	Н	Α		29.34	N/A	N/A	31	N/A	N/A	31	N/A	N/A	
CYPE25	Average point score per Tech Level entry at KS5 [School students only]	Н	Α		35.00	N/A	N/A	34	N/A	N/A	34	N/A	N/A	
SEND10	Percentage of pupils with an Education, Health and Care Plan (EHCP) - Kent resident pupils	L	Α		3.6	3.8	4.2	3.0	RED	Û	3.0	3.9	3.7	Yes
CYPE2	Percentage of parents getting first preference of primary school	Н	Α		N/A	N/A	N/A	90	N/A	N/A	90	91.1	91.8	
CYPE3	Percentage of parents getting first preference of secondary school	Н	Α		N/A	N/A	N/A	77	N/A	N/A	77	79.5	81.1	
EH46	Percentage of pupils who are persistently absent from primary schools - all pupils based on 10% threshold	L	Α		10.3	N/A	9.4	8.7	AMBER	N/A	8.7	7.5	8.1	
EH47	Percentage of pupils who are persistently absent from secondary schools - all pupils based on 10% threshold	L	Α		19.8	N/A	14.3	14.5	GREEN	N/A	14.5	11.1	11.7	

Page 46

Directorate Scorecard - Gravesham District

Page 47

Integra	ted Children's Services Monthly Indicators	Polarity	Data Period QPR			Monthly	/ Trends			Latest Month	DOT	Target 2022-23	RAG 2022-23	District Outturn 2021-22	Target 2021-22	RAG 2021-22	Benchmark Group 2020- 21	England 2020-21	Linked to SDP?
Gravesha	m CSWT			Dec-21	Jan-22	Feb-22	Mar-22	Apr-22	May-22	Jun-22							SN or SE		
SCS03	Percentage re-referrals to Children's Social Work Services within 12 months of a previous referral (R12M)	L	R12M	20.0	19.5	19.2	19.0	20.2	19.6	20.4	Û	25.0	GREEN	19.0	25.0	GREEN	21.5	22.7	
SCS08	Percentage of Returner Interviews completed for those with SCS Involvement	Н	R12M	100.0	100.0	100.0	100.0	100.0	97.0	96.9	Û	90.0	GREEN	100.0	90.0	GREEN	N/A	N/A	1
SCS13	Percentage of children becoming subject to a child protection plan for the second or subsequent time	Т	R12M ✓	20.9	19.7	20.6	17.9	22.6	22.9	22.4	仓	20.0	GREEN	17.9	20.0	GREEN	22.5	22.1	
SCS18	Children in Care in same placement for the last two years (for those in care for two and a half years or more)	Н	MS ✓														64	N/A	
SCS19	Percentage of CIC Foster Care in KCC Foster Care/Rel & Friends placements (exc UASC)	Н	MS ✓														N/A	N/A	1
SCS29	Average number of days between becoming a child in care and moving in with an adoptive family	L	R12M ✓														372	418	
SCS34	Percentage of care leavers in education, employment or training (of those KCC is in touch with)	Н	R12M ✓														N/A	N/A	
SCS37	Percentage of Case File Audits graded good or outstanding	Н	R12M ✓	88.2	77.8	77.8	72.7	72.7	66.7	66.7	\Leftrightarrow	80.0	RED	72.7	80.0	AMBER	N/A	N/A	
SCS40	Percentage of case holding posts filled by permanent qualified social workers	Н	MS 🗸	75.1	80.8	85.6	76.0	75.1	70.3	65.5	Û	85.0	RED	76.0	85.0	AMBER	N/A	N/A	
SCS42	Average caseloads in the CIC Teams	Г	MS														N/A	N/A	
SCS43	Average caseloads in the CSWT Teams	L	MS	23.6	26.3	28.3	28.0	26.1	30.7	33.0	Û	18.0	RED	28.0	18.0	RED	N/A	N/A	
Gravesha	m EHU			Dec-21	Jan-22	Feb-22	Mar-22	Apr-22	May-22	Jun-22									
EH72-F	Percentage of referrals to an Early Help Unit where a previous episode ended within 12 months	L	R12M	26.4	25.9	25.5	26.1	27.5	27.9	27.8	仓	25.0	AMBER	26.1	25.0	AMBER	28	N/A	Yes
EH52-F	Percentage of EH Assessments completed in the given month, within 6 weeks of allocation	Н	MS	77.0	76.0	75.1	72.6	71.9	69.0	68.4	₽	85.0	RED	72.6	80.0	AMBER	N/A	N/A	Yes
	Percentage of EH Unit Case Audits rated good or outstanding	Н	R12M	80.0	80.0	80.0	83.3	83.3	90.0	90.0	\$	80.0	GREEN	83.3	80.0	GREEN	N/A	N/A	
EH16-F	Percentage of EH cases closed with outcomes achieved that come back to EH or CSWS in 3 mths $$	L	R12M	10.9	10.3	10.2	9.2	9.5	9.9	9.3	仓	15.0	GREEN	9.2	15.0	GREEN	N/A	N/A	
	Average Caseload within EH Units (Families)	L	MS	13.2	13.7	13.1	13.4	14.5	14.6	14.3	仓	15.0	GREEN	13.4	15.0	GREEN	N/A	N/A	

Integrated Children's Services Quarterly Indicators - Gravesham	Polarity	Data Period	QPR	Qua	arterly Tre	nds	Latest Quarter	DOT	Target 2022-23	RAG	District Outturn 2021-22	Target 2021-22	RAG 2021-22	Benchmark	England & Wales as at May 2021	
				Q2 21-22	Q3 21-22	Q4 21-22	Q1 22-23							SN or SE		
CYPE8 Rate of proven re-offending by CYP	L	Q		39.1	41.7	44.4	48.4	Û			44.4	35.0	RED	38.3	37.8	

Note: This target is out of date and the indicator requires updating and therefore this will be refreshed once this work has been done by the County Youth Justice Board.

Directorate Scorecard - Gravesham District

Education	on Monthly Indicators - Gravesham	Polarity	Data Period	QPR			Monthly	· Trends			Latest Month	DOT	Target 2021-22	RAG	District Outturn 2020-21	Target 2020-21	RAG 2020-21	Benchmark Group 2019- 20	England 2019-20	Linked to SDP?
					Dec-21	Jan-22	Feb-22	Mar-22	Apr-22	May-22	Jun-22							SN or SE		
SEND20	Percentage of Education, Health and Care Plans (EHCPs) issued within 20 weeks	Н	MS		40.0	0.0	20.0	54.2	83.3	36.4	40.0	企	60	RED	15.6	60	RED	58.5	60.4	Yes
SISE71	Percentage of Year 12-13 age-group (16-17 year olds) not in education, employment or training (NEET) [seasonally impacted indicator]	L	MS		2.2	2.4	2.4	3.0	2.8	3.0	2.9	仓	3.7	GREEN	3.2	3.7	GREEN	2.4	2.7	Yes
CYPE1	Percentage of pupils being placed in independent or out-of-county special schools - Kent responsible EHCPs	L	MS		8.7	8.9	8.9	8.5	8.5	8.3	8.2	仓	9	GREEN	N/A	N/A	N/A	N/A	N/A	Yes
EH43	Number of pupils permanently excluded from the primary phase - all Year R to Year 6 pupils	L	R12M		0	0	0	1	1	1	1	\$	N/A	N/A	0	N/A	N/A	N/A	N/A	Yes
EH44	Number of permanent exclusions from the secondary phase - all Year 7 to Year 14 pupils	L	R12M		1	1	2	2	2	2	2		N/A	N/A	1	N/A	N/A	N/A	N/A	Yes
CYPE6	Percentage of Children Missing Education cases, closed within 30 school days	Н	R12M		98.9	97.0	97.6	97.7	97.8	97.3	94.8	Û	90	GREEN	98.6	90	GREEN	N/A	N/A	
CYPE22	Percentage of CYP registered to EHE who receive an offer of a visit within $10\ \text{school}$ days of them being brought to our attention	Н	R12M		75.4	66.7	60.5	62.5	61.5	63.3	69.5	仓	95	RED	82.3	95	RED	N/A	N/A	

Education	on Annual Indicators - Gravesham	Polarity	Data Perioc	QPR	Annual	l Trends	Latest Year	Target 2020-21	RAG	DOT	Target 2021-22	Benchmark Group 2020-21	England 2020-21	Linked to SDP?
					2018-19	2019-20	2020-21					SN or SE		
EY2	Percentage of DWP and other identified eligible 2 year olds taking up a free early education place [seasonally impacted indicator]	Н	MS		55.8	54.7	46.1	70	RED	Û	70	N/A	N/A	
EY14	Percentage of pupils at EYFS achieving a Good Level of Development	Н	Α		75.4	N/A	N/A	76	N/A	N/A	76	N/A	N/A	Yes
EY15	Percentage of pupils at EYFS achieving a Good Level of Development - FSM gap	L	Α		12.9	N/A	N/A	19	N/A	N/A	19	N/A	N/A	Yes
SISE4	Percentage of pupils at KS2 achieving age-related expectations in Reading, writing & mathematics	Н	Α		65.0	N/A	N/A	70	N/A	N/A	70	N/A	N/A	
SISE16	Percentage of pupils at KS2 achieving age-related expectations in Reading, writing & mathematics - FSM gap	L	Α		20.5	N/A	N/A	20	N/A	N/A	20	N/A	N/A	Yes
SISE12	Average score at KS4 in Attainment 8	I	Α		47.6	N/A	N/A	49.0	N/A	N/A	49.0	N/A	N/A	Yes
SISE19	Average score at KS4 in Attainment 8 - FSM gap	Г	Α		16.0	N/A	N/A	12	N/A	N/A	12	N/A	N/A	Yes
CYPE23	Average point score per A Level entry at KS5 [School students only]	I	Α		30.15	N/A	N/A	36	N/A	N/A	36	N/A	N/A	
CYPE24	Average point score per Applied General entry at KS5 [School students only]	Н	Α		26.75	N/A	N/A	31	N/A	N/A	31	N/A	N/A	
CYPE25	Average point score per Tech Level entry at KS5 [School students only]	Н	Α		32.58	N/A	N/A	34	N/A	N/A	34	N/A	N/A	
SEND10	Percentage of pupils with an Education, Health and Care Plan (EHCP) - Kent resident pupils	L	Α		2.2	2.4	2.7	3.0	GREEN	Û	3.0	3.9	3.7	Yes
CYPE2	Percentage of parents getting first preference of primary school	I	Α		N/A	N/A	N/A	90	N/A	N/A	90	91.1	91.8	
CYPE3	Percentage of parents getting first preference of secondary school	Н	Α		N/A	N/A	N/A	77	N/A	N/A	77	79.5	81.1	
EH46	Percentage of pupils who are persistently absent from primary schools - all pupils based on 10% threshold	L	Α		9.9	N/A	9.9	8.7	RED	N/A	8.7	7.5	8.1	
EH47	Percentage of pupils who are persistently absent from secondary schools - all pupils based on 10% threshold	L	Α		12.5	N/A	11.5	14.5	GREEN	N/A	14.5	11.1	11.7	

Page 48

Directorate Scorecard - Maidstone District

Page 49

Integra	ted Children's Services Monthly Indicators	Polarity Data Period	OPR	,		Monthl	y Trends			Latest Month	DOT	Target 2022-23	RAG 2022-23	District Outturn 2021-22	Target 2021-22	RAG 2021-22	Benchmark Group 2020- 21	England 2020-21	
Maidstor	ne CSWT			Dec-21	Jan-22	Feb-22	Mar-22	Apr-22	May-22	Jun-22							SN or SE		
SCS03	Percentage re-referrals to Children's Social Work Services within 12 months of a previous referral (R12M)	L R12	2M	20.1	20.2	19.6	19.5	19.8	19.4	18.7	仓	25.0	GREEN	19.5	25.0	GREEN	21.5	22.7	
SCS08	Percentage of Returner Interviews completed for those with SCS Involvement	H R12	2M	96.9	97.1	97.2	100.0	100.0	100.0	96.6	Û	90.0	GREEN	100.0	90.0	GREEN	N/A	N/A	
SCS13	Percentage of children becoming subject to a child protection plan for the second or subsequent time	T R12	2M <	14.4	19.2	22.5	19.6	23.3	20.3	22.3	Û	20.0	GREEN	19.6	20.0	GREEN	22.5	22.1	
SCS18	Children in Care in same placement for the last two years (for those in care for two and a half years or more)	н м	s 🗸														64	N/A	
SCS19	Percentage of CIC Foster Care in KCC Foster Care/Rel & Friends placements (exc UASC)	н м	s 🗸														N/A	N/A	
SCS29	Average number of days between becoming a child in care and moving in with an adoptive family	L R12	2M <														372	418	
SCS34	Percentage of care leavers in education, employment or training (of those KCC is in touch with)	H R12	2M <														N/A	N/A	
SCS37	Percentage of Case File Audits graded good or outstanding	H R12	2M 🗸	78.3	73.9	73.9	74.1	74.1	77.3	77.3	\Leftrightarrow	80.0	AMBER	74.1	80.0	AMBER	N/A	N/A	
SCS40	Percentage of case holding posts filled by permanent qualified social workers	н м	s 🗸	86.9	83.1	79.2	79.2	71.5	63.8	63.8	\Leftrightarrow	85.0	RED	79.2	85.0	AMBER	N/A	N/A	
SCS42	Average caseloads in the CIC Teams	L M	S														N/A	N/A	
SCS43	Average caseloads in the CSWT Teams	L M	S	19.6	20.2	20.6	22.9	24.1	29.4	28.7	仓	18.0	RED	22.9	18.0	RED	N/A	N/A	
Maidstor	ne EHU			Dec-21	Jan-22	Feb-22	Mar-22	Apr-22	May-22	Jun-22									
EH72-F	Percentage of referrals to an Early Help Unit where a previous episode ended within 12 months	L R12	2M	21.8	21.5	21.5	21.1	20.3	21.2	21.4	Û	25.0	GREEN	21.1	25.0	GREEN	28	N/A	Yes
EH52-F	Percentage of EH Assessments completed in the given month, within 6 weeks of allocation	н м	S	97.3	97.6	98.2	97.2	96.2	95.6	94.7	Û	85.0	GREEN	97.2	80.0	GREEN	N/A	N/A	Yes
	Percentage of EH Unit Case Audits rated good or outstanding	H R12	2M	58.3	71.4	71.4	76.5	76.5	85.7	85.7	\Leftrightarrow	80.0	GREEN	76.5	80.0	AMBER	N/A	N/A	
EH16-F	Percentage of EH cases closed with outcomes achieved that come back to EH or CSWS in 3 mths $$	L R12	2M	11.4	11.2	11.7	11.7	12.3	12.7	13.3	Û	15.0	GREEN	11.7	15.0	GREEN	N/A	N/A	
	Average Caseload within EH Units (Families)	L M	s	16.3	17.6	19.4	19.8	17.9	16.0	16.4	Û	15.0	AMBER	19.8	15.0	RED	N/A	N/A	

Integra	ted Children's Services Quarterly Indicators - Maidstone	Polarity	Data Period	QPR	Qu	arterly Tre	nds	Latest Quarter	DOT	Target 2022-23	RAG	District Outturn 2021-22	Target 2021-22	RAG 2021-22	Benchmark	England & Wales as at May 2021	
					Q2 21-22	Q3 21-22	Q4 21-22	Q1 22-23							SN or SE		
CYPE8	Rate of proven re-offending by CYP	L	Q		35.3	29.3	30.0	30.8	Û			30.0	35.0	GREEN	38.3	37.8	

Note: This target is out of date and the indicator requires updating and therefore this will be refreshed once this work has been done by the County Youth Justice Board.

Directorate Scorecard - Maidstone District

Educati	on Monthly Indicators - Maidstone	Polarity	Data Fello	4		Monthly	/ Trends			Latest Month	DOT	Target 2021-22	RAG	District Outturn 2020-21	Target 2020-21	RAG 2020-21	Benchmark Group 2019- 20		Linked to SDP?
				Dec-21	Jan-22	Feb-22	Mar-22	Apr-22	May-22	Jun-22							SN or SE		
SEND20	Percentage of Education, Health and Care Plans (EHCPs) issued within 20 weeks	Н	S	16.7	25.0	57.1	45.5	35.5	23.8	50.0	仓	60	AMBER	72.7	60	GREEN	58.5	60.4	Yes
SISE71	Percentage of Year 12-13 age-group (16-17 year olds) not in education, employment or training (NEET) [seasonally impacted indicator]	L M	S	3.0	3.0	3.0	3.4	3.2	3.1	3.0	仓	2.3	AMBER	2.8	2.3	AMBER	2.4	2.7	Yes
CYPE1	Percentage of pupils being placed in independent or out-of-county special schools - Kent responsible EHCPs	L M	S	7.1	7.3	7.5	7.5	7.6	7.4	7.4	\$	9	GREEN	N/A	N/A	N/A	N/A	N/A	Yes
EH43	Number of pupils permanently excluded from the primary phase - all Year R to Year 6 pupils	L R1	2M	2	2	2	2	2	2	1	仓	N/A	N/A	2	N/A	N/A	N/A	N/A	Yes
EH44	Number of permanent exclusions from the secondary phase - all Year 7 to Year 14 pupils	L R1	2M	3	3	3	3	2	4	3	仓	N/A	N/A	2	N/A	N/A	N/A	N/A	Yes
CYPE6	Percentage of Children Missing Education cases, closed within 30 school days	H R1	2M	90.0	87.6	90.1	91.2	90.9	92.1	92.5	仓	90	GREEN	81.5	90	RED	N/A	N/A	
CYPE22	Percentage of CYP registered to EHE who receive an offer of a visit within 10 school days of them being brought to our attention	H R1	2M	94.8	94.4	93.7	93.9	94.2	94.5	93.8	Û	95	AMBER	90.4	95	AMBER	N/A	N/A	

Education	on Annual Indicators - Maidstone	Polarity	Data Perioc	QPR	Annual	Trends	Latest Year	Target 2020-21	RAG	DOT	Target 2021-22	Benchmark Group 2020-21	England 2020-21	Linked to SDP?
					2018-19	2019-20	2020-21					SN or SE		
EY2	Percentage of DWP and other identified eligible 2 year olds taking up a free early education place [seasonally impacted indicator]	Н	MS		69.3	66.4	58.2	70	RED	Û	70	N/A	N/A	
EY14	Percentage of pupils at EYFS achieving a Good Level of Development	Н	Α		72.9	N/A	N/A	76	N/A	N/A	76	N/A	N/A	Yes
EY15	Percentage of pupils at EYFS achieving a Good Level of Development - FSM gap	L	Α		22.1	N/A	N/A	19	N/A	N/A	19	N/A	N/A	Yes
SISE4	Percentage of pupils at KS2 achieving age-related expectations in Reading, writing & mathematics	Н	Α		66.0	N/A	N/A	70	N/A	N/A	70	N/A	N/A	
SISE16	Percentage of pupils at KS2 achieving age-related expectations in Reading, writing & mathematics - FSM gap	L	Α		23.1	N/A	N/A	20	N/A	N/A	20	N/A	N/A	Yes
SISE12	Average score at KS4 in Attainment 8	Н	Α		50.7	N/A	N/A	49.0	N/A	N/A	49.0	N/A	N/A	Yes
SISE19	Average score at KS4 in Attainment 8 - FSM gap	L	Α		18.2	N/A	N/A	12	N/A	N/A	12	N/A	N/A	Yes
CYPE23	Average point score per A Level entry at KS5 [School students only]	Н	Α		33.99	N/A	N/A	36	N/A	N/A	36	N/A	N/A	
CYPE24	Average point score per Applied General entry at KS5 [School students only]	Н	Α		28.38	N/A	N/A	31	N/A	N/A	31	N/A	N/A	
CYPE25	Average point score per Tech Level entry at KS5 [School students only]	Н	Α		35.76	N/A	N/A	34	N/A	N/A	34	N/A	N/A	
SEND10	Percentage of pupils with an Education, Health and Care Plan (EHCP) - Kent resident pupils	L	Α		3.6	3.9	4.5	3.0	RED	₽	3.0	3.9	3.7	Yes
CYPE2	Percentage of parents getting first preference of primary school	Н	Α		N/A	N/A	N/A	90	N/A	N/A	90	91.1	91.8	
CYPE3	Percentage of parents getting first preference of secondary school	Н	Α		N/A	N/A	N/A	77	N/A	N/A	77	79.5	81.1	
EH46	Percentage of pupils who are persistently absent from primary schools - all pupils based on 10% threshold	L	Α		9.2	N/A	7.7	8.7	GREEN	N/A	8.7	7.5	8.1	
EH47	Percentage of pupils who are persistently absent from secondary schools - all pupils based on 10% threshold	L	Α		13.1	N/A	8.0	14.5	GREEN	N/A	14.5	11.1	11.7	

Page 50

Directorate Scorecard - Sevenoaks District

Integrated Children's Services Monthly Indicators	Polarity	Data Period QPR			Monthly	/ Trends			Latest Month	DOT	Target 2022-23	RAG 2022-23	District Outturn 2021-22	Target 2021-22	RAG 2021-22	Benchmark Group 2020- 21	England 2020-21	Linked to SDP?
Sevenoaks North & Tonbridge and Malling CSWT			Dec-21	Jan-22	Feb-22	Mar-22	Apr-22	May-22	Jun-22							SN or SE		
SCS03 Percentage re-referrals to Children's Social Work Services within 12 months of a previous referral (R12M)	L	R12M	27.4	25.7	25.3	25.0	23.7	23.6	23.3	①	25.0	GREEN	25.0	25.0	GREEN	21.5	22.7	
SCS08 Percentage of Returner Interviews completed for those with SCS Involvement	Н	R12M	96.2	96.3	96.7	100.0	96.8	97.0	86.5	$\hat{\mathbb{T}}$	90.0	AMBER	100.0	90.0	GREEN	N/A	N/A	
SCS13 Percentage of children becoming subject to a child protection plan for the second or subsequent time	Т	R12M ✓	21.0	19.8	18.2	18.1	19.2	18.5	18.6	①	20.0	GREEN	18.1	20.0	GREEN	22.5	22.1	
SCS18 Children in Care in same placement for the last two years (for those in care for two and a half years or more)	Н	MS 🗸														64	N/A	
SCS19 Percentage of CIC Foster Care in KCC Foster Care/Rel & Friends placements (exc UASC)	Н	MS ✓														N/A	N/A	
SCS29 Average number of days between becoming a child in care and moving in with an adoptive family	L	R12M ✓														372	418	
SCS34 Percentage of care leavers in education, employment or training (of those KCC is in touch with)	Н	R12M ✓														N/A	N/A	
SCS37 Percentage of Case File Audits graded good or outstanding	н	R12M ✓	38.5	46.7	46.7	47.1	47.1	46.7	46.7	\Leftrightarrow	80.0	RED	47.1	80.0	RED	N/A	N/A	
SCS40 Percentage of case holding posts filled by permanent qualified social workers	Н	MS 🗸	68.0	64.0	56.0	48.0	44.0	48.0	40.0	Û	85.0	RED	48.0	85.0	RED	N/A	N/A	
SCS42 Average caseloads in the CIC Teams	L	MS														N/A	N/A	
SCS43 Average caseloads in the CSWT Teams	L	MS	23.1	25.9	28.7	28.2	33.4	30.0	31.1	Û	18.0	RED	28.2	18.0	RED	N/A	N/A	
Sevenoaks South & Tunbridge Wells CSWT			Dec-21	Jan-22	Feb-22	Mar-22	Apr-22	May-22	Jun-22									
SCS03 Percentage re-referrals to Children's Social Work Services within 12 months of a previous referral (R12M)	L	R12M	21.1	22.2	23.1	24.0	24.8	25.7	25.8	Û	25.0	AMBER	24.0	25.0	GREEN	21.5	22.7	
SCS08 Percentage of Returner Interviews completed for those with SCS Involvement	Н	R12M	100.0	100.0	92.3	93.8	94.1	89.5	75.0	Û	90.0	RED	93.8	90.0	GREEN	N/A	N/A	
SCS13 Percentage of children becoming subject to a child protection plan for the second or subsequent time	Т	R12M ✓	17.5	16.7	16.1	17.5	10.9	12.5	14.7	①	20.0	AMBER	17.5	20.0	GREEN	22.5	22.1	
SCS18 Children in Care in same placement for the last two years (for those in care for two and a half years or more)	Н	MS 🗸														64	N/A	
SCS19 Percentage of CIC Foster Care in KCC Foster Care/Rel & Friends placements (exc UASC)	Н	MS ✓														N/A	N/A	
SCS29 Average number of days between becoming a child in care and moving in with an adoptive family	L	R12M ✓														372	418	
SCS34 Percentage of care leavers in education, employment or training (of those KCC is in touch with)	Н	R12M ✓														N/A	N/A	
SCS37 Percentage of Case File Audits graded good or outstanding	Н	R12M ✓	73.7	60.0	60.0	58.3	58.3	60.0	60.0	\Leftrightarrow	80.0	RED	58.3	80.0	RED	N/A	N/A	
SCS40 Percentage of case holding posts filled by permanent qualified social workers	Н	MS ✓	83.0	85.1	85.1	90.1	80.1	96.1	96.1	⇔	85.0	GREEN	90.1	85.0	GREEN	N/A	N/A	
SCS42 Average caseloads in the CIC Teams	L	MS														N/A	N/A	
SCS43 Average caseloads in the CSWT Teams	L	MS	16.9	20.8	19.6	19.9	23.7	24.9	24.5	①	18.0	RED	19.9	18.0	AMBER	N/A	N/A	

Directorate Scorecard - Sevenoaks District

Integra	ted Children's Services Monthly Indicators	Polarity	Data Period	QPR			Monthly	y Trends			Latest Month	DOT	Target 2022-23	RAG 2022-23	District Outturn 2021-22	Target 2021-22	RAG 2021-22	Benchmark Group 2020- 21	England 2020-21	Linked to SDP?
Sevenoal	cs North & Tonbridge and Malling EHU				Dec-21	Jan-22	Feb-22	Mar-22	Apr-22	May-22	Jun-22									
EH72-F	Percentage of referrals to an Early Help Unit where a previous episode ended within 12 months	L	R12M		26.0	26.2	26.7	26.9	27.2	28.2	28.1	û	25.0	AMBER	26.9	25.0	AMBER	28	N/A	Yes
EH52-F	Percentage of EH Assessments completed in the given month, within 6 weeks of allocation	Н	MS		93.4	92.9	92.1	90.8	91.0	90.8	90.6	Û	85.0	GREEN	90.8	80.0	GREEN	N/A	N/A	Yes
	Percentage of EH Unit Case Audits rated good or outstanding	Н	R12M		75.0	80.0	80.0	77.8	77.8	80.0	80.0	\$	80.0	GREEN	77.8	80.0	AMBER	N/A	N/A	
EH16-F	Percentage of EH cases closed with outcomes achieved that come back to EH or CSWS in 3 mths $$	L	R12M		13.8	13.3	13.1	14.1	14.3	13.5	12.7	仓	15.0	GREEN	14.1	15.0	GREEN	N/A	N/A	
	Average Caseload within EH Units (Families)	L	MS		16.6	16.8	18.3	17.6	14.9	15.4	17.6	₽	15.0	AMBER	17.6	15.0	AMBER	N/A	N/A	
Sevenoal	ks South & Tunbridge Wells EHU				Dec-21	Jan-22	Feb-22	Mar-22	Apr-22	May-22	Jun-22									
EH72-F	Percentage of referrals to an Early Help Unit where a previous episode ended within 12 months	L	R12M		25.7	25.2	25.3	25.4	26.3	26.6	26.9	Û	25.0	AMBER	25.4	25.0	AMBER	28	N/A	Yes
EH52-F	Percentage of EH Assessments completed in the given month, within 6 weeks of allocation	Н	MS		90.0	90.7	89.3	88.3	87.7	87.6	88.0	仓	85.0	GREEN	88.3	80.0	GREEN	N/A	N/A	Yes
	Percentage of EH Unit Case Audits rated good or outstanding	Н	R12M		50.0	60.0	60.0	58.3	58.3	60.0	60.0	\$	80.0	RED	58.3	80.0	RED	N/A	N/A	
EH16-F	Percentage of EH cases closed with outcomes achieved that come back to EH or CSWS in 3 mths	L	R12M		16.9	16.7	15.6	15.7	14.9	14.5	15.2	Û	15.0	AMBER	15.7	15.0	AMBER	N/A	N/A	
	Average Caseload within EH Units (Families)	L	MS		14.9	16.3	16.7	15.7	15.9	23.9	22.1	仓	15.0	RED	15.7	15.0	AMBER	N/A	N/A	

Integra	ted Children's Services Quarterly Indicators - Sevenoaks	Polarity	Data Period	QPR	Qu	arterly Tre	nds	Latest Quarter	DOT	Target 2022-23	RAG	District Outturn 2021-22	Target 2021-22	RAG 2021-22	Benchmark Group as at May 2021	England & Wales as at May 2021	Linked to SDP?
					Q2 21-22	Q3 21-22	Q4 21-22	Q1 22-23							SN or SE		
CYPE8	Rate of proven re-offending by CYP	L	Q		44.4	52.0	54.2	62.5	Û			54.2	35.0	RED	38.3	37.8	

Note: This target is out of date and the indicator requires updating and therefore this will be refreshed once this work has been done by the County Youth Justice Board.

Directorate Scorecard - Sevenoaks District

Educat	on Monthly Indicators - Sevenoaks	Polarity	Data Period	QPR			Monthly	/ Trends			Latest Month	DOT	Target 2021-22	RAG	District Outturn 2020-21	Target 2020-21	RAG 2020-21	Benchmark Group 2019- 20	England 2019-20	Linked to SDP?
					Dec-21	Jan-22	Feb-22	Mar-22	Apr-22	May-22	Jun-22							SN or SE		
SEND20	Percentage of Education, Health and Care Plans (EHCPs) issued within 20 weeks	Н	MS		60.0	28.6	24.0	52.6	85.7	35.7	41.7	①	60	RED	13.8	60	RED	58.5	60.4	Yes
SISE71	Percentage of Year 12-13 age-group (16-17 year olds) not in education, employment or training (NEET) [seasonally impacted indicator]	L	MS		1.6	1.8	1.8	1.8	1.8	1.8	1.7	仓	2.4	GREEN	2.5	2.4	AMBER	2.4	2.7	Yes
CYPE1	Percentage of pupils being placed in independent or out-of-county special schools - Kent responsible EHCPs	L	MS		15.4	15.6	15.5	15.4	15.4	15.6	15.4	仓	9	RED	N/A	N/A	N/A	N/A	N/A	Yes
EH43	Number of pupils permanently excluded from the primary phase - all Year R to Year 6 pupils	L	R12M		1	1	1	1	1	1	1	\Leftrightarrow	N/A	N/A	0	N/A	N/A	N/A	N/A	Yes
EH44	Number of permanent exclusions from the secondary phase - all Year 7 to Year 14 pupils	L	R12M		1	1	1	1	1	1	1	\Leftrightarrow	N/A	N/A	1	N/A	N/A	N/A	N/A	Yes
CYPE6	Percentage of Children Missing Education cases, closed within 30 school days	Н	R12M		87.3	89.7	89.6	91.7	92.7	97.1	87.0	Û	90	RED	94.6	90	GREEN	N/A	N/A	
CYPE22	Percentage of CYP registered to EHE who receive an offer of a visit within 10 school days of them being brought to our attention	Н	R12M		89.8	89.4	87.4	85.7	86.1	87.0	91.2	仓	95	AMBER	92.1	95	AMBER	N/A	N/A	

Education	on Annual Indicators - Sevenoaks	Polarity	Data Period	QPR	Annual	l Trends	Latest Year	Target 2020-21	RAG	DOT	Target 2021-22	Benchmark Group 2020-21	England 2020-21	
					2018-19	2019-20	2020-21					SN or SE		
EY2	Percentage of DWP and other identified eligible 2 year olds taking up a free early education place [seasonally impacted indicator]	Н	MS		71.0	70.1	53.2	70	RED	Û	70	N/A	N/A	
EY14	Percentage of pupils at EYFS achieving a Good Level of Development	н	Α		76.8	N/A	N/A	76	N/A	N/A	76	N/A	N/A	Yes
EY15	Percentage of pupils at EYFS achieving a Good Level of Development - FSM gap	L	Α		19.1	N/A	N/A	19	N/A	N/A	19	N/A	N/A	Yes
SISE4	Percentage of pupils at KS2 achieving age-related expectations in Reading, writing & mathematics	Н	Α		73.1	N/A	N/A	70	N/A	N/A	70	N/A	N/A	
SISE16	Percentage of pupils at KS2 achieving age-related expectations in Reading, writing & mathematics - FSM gap	L	Α		18.4	N/A	N/A	20	N/A	N/A	20	N/A	N/A	Yes
SISE12	Average score at KS4 in Attainment 8	Н	Α		41.5	N/A	N/A	49.0	N/A	N/A	49.0	N/A	N/A	Yes
SISE19	Average score at KS4 in Attainment 8 - FSM gap	L	Α		12.1	N/A	N/A	12	N/A	N/A	12	N/A	N/A	Yes
CYPE23	Average point score per A Level entry at KS5 [School students only]	Н	Α		30.28	N/A	N/A	36	N/A	N/A	36	N/A	N/A	
CYPE24	Average point score per Applied General entry at KS5 [School students only]	Н	Α		29.59	N/A	N/A	31	N/A	N/A	31	N/A	N/A	
CYPE25	Average point score per Tech Level entry at KS5 [School students only]	н	Α		32.86	N/A	N/A	34	N/A	N/A	34	N/A	N/A	
SEND10	Percentage of pupils with an Education, Health and Care Plan (EHCP) - Kent resident pupils	L	Α		4.6	5.0	5.4	3.0	RED	Û	3.0	3.9	3.7	Yes
CYPE2	Percentage of parents getting first preference of primary school	Н	Α		N/A	N/A	N/A	90	N/A	N/A	90	91.1	91.8	
CYPE3	Percentage of parents getting first preference of secondary school	Н	Α		N/A	N/A	N/A	77	N/A	N/A	77	79.5	81.1	
EH46	Percentage of pupils who are persistently absent from primary schools - all pupils based on 10% threshold	L	Α		8.5	N/A	7.2	8.7	GREEN	N/A	8.7	7.5	8.1	
EH47	Percentage of pupils who are persistently absent from secondary schools - all pupils based on 10% threshold	L	Α		14.2	N/A	15.7	14.5	RED	N/A	14.5	11.1	11.7	

Page 53

Directorate Scorecard - Swale District

Page 54

Integra	ted Children's Services Monthly Indicators	Polarity	Data Period QPR			Monthly	Trends			Latest Month	DOT	Target 2022-23	RAG 2022-23	District Outturn 2021-22	Target 2021-22	RAG 2021-22	Benchmark Group 2020- 21	England 2020-21	Linked to SDP?
Swale C	entral CSWT			Dec-21	Jan-22	Feb-22	Mar-22	Apr-22	May-22	Jun-22							SN or SE		
SCS03	Percentage re-referrals to Children's Social Work Services within 12 months of a previous referral (R12M)	L	R12M	21.9	21.5	24.0	24.7	25.5	24.1	24.5	Û	25.0	GREEN	24.7	25.0	GREEN	21.5	22.7	
SCS08	Percentage of Returner Interviews completed for those with SCS Involvement	н	R12M	100.0	100.0	100.0	100.0	100.0	100.0	100.0	\Leftrightarrow	90.0	GREEN	100.0	90.0	GREEN	N/A	N/A	
SCS13	Percentage of children becoming subject to a child protection plan for the second or subsequent time	Т	R12M ✓	29.1	26.7	26.1	30.4	25.0	24.0	22.7	仓	20.0	AMBER	30.4	20.0	RED	22.5	22.1	
SCS18	Children in Care in same placement for the last two years (for those in care for two and a half years or more)	Н	MS 🗸														64	N/A	
SCS19	Percentage of CIC Foster Care in KCC Foster Care/Rel & Friends placements (exc UASC)	н	MS 🗸														N/A	N/A	
SCS29	Average number of days between becoming a child in care and moving in with an adoptive family	L	R12M ✓														372	418	
SCS34	Percentage of care leavers in education, employment or training (of those KCC is in touch with)	Н	R12M ✓														N/A	N/A	
SCS37	Percentage of Case File Audits graded good or outstanding	Н	R12M ✓	75.0	73.3	73.3	72.2	72.2	73.3	73.3	\Leftrightarrow	80.0	AMBER	72.2	80.0	AMBER	N/A	N/A	
SCS40	Percentage of case holding posts filled by permanent qualified social workers	Н	MS 🗸	89.9	89.9	89.9	84.3	78.7	78.7	69.1	Û	85.0	RED	84.3	85.0	AMBER	N/A	N/A	
SCS42	Average caseloads in the CIC Teams	L	MS														N/A	N/A	
SCS43	Average caseloads in the CSWT Teams	L	MS	22.3	21.7	22.2	26.7	28.1	23.8	25.4	Û	18.0	RED	26.7	18.0	RED	N/A	N/A	
Swale Is	land & Rural CSWT			Dec-21	Jan-22	Feb-22	Mar-22	Apr-22	May-22	Jun-22									
SCS03	Percentage re-referrals to Children's Social Work Services within 12 months of a previous referral (R12M)	L	R12M	25.0	25.5	23.5	24.2	25.5	24.9	26.2	Û	25.0	AMBER	24.2	25.0	GREEN	21.5	22.7	
SCS08	Percentage of Returner Interviews completed for those with SCS Involvement	н	R12M	100.0	100.0	100.0	100.0	100.0	100.0	86.7	Û	90.0	AMBER	100.0	90.0	GREEN	N/A	N/A	1
SCS13	Percentage of children becoming subject to a child protection plan for the second or subsequent time	Т	R12M ✓	13.3	11.7	11.0	8.0	10.0	14.5	17.6	û	20.0	GREEN	8.0	20.0	RED	22.5	22.1	
SCS18	Children in Care in same placement for the last two years (for those in care for two and a half years or more)	Н	MS 🗸														64	N/A	
SCS19	Percentage of CIC Foster Care in KCC Foster Care/Rel & Friends placements (exc UASC)	н	MS 🗸														N/A	N/A	1
SCS29	Average number of days between becoming a child in care and moving in with an adoptive family	L	R12M ✓														372	418	
SCS34	Percentage of care leavers in education, employment or training (of those KCC is in touch with)	Н	R12M ✓														N/A	N/A	
SCS37	Percentage of Case File Audits graded good or outstanding	Н	R12M ✓	85.7	86.7	86.7	83.3	83.3	80.0	80.0		80.0	GREEN	83.3	80.0	GREEN	N/A	N/A	
SCS40	Percentage of case holding posts filled by permanent qualified social workers	Н	MS 🗸	89.3	77.4	77.4	83.3	83.3	83.3	88.6	仓	85.0	GREEN	83.3	85.0	AMBER	N/A	N/A	
SCS42	Average caseloads in the CIC Teams	L	MS														N/A	N/A	
SCS43	Average caseloads in the CSWT Teams	L	MS	20.1	22.5	22.3	21.9	20.2	22.4	22.3	仓	18.0	RED	21.9	18.0	AMBER	N/A	N/A	

Directorate Scorecard - Swale District

Integ	rated Children's Services Monthly Indicators	Polarity	Data Period	QPR			Monthly	y Trends			Latest Month	DOT	Target 2022-23	RAG 2022-23	District Outturn 2021-22	Target 2021-22	RAG 2021-22		England 2020-21	
Swale	EHU				Dec-21	Jan-22	Feb-22	Mar-22	Apr-22	May-22	Jun-22							SN or SE		
EH72-	Percentage of referrals to an Early Help Unit where a previous episode ended within 12 months	L F	12M		24.5	24.3	24.6	24.1	23.9	23.2	23.6	Û	25.0	GREEN	24.1	25.0	GREEN	28	N/A	Yes
EH52-	Percentage of EH Assessments completed in the given month, within 6 weeks of allocation	Н	MS		74.7	71.2	68.7	68.0	65.3	62.3	60.8	Û	85.0	RED	68.0	80.0	RED	N/A	N/A	Yes
	Percentage of EH Unit Case Audits rated good or outstanding	Н	12M		77.8	75.0	75.0	70.0	70.0	62.5	62.5	\$	80.0	RED	70.0	80.0	AMBER	N/A	N/A	
EH16-	Percentage of EH cases closed with outcomes achieved that come back to EH or CSWS in 3 mths	L F	.12M		12.6	12.6	12.1	12.5	13.1	13.0	13.6	₽	15.0	GREEN	12.5	15.0	GREEN	N/A	N/A	
	Average Caseload within EH Units (Families)	L	MS		16.5	16.4	17.1	19.2	18.0	16.5	16.6	Û	15.0	AMBER	19.2	15.0	RED	N/A	N/A	

Inte	grated Children's Services Quarterly Indicators - Swale	Polarity	Data Period	QPR	Qu	arterly Tre	nds	Latest Quarter	DOT	Target 2022-23	RAG	District Outturn 2021-22	Target 2021-22	RAG 2021-22	Benchmark	England & Wales as at May 2021	
					Q2 21-22	Q3 21-22	Q4 21-22	Q1 22-23							SN or SE		
CYP	Rate of proven re-offending by CYP	L	Q		34.5	47.8	42.1	46.7	仓			42.1	35.0	RED	38.3	37.8	

Note: This target is out of date and the indicator requires updating and therefore this will be refreshed once this work has been done by the County Youth Justice Board.

Directorate Scorecard - Swale District

Educati	on Monthly Indicators - Swale	Polarity	Data Period	QPR			Monthly	/ Trends			Latest Month	DOT	Target 2021-22	RAG	District Outturn 2020-21	Target 2020-21	RAG 2020-21	Benchmark Group 2019- 20	England 2019-20	
					Dec-21	Jan-22	Feb-22	Mar-22	Apr-22	May-22	Jun-22							SN or SE		
SEND20	Percentage of Education, Health and Care Plans (EHCPs) issued within 20 weeks	Н	MS		25.9	46.7	33.3	50.0	26.1	9.3	13.2	①	60	RED	37.9	60	RED	58.5	60.4	Yes
SISE71	Percentage of Year 12-13 age-group (16-17 year olds) not in education, employment or training (NEET) [seasonally impacted indicator]	L	MS		3.4	3.7	3.7	4.0	4.4	4.1	4.1	\$	3.6	AMBER	3.1	3.6	GREEN	2.4	2.7	Yes
CYPE1	Percentage of pupils being placed in independent or out-of-county special schools - Kent responsible EHCPs	L	MS		11.9	11.9	12.0	12.0	12.1	11.9	11.7	仓	9	RED	N/A	N/A	N/A	N/A	N/A	Yes
EH43	Number of pupils permanently excluded from the primary phase - all Year R to Year 6 pupils	L	R12M		1	1	1	1	1	1	1	\$	N/A	N/A	1	N/A	N/A	N/A	N/A	Yes
EH44	Number of permanent exclusions from the secondary phase - all Year 7 to Year 14 pupils	L	R12M		1	1	2	3	3	5	5	\$	N/A	N/A	0	N/A	N/A	N/A	N/A	Yes
CYPE6	Percentage of Children Missing Education cases, closed within 30 school days	н	R12M		89.1	88.9	86.4	87.4	87.4	89.0	85.5	Û	90	RED	85.9	90	RED	N/A	N/A	
CYPE22	Percentage of CYP registered to EHE who receive an offer of a visit within 10 school days of them being brought to our attention	н	R12M		99.0	99.1	99.1	99.0	99.1	98.6	98.7	①	95	GREEN	100.0	95	GREEN	N/A	N/A	

24.2

14.5

18.8

14.5

11.1

11.7

Educatio	on Annual Indicators - Swale	Pola	Data F	JQ.	Annua	Trends	Year	2020-21	KAG	DOT	2021-22	2020-21	2020-21	to SDP?
					2018-19	2019-20	2020-21					SN or SE		
EY2	Percentage of DWP and other identified eligible 2 year olds taking up a free early education place [seasonally impacted indicator]	Н	MS		72.1	67.0	68.0	70	AMBER	Û	70	N/A	N/A	
EY14	Percentage of pupils at EYFS achieving a Good Level of Development	н	Α		74.2	N/A	N/A	76	N/A	N/A	76	N/A	N/A	Yes
EY15	Percentage of pupils at EYFS achieving a Good Level of Development - FSM gap	L	Α		15.9	N/A	N/A	19	N/A	N/A	19	N/A	N/A	Yes
SISE4	Percentage of pupils at KS2 achieving age-related expectations in Reading, writing & mathematics	Н	Α		67.0	N/A	N/A	70	N/A	N/A	70	N/A	N/A	
SISE16	Percentage of pupils at KS2 achieving age-related expectations in Reading, writing & mathematics - FSM gap	L	Α		28.5	N/A	N/A	20	N/A	N/A	20	N/A	N/A	Yes
SISE12	Average score at KS4 in Attainment 8	Н	Α		42.1	N/A	N/A	49.0	N/A	N/A	49.0	N/A	N/A	Yes
SISE19	Average score at KS4 in Attainment 8 - FSM gap	L	Α		16.0	N/A	N/A	12	N/A	N/A	12	N/A	N/A	Yes
CYPE23	Average point score per A Level entry at KS5 [School students only]	Н	Α		30.68	N/A	N/A	36	N/A	N/A	36	N/A	N/A	
CYPE24	Average point score per Applied General entry at KS5 [School students only]	Н	Α		28.59	N/A	N/A	31	N/A	N/A	31	N/A	N/A	
CYPE25	Average point score per Tech Level entry at KS5 [School students only]	Н	Α		29.94	N/A	N/A	34	N/A	N/A	34	N/A	N/A	
SEND10	Percentage of pupils with an Education, Health and Care Plan (EHCP) - Kent resident pupils	L	Α		3.5	4.0	4.4	3.0	RED	Û	3.0	3.9	3.7	Yes
CYPE2	Percentage of parents getting first preference of primary school	Н	Α		N/A	N/A	N/A	90	N/A	N/A	90	91.1	91.8	
CYPE3	Percentage of parents getting first preference of secondary school	Н	Α		N/A	N/A	N/A	77	N/A	N/A	77	79.5	81.1	
EH46	Percentage of pupils who are persistently absent from primary schools - all pupils based on 10% threshold	L	Α		10.9	N/A	12.0	8.7	RED	N/A	8.7	7.5	8.1	

Page 56

Page 26

based on 10% threshold

Percentage of pupils who are persistently absent from secondary schools - all pupils

Directorate Scorecard - Thanet District

Page 57

Integra	ed Children's Services Monthly Indicators	Polarity Data Period	QPR			Monthly	r Trends			Latest Month	DOT	Target 2022-23	RAG 2022-23	District Outturn 2021-22	Target 2021-22	RAG 2021-22	Benchmark Group 2020- 21	England 2020-21	Linked to SDP?
Thanet M	argate CSWT			Dec-21	Jan-22	Feb-22	Mar-22	Apr-22	May-22	Jun-22							SN or SE		
SCS03	Percentage re-referrals to Children's Social Work Services within 12 months of a previous referral (R12M)	L R12M		28.0	26.6	25.5	25.5	24.1	23.7	22.8	①	25.0	GREEN	25.5	25.0	AMBER	21.5	22.7	
SCS08	Percentage of Returner Interviews completed for those with SCS Involvement	H R12M		100.0	100.0	100.0	100.0	100.0	100.0	100.0	\Leftrightarrow	90.0	GREEN	100.0	90.0	GREEN	N/A	N/A	
SCS13	Percentage of children becoming subject to a child protection plan for the second or subsequent time	T R12M	✓	16.2	15.5	14.9	10.1	9.9	13.9	21.4	仓	20.0	GREEN	10.1	20.0	RED	22.5	22.1	
SCS18	Children in Care in same placement for the last two years (for those in care for two and a half years or more)	H MS	✓														64	N/A	
SCS19	Percentage of CIC Foster Care in KCC Foster Care/Rel & Friends placements (exc UASC)	H MS	~														N/A	N/A	
SCS29	Average number of days between becoming a child in care and moving in with an adoptive family	L R12M	✓														372	418	
SCS34	Percentage of care leavers in education, employment or training (of those KCC is in touch with)	H R12M	✓														N/A	N/A	
SCS37	Percentage of Case File Audits graded good or outstanding	H R12M	~	84.6	71.4	71.4	76.5	76.5	80.0	80.0	\Leftrightarrow	80.0	GREEN	76.5	80.0	AMBER	N/A	N/A	
SCS40	Percentage of case holding posts filled by permanent qualified social workers	H MS	✓	84.4	84.4	80.2	64.4	60.1	65.4	70.6	仓	85.0	RED	64.4	85.0	RED	N/A	N/A	
SCS42	Average caseloads in the CIC Teams	L MS															N/A	N/A	
SCS43	Average caseloads in the CSWT Teams	L MS		23.3	24.5	24.3	33.9	37.0	28.1	26.6	仓	18.0	RED	33.9	18.0	RED	N/A	N/A	
Thanet R	amsgate CSWT			Dec-21	Jan-22	Feb-22	Mar-22	Apr-22	May-22	Jun-22									
SCS03	Percentage re-referrals to Children's Social Work Services within 12 months of a previous referral (R12M)	L R12M		24.7	25.4	25.2	23.9	22.5	21.5	20.5	①	25.0	GREEN	23.9	25.0	GREEN	21.5	22.7	
SCS08	Percentage of Returner Interviews completed for those with SCS Involvement	H R12M		100.0	100.0	100.0	100.0	100.0	100.0	100.0	\Leftrightarrow	90.0	GREEN	100.0	90.0	GREEN	N/A	N/A	
SCS13	Percentage of children becoming subject to a child protection plan for the second or subsequent time	T R12M	✓	26.9	26.0	30.7	30.1	32.1	25.3	28.1	Û	20.0	RED	30.1	20.0	RED	22.5	22.1	
SCS18	Children in Care in same placement for the last two years (for those in care for two and a half years or more)	H MS	✓														64	N/A	
SCS19	Percentage of CIC Foster Care in KCC Foster Care/Rel & Friends placements (exc UASC)	H MS															N/A	N/A	
SCS29	Average number of days between becoming a child in care and moving in with an adoptive family	L R12M	✓														372	418	
SCS34	Percentage of care leavers in education, employment or training (of those KCC is in touch with)	H R12M	~														N/A	N/A	
SCS37	Percentage of Case File Audits graded good or outstanding	H R12M	~	83.3	84.6	84.6	86.7	86.7	84.6	84.6		80.0	GREEN	86.7	80.0	GREEN	N/A	N/A	
SCS40	Percentage of case holding posts filled by permanent qualified social workers	H MS	~	80.1	80.1	76.9	76.9	66.4	66.4	66.4		85.0	RED	76.9	85.0	AMBER	N/A	N/A	
SCS42	Average caseloads in the CIC Teams	L MS															N/A	N/A	
SCS43	Average caseloads in the CSWT Teams	L MS		24.6	25.3	25.2	28.7	35.3	24.9	24.7	仓	18.0	RED	28.7	18.0	RED	N/A	N/A	

Directorate Scorecard - Thanet District

Integra	ted Children's Services Monthly Indicators	Polarity	Data Period OPR	,		Monthly	/ Trends			Latest Month	DOT	Target 2022-23	RAG 2022-23	District Outturn 2021-22	Target 2021-22	RAG 2021-22	Benchmark Group 2020- 21	England 2020-21	Linked to SDP?
Thanet M	largate EHU			Dec-21	Jan-22	Feb-22	Mar-22	Apr-22	May-22	Jun-22							SN or SE		
EH72-F	Percentage of referrals to an Early Help Unit where a previous episode ended within 12 months	L	R12M	29.1	27.2	26.4	25.5	24.9	25.9	26.5	Û	25.0	AMBER	25.5	25.0	AMBER	28	N/A	Yes
EH52-F	Percentage of EH Assessments completed in the given month, within 6 weeks of allocation	Н	MS	83.5	82.1	82.3	83.2	82.5	82.1	82.0	Û	85.0	AMBER	83.2	80.0	GREEN	N/A	N/A	Yes
	Percentage of EH Unit Case Audits rated good or outstanding	Н	R12M	77.8	77.8	77.8	81.8	81.8	88.9	88.9	\$	80.0	GREEN	81.8	80.0	GREEN	N/A	N/A	
EH16-F	Percentage of EH cases closed with outcomes achieved that come back to EH or CSWS in 3 mths $$	L	R12M	13.9	14.8	15.9	16.5	16.4	16.7	16.5	仓	15.0	AMBER	16.5	15.0	AMBER	N/A	N/A	
	Average Caseload within EH Units (Families)	L	MS	14.4	14.9	15.8	14.6	15.4	14.1	13.5	①	15.0	GREEN	14.6	15.0	GREEN	N/A	N/A	
Thanet R	lamsgate EHU			Dec-21	Jan-22	Feb-22	Mar-22	Apr-22	May-22	Jun-22									
EH72-F	Percentage of referrals to an Early Help Unit where a previous episode ended within 12 months	L	R12M	25.2	24.4	23.6	22.6	22.3	22.7	23.8	Û	25.0	GREEN	22.6	25.0	GREEN	28	N/A	Yes
EH52-F	Percentage of EH Assessments completed in the given month, within 6 weeks of allocation	Н	MS	85.6	86.8	88.3	90.7	90.5	90.6	90.9	仓	85.0	GREEN	90.7	80.0	GREEN	N/A	N/A	Yes
	Percentage of EH Unit Case Audits rated good or outstanding	н	R12M	100.0	90.0	90.0	91.7	91.7	90.0	90.0	\Leftrightarrow	80.0	GREEN	91.7	80.0	GREEN	N/A	N/A	
EH16-F	Percentage of EH cases closed with outcomes achieved that come back to EH or CSWS in 3 mths $$	L	R12M	16.0	16.3	15.8	15.5	15.0	14.3	13.8	仓	15.0	GREEN	15.5	15.0	AMBER	N/A	N/A	
	Average Caseload within EH Units (Families)	L	MS	12.6	12.3	12.6	11.3	10.2	10.4	12.5	Û	15.0	GREEN	11.3	15.0	GREEN	N/A	N/A	

Integra	sted Children's Services Quarterly Indicators - Thanet	Polarity	Data Period	QPR	Qu	arterly Tre	nds	Latest Quarter	DOT	Target 2022-23	RAG	District Outturn 2021-22	Target 2021-22	RAG 2021-22	Group as at	waies as	Linked to SDP?
					Q2 21-22	Q3 21-22	Q4 21-22	Q1 22-23							SN or SE		
CYPE8	Rate of proven re-offending by CYP	L	Q		26.8	32.7	28.6	31.1	企			28.6	35.0	GREEN	38.3	37.8	

Note: This target is out of date and the indicator requires updating and therefore this will be refreshed once this work has been done by the County Youth Justice Board.

Directorate Scorecard - Thanet District

Educati	ion Monthly Indicators - Thanet	Polarity	Data Period	QPR			Monthly	r Trends			Latest Month	DOT	Target 2021-22	RAG	District Outturn 2020-21	Target 2020-21	RAG 2020-21	Benchmark Group 2019- 20	England 2019-20	Linked to SDP?
					Dec-21	Jan-22	Feb-22	Mar-22	Apr-22	May-22	Jun-22							SN or SE		
SEND20	Percentage of Education, Health and Care Plans (EHCPs) issued within 20 weeks	Н	MS		21.4	63.6	78.1	75.7	42.9	44.4	60.5	仓	60	GREEN	43.8	60	RED	58.5	60.4	Yes
SISE71	Percentage of Year 12-13 age-group (16-17 year olds) not in education, employment or training (NEET) [seasonally impacted indicator]	L	MS		3.8	4.2	4.1	4.9	5.1	5.0	5.1	Û	4.0	RED	3.7	4.0	GREEN	2.4	2.7	Yes
CYPE1	Percentage of pupils being placed in independent or out-of-county special schools - Kent responsible EHCPs	L	MS		12.2	12.3	12.2	12.1	12.0	11.7	11.6	仓	9	RED	N/A	N/A	N/A	N/A	N/A	Yes
EH43	Number of pupils permanently excluded from the primary phase - all Year R to Year 6 pupils	L	R12M		1	1	1	1	1	1	1	♦	N/A	N/A	0	N/A	N/A	N/A	N/A	Yes
EH44	Number of permanent exclusions from the secondary phase - all Year 7 to Year 14 pupils	L	R12M		0	0	1	1	1	1	1	♦	N/A	N/A	0	N/A	N/A	N/A	N/A	Yes
CYPE6	Percentage of Children Missing Education cases, closed within 30 school days	Н	R12M		86.5	87.0	86.6	83.7	83.9	85.2	78.7	Û	90	RED	86.2	90	RED	N/A	N/A	
CYPE22	Percentage of CYP registered to EHE who receive an offer of a visit within 10 school days of them being brought to our attention	Н	R12M		95.4	95.5	94.2	93.6	92.4	92.1	87.4	Û	95	AMBER	85.8	95	AMBER	N/A	N/A	

Education	on Annual Indicators - Thanet	Polarity	Data Period	QPR	Annua	l Trends	Latest Year	Target 2020-21	RAG	DOT	Target 2021-22	Benchmark Group 2020-21	England 2020-21	Linked to SDP?
					2018-19	2019-20	2020-21					SN or SE		
EY2	Percentage of DWP and other identified eligible 2 year olds taking up a free early education place [seasonally impacted indicator]	Н	MS		75.2	72.0	68.5	70	AMBER	Û	70	N/A	N/A	
EY14	Percentage of pupils at EYFS achieving a Good Level of Development	н	Α		64.9	N/A	N/A	76	N/A	N/A	76	N/A	N/A	Yes
EY15	Percentage of pupils at EYFS achieving a Good Level of Development - FSM gap	L	Α		24.7	N/A	N/A	19	N/A	N/A	19	N/A	N/A	Yes
SISE4	Percentage of pupils at KS2 achieving age-related expectations in Reading, writing & mathematics	Н	Α		61.5	N/A	N/A	70	N/A	N/A	70	N/A	N/A	
SISE16	Percentage of pupils at KS2 achieving age-related expectations in Reading, writing & mathematics - FSM gap	L	Α		14.5	N/A	N/A	20	N/A	N/A	20	N/A	N/A	Yes
SISE12	Average score at KS4 in Attainment 8	Н	Α		40.7	N/A	N/A	49.0	N/A	N/A	49.0	N/A	N/A	Yes
SISE19	Average score at KS4 in Attainment 8 - FSM gap	L	Α		14.2	N/A	N/A	12	N/A	N/A	12	N/A	N/A	Yes
CYPE23	Average point score per A Level entry at KS5 [School students only]	Н	Α		25.77	N/A	N/A	36	N/A	N/A	36	N/A	N/A	
CYPE24	Average point score per Applied General entry at KS5 [School students only]	Н	Α		25.87	N/A	N/A	31	N/A	N/A	31	N/A	N/A	
CYPE25	Average point score per Tech Level entry at KS5 [School students only]	Н	Α		25.96	N/A	N/A	34	N/A	N/A	34	N/A	N/A	
SEND10	Percentage of pupils with an Education, Health and Care Plan (EHCP) - Kent resident pupils	L	Α		4.3	4.7	5.1	3.0	RED	Û	3.0	3.9	3.7	Yes
CYPE2	Percentage of parents getting first preference of primary school	Н	Α		N/A	N/A	N/A	90	N/A	N/A	90	91.1	91.8	
CYPE3	Percentage of parents getting first preference of secondary school	Н	Α		N/A	N/A	N/A	77	N/A	N/A	77	79.5	81.1	
EH46	Percentage of pupils who are persistently absent from primary schools - all pupils based on 10% threshold	L	Α		10.5	N/A	15.3	8.7	RED	N/A	8.7	7.5	8.1	
EH47	Percentage of pupils who are persistently absent from secondary schools - all pupils based on 10% threshold	L	Α		15.2	N/A	14.5	14.5	GREEN	N/A	14.5	11.1	11.7	

Page 59

Page 60

Directorate Scorecard - Tonbridge and Malling District

Integra	sted Children's Services Monthly Indicators	Polarity Data Period	OPR	,		Monthl	y Trends			Latest Month	DOT	Target 2022-23	RAG 2022-23	District Outturn 2021-22	Target 2021-22	RAG 2021-22	Benchmark Group 2020- 21	England 2020-21	
Sevenoa	ks North & Tonbridge and Malling CSWT			Dec-21	Jan-22	Feb-22	Mar-22	Apr-22	May-22	Jun-22							SN or SE		
SCS03	Percentage re-referrals to Children's Social Work Services within 12 months of a previous referral (R12M)	L R12	2M	27.4	25.7	25.3	25.0	23.7	23.6	23.3	仓	25.0	GREEN	25.0	25.0	GREEN	21.5	22.7	
SCS08	Percentage of Returner Interviews completed for those with SCS Involvement	H R12	2M	96.2	96.3	96.7	100.0	96.8	97.0	86.5	Û	90.0	AMBER	100.0	90.0	GREEN	N/A	N/A	
SCS13	Percentage of children becoming subject to a child protection plan for the second or subsequent time	T R12	2M 🗸	21.0	19.8	18.2	18.1	19.2	18.5	18.6	仓	20.0	GREEN	18.1	20.0	GREEN	22.5	22.1	
SCS18	Children in Care in same placement for the last two years (for those in care for two and a half years or more)	н м	s 🗸														64	N/A	
SCS19	Percentage of CIC Foster Care in KCC Foster Care/Rel & Friends placements (exc UASC)	н м	s 🗸														N/A	N/A	
SCS29	Average number of days between becoming a child in care and moving in with an adoptive family	L R12	2M 🗸														372	418	
SCS34	Percentage of care leavers in education, employment or training (of those KCC is in touch with)	H R12	2M 🗸														N/A	N/A	
SCS37	Percentage of Case File Audits graded good or outstanding	H R12	2M 🗸	38.5	46.7	46.7	47.1	47.1	46.7	46.7	⇔	80.0	RED	47.1	80.0	RED	N/A	N/A	
SCS40	Percentage of case holding posts filled by permanent qualified social workers	н м	s 🗸	68.0	64.0	56.0	48.0	44.0	48.0	40.0	Û	85.0	RED	48.0	85.0	RED	N/A	N/A	
SCS42	Average caseloads in the CIC Teams	L M	S														N/A	N/A	
SCS43	Average caseloads in the CSWT Teams	L M	S	23.1	25.9	28.7	28.2	33.4	30.0	31.1	Û	18.0	RED	28.2	18.0	RED	N/A	N/A	
Sevenoa	ks North & Tonbridge and Malling EHU			Dec-21	Jan-22	Feb-22	Mar-22	Apr-22	May-22	Jun-22									
EH72-F	Percentage of referrals to an Early Help Unit where a previous episode ended within 12 months	L R12	2M	26.0	26.2	26.7	26.9	27.2	28.2	28.1	仓	25.0	AMBER	26.9	25.0	AMBER	28	N/A	Yes
EH52-F	Percentage of EH Assessments completed in the given month, within 6 weeks of allocation	н м	S	93.4	92.9	92.1	90.8	91.0	90.8	90.6	Û	85.0	GREEN	90.8	80.0	GREEN	N/A	N/A	Yes
	Percentage of EH Unit Case Audits rated good or outstanding	H R12	2M	75.0	80.0	80.0	77.8	77.8	80.0	80.0	⇔	80.0	GREEN	77.8	80.0	AMBER	N/A	N/A	
EH16-F	Percentage of EH cases closed with outcomes achieved that come back to EH or CSWS in 3 mths	L R12	2M	13.8	13.3	13.1	14.1	14.3	13.5	12.7	仓	15.0	GREEN	14.1	15.0	GREEN	N/A	N/A	
	Average Caseload within EH Units (Families)	L M	S	16.6	16.8	18.3	17.6	14.9	15.4	17.6	Û	15.0	AMBER	17.6	15.0	AMBER	N/A	N/A	

Integra	ted Children's Services Quarterly Indicators - Tonbridge and Malling	Polarity	Data Period	QPR	Qu	arterly Tre	nds	Latest Quarter	DOT	Target 2022-23	RAG	District Outturn 2021-22	Target 2021-22	RAG 2021-22	Benchmark	England & Wales as at May 2021	
					Q2 21-22	Q3 21-22	Q4 21-22	Q1 22-23							SN or SE		
CYPE8	Rate of proven re-offending by CYP	L	Q		17.4	20.0	15.8	22.2	Û			15.8	35.0	GREEN	38.3	37.8	

Note: This target is out of date and the indicator requires updating and therefore this will be refreshed once this work has been done by the County Youth Justice Board.

Directorate Scorecard - Tonbridge and Malling District

Educati	on Monthly Indicators - Tonbridge and Malling	Polarity	Data Period	QPR			Monthly	/ Trends			Latest Month	DOT	Target 2021-22	RAG	District Outturn 2020-21	Target 2020-21	RAG 2020-21	Benchmark Group 2019- 20		Linked to SDP?
					Dec-21	Jan-22	Feb-22	Mar-22	Apr-22	May-22	Jun-22							SN or SE		
SEND20	Percentage of Education, Health and Care Plans (EHCPs) issued within 20 weeks	Н	MS		62.5	50.0	69.2	50.0	36.4	20.8	14.3	Û	60	RED	53.3	60	AMBER	58.5	60.4	Yes
SISE71	Percentage of Year 12-13 age-group (16-17 year olds) not in education, employment or training (NEET) [seasonally impacted indicator]	L	MS		2.5	2.7	3.1	2.9	2.5	2.3	2.5	Û	2.5	GREEN	2.8	2.5	AMBER	2.4	2.7	Yes
CYPE1	Percentage of pupils being placed in independent or out-of-county special schools - Kent responsible EHCPs	L	MS		8.6	8.8	8.8	8.7	8.6	8.4	8.3	仓	9	GREEN	N/A	N/A	N/A	N/A	N/A	Yes
EH43	Number of pupils permanently excluded from the primary phase - all Year R to Year 6 pupils	L	R12M		0	0	1	0	0	2	2	\$	N/A	N/A	0	N/A	N/A	N/A	N/A	Yes
EH44	Number of permanent exclusions from the secondary phase - all Year 7 to Year 14 pupils	L	R12M		4	5	8	9	11	11	11	\$	N/A	N/A	2	N/A	N/A	N/A	N/A	Yes
CYPE6	Percentage of Children Missing Education cases, closed within 30 school days	Н	R12M		88.2	85.9	86.8	91.7	92.5	96.6	95.0	Û	90	GREEN	90.4	90	GREEN	N/A	N/A	
CYPE22	Percentage of CYP registered to EHE who receive an offer of a visit within 10 school days of them being brought to our attention	Н	R12M		81.1	72.8	60.8	58.8	54.3	55.8	56.0	仓	95	RED	89.0	95	AMBER	N/A	N/A	

Education	on Annual Indicators - Tonbridge and Malling	Polarity	Data Period	QPR	Annual	l Trends	Latest Year	Target 2020-21	RAG	DOT	Target 2021-22	Benchmark Group 2020-21	England 2020-21	
					2018-19	2019-20	2020-21					SN or SE		
EY2	Percentage of DWP and other identified eligible 2 year olds taking up a free early education place [seasonally impacted indicator]	Н	MS		76.6	70.8	61.6	70	RED	Û	70	N/A	N/A	
EY14	Percentage of pupils at EYFS achieving a Good Level of Development	Н	Α		77.6	N/A	N/A	76	N/A	N/A	76	N/A	N/A	Yes
EY15	Percentage of pupils at EYFS achieving a Good Level of Development - FSM gap	L	Α		31.7	N/A	N/A	19	N/A	N/A	19	N/A	N/A	Yes
SISE4	Percentage of pupils at KS2 achieving age-related expectations in Reading, writing & mathematics	Н	Α		71.0	N/A	N/A	70	N/A	N/A	70	N/A	N/A	
SISE16	Percentage of pupils at KS2 achieving age-related expectations in Reading, writing & mathematics - FSM gap	L	Α		26.5	N/A	N/A	20	N/A	N/A	20	N/A	N/A	Yes
SISE12	Average score at KS4 in Attainment 8	Н	Α		51.3	N/A	N/A	49.0	N/A	N/A	49.0	N/A	N/A	Yes
SISE19	Average score at KS4 in Attainment 8 - FSM gap	L	Α		22.5	N/A	N/A	12	N/A	N/A	12	N/A	N/A	Yes
CYPE23	Average point score per A Level entry at KS5 [School students only]	Н	Α		39.49	N/A	N/A	36	N/A	N/A	36	N/A	N/A	
CYPE24	Average point score per Applied General entry at KS5 [School students only]	Н	Α		30.21	N/A	N/A	31	N/A	N/A	31	N/A	N/A	
CYPE25	Average point score per Tech Level entry at KS5 [School students only]	Н	Α		33.55	N/A	N/A	34	N/A	N/A	34	N/A	N/A	
SEND10	Percentage of pupils with an Education, Health and Care Plan (EHCP) - Kent resident pupils	L	Α		3.3	3.6	3.9	3.0	RED	₽	3.0	3.9	3.7	Yes
CYPE2	Percentage of parents getting first preference of primary school	Н	Α		N/A	N/A	N/A	90	N/A	N/A	90	91.1	91.8	
CYPE3	Percentage of parents getting first preference of secondary school	Н	Α		N/A	N/A	N/A	77	N/A	N/A	77	79.5	81.1	
EH46	Percentage of pupils who are persistently absent from primary schools - all pupils based on 10% threshold	L	Α		6.8	N/A	5.5	8.7	GREEN	N/A	8.7	7.5	8.1	
EH47	Percentage of pupils who are persistently absent from secondary schools - all pupils based on 10% threshold	L	Α		14.5	N/A	10.6	14.5	GREEN	N/A	14.5	11.1	11.7	

Page 61

Directorate Scorecard - Tunbridge Wells District

Page 62

Integra	ted Children's Services Monthly Indicators	Polarity Data Period	OPR	Ž		Monthly	y Trends			Latest Month	DOT	Target 2022-23	RAG 2022-23	District Outturn 2021-22	Target 2021-22	RAG 2021-22	Benchmark Group 2020 21	England 2020-21	Linked to SDP?
Sevenoa	ks South & Tunbridge Wells CSWT			Dec-21	Jan-22	Feb-22	Mar-22	Apr-22	May-22	Jun-22							SN or SE		
SCS03	Percentage re-referrals to Children's Social Work Services within 12 months of a previous referral (R12M)	L R12	2M	21.1	22.2	23.1	24.0	24.8	25.7	25.8	Û	25.0	AMBER	24.0	25.0	GREEN	21.5	22.7	
SCS08	Percentage of Returner Interviews completed for those with SCS Involvement	H R1	2M	100.0	100.0	92.3	93.8	94.1	89.5	75.0	Û	90.0	RED	93.8	90.0	GREEN	N/A	N/A	
SCS13	Percentage of children becoming subject to a child protection plan for the second or subsequent time	T R12	2M ✓	17.5	16.7	16.1	17.5	10.9	12.5	14.7	仓	20.0	AMBER	17.5	20.0	GREEN	22.5	22.1	
SCS18	Children in Care in same placement for the last two years (for those in care for two and a half years or more)	НМ	s •	/													64	N/A	
SCS19	Percentage of CIC Foster Care in KCC Foster Care/Rel & Friends placements (exc UASC)	н м	s 🗸	/													N/A	N/A	1
SCS29	Average number of days between becoming a child in care and moving in with an adoptive family	L R12	2M ✓	1													372	418	
SCS34	Percentage of care leavers in education, employment or training (of those KCC is in touch with)	H R12	2M ~	/													N/A	N/A	
SCS37	Percentage of Case File Audits graded good or outstanding	H R1	2M ~	73.7	60.0	60.0	58.3	58.3	60.0	60.0	\Leftrightarrow	80.0	RED	58.3	80.0	RED	N/A	N/A	
SCS40	Percentage of case holding posts filled by permanent qualified social workers	НМ	S 🗸	83.0	85.1	85.1	90.1	80.1	96.1	96.1	⇔	85.0	GREEN	90.1	85.0	GREEN	N/A	N/A	
SCS42	Average caseloads in the CIC Teams	L M	S														N/A	N/A	
SCS43	Average caseloads in the CSWT Teams	L M	S	16.9	20.8	19.6	19.9	23.7	24.9	24.5	仓	18.0	RED	19.9	18.0	AMBER	N/A	N/A	
Sevenoa	cs South & Tunbridge Wells EHU			Dec-21	Jan-22	Feb-22	Mar-22	Apr-22	May-22	Jun-22									
EH72-F	Percentage of referrals to an Early Help Unit where a previous episode ended within 12 months	L R12	2M	25.7	25.2	25.3	25.4	26.3	26.6	26.9	Û	25.0	AMBER	25.4	25.0	AMBER	28	N/A	Yes
EH52-F	Percentage of EH Assessments completed in the given month, within 6 weeks of allocation	н м	5	90.0	90.7	89.3	88.3	87.7	87.6	88.0	仓	85.0	GREEN	88.3	80.0	GREEN	N/A	N/A	Yes
	Percentage of EH Unit Case Audits rated good or outstanding	H R12	2M	50.0	60.0	60.0	58.3	58.3	60.0	60.0	⇔	80.0	RED	58.3	80.0	RED	N/A	N/A	
EH16-F	Percentage of EH cases closed with outcomes achieved that come back to EH or CSWS in 3 mths	L R12	2M	16.9	16.7	15.6	15.7	14.9	14.5	15.2	Û	15.0	AMBER	15.7	15.0	AMBER	N/A	N/A	
	Average Caseload within EH Units (Families)	L M	S	14.9	16.3	16.7	15.7	15.9	23.9	22.1	仓	15.0	RED	15.7	15.0	AMBER	N/A	N/A	

Integra	ted Children's Services Quarterly Indicators - Tunbridge Wells	Polarity	Data Period	QPR	Qu	arterly Tre	nds	Latest Quarter	DOT	Target 2022-23	RAG	District Outturn 2021-22	Target 2021-22	RAG 2021-22	Benchmark Group as at	England & Wales as at May 2021	Linked
					Q2 21-22	Q3 21-22	Q4 21-22	Q1 22-23							SN or SE		
CYPE8	Rate of proven re-offending by CYP	L	Q		44.4	38.5	35.3	21.1	仓			35.3	35.0	GREEN	38.3	37.8	

Note: This target is out of date and the indicator requires updating and therefore this will be refreshed once this work has been done by the County Youth Justice Board.

Directorate Scorecard - Tunbridge Wells District

Educati	on Monthly Indicators - Tunbridge Wells	Polarity	Data Period	QPR			Monthly	/ Trends			Latest Month	DOT	Target 2021-22	RAG	District Outturn 2020-21	Target 2020-21	RAG 2020-21	Benchmark Group 2019- 20		
					Dec-21	Jan-22	Feb-22	Mar-22	Apr-22	May-22	Jun-22							SN or SE		
SEND20	Percentage of Education, Health and Care Plans (EHCPs) issued within 20 weeks	Н	MS		25.0	50.0	83.3	40.0	75.0	11.1	20.0	企	60	RED	58.3	60	AMBER	58.5	60.4	Yes
SISE71	Percentage of Year 12-13 age-group (16-17 year olds) not in education, employment or training (NEET) [seasonally impacted indicator]	L	MS		1.8	2.0	2.1	2.1	2.3	2.2	2.3	Û	1.7	AMBER	2.6	1.7	AMBER	2.4	2.7	Yes
CYPE1	Percentage of pupils being placed in independent or out-of-county special schools - Kent responsible EHCPs	L	MS		10.0	10.0	10.1	10.2	10.2	10.2	10.3	Û	9	AMBER	N/A	N/A	N/A	N/A	N/A	Yes
EH43	Number of pupils permanently excluded from the primary phase - all Year R to Year 6 pupils	L	R12M		3	3	3	3	3	3	3	\$	N/A	N/A	0	N/A	N/A	N/A	N/A	Yes
EH44	Number of permanent exclusions from the secondary phase - all Year 7 to Year 14 pupils	L	R12M		2	2	2	2	2	3	4	Û	N/A	N/A	2	N/A	N/A	N/A	N/A	Yes
CYPE6	Percentage of Children Missing Education cases, closed within 30 school days	Н	R12M		97.2	94.0	94.3	95.7	95.8	92.9	90.0	Û	90	GREEN	96.2	90	GREEN	N/A	N/A	
CYPE22	Percentage of CYP registered to EHE who receive an offer of a visit within 10 school days of them being brought to our attention	Н	R12M		99.2	99.2	99.2	99.1	99.1	99.2	99.1	Û	95	GREEN	100.0	95	GREEN	N/A	N/A	

Education	on Annual Indicators - Tunbridge Wells	Polarity	Data Period	QPR	Annua	l Trends	Latest Year	Target 2020-21	RAG	DOT	Target 2021-22	Benchmark Group 2020-21	England 2020-21	Linked to SDP?
					2018-19	2019-20	2020-21					SN or SE		
EY2	Percentage of DWP and other identified eligible 2 year olds taking up a free early education place [seasonally impacted indicator]	Н	MS		71.7	72.1	64.0	70	RED	Û	70	N/A	N/A	
EY14	Percentage of pupils at EYFS achieving a Good Level of Development	н	Α		78.0	N/A	N/A	76	N/A	N/A	76	N/A	N/A	Yes
EY15	Percentage of pupils at EYFS achieving a Good Level of Development - FSM gap	L	Α		21.1	N/A	N/A	19	N/A	N/A	19	N/A	N/A	Yes
SISE4	Percentage of pupils at KS2 achieving age-related expectations in Reading, writing & mathematics	Н	Α		70.2	N/A	N/A	70	N/A	N/A	70	N/A	N/A	
SISE16	Percentage of pupils at KS2 achieving age-related expectations in Reading, writing & mathematics - FSM gap	L	Α		33.9	N/A	N/A	20	N/A	N/A	20	N/A	N/A	Yes
SISE12	Average score at KS4 in Attainment 8	н	Α		54.5	N/A	N/A	49.0	N/A	N/A	49.0	N/A	N/A	Yes
SISE19	Average score at KS4 in Attainment 8 - FSM gap	L	Α		21.5	N/A	N/A	12	N/A	N/A	12	N/A	N/A	Yes
CYPE23	Average point score per A Level entry at KS5 [School students only]	Н	Α		37.97	N/A	N/A	36	N/A	N/A	36	N/A	N/A	
CYPE24	Average point score per Applied General entry at KS5 [School students only]	н	Α		32.26	N/A	N/A	31	N/A	N/A	31	N/A	N/A	
CYPE25	Average point score per Tech Level entry at KS5 [School students only]	Н	Α		40.42	N/A	N/A	34	N/A	N/A	34	N/A	N/A	
SEND10	Percentage of pupils with an Education, Health and Care Plan (EHCP) - Kent resident pupils	L	Α		3.0	3.4	3.7	3.0	RED	₽	3.0	3.9	3.7	Yes
CYPE2	Percentage of parents getting first preference of primary school	н	Α		N/A	N/A	N/A	90	N/A	N/A	90	91.1	91.8	
CYPE3	Percentage of parents getting first preference of secondary school	Н	Α		N/A	N/A	N/A	77	N/A	N/A	77	79.5	81.1	
EH46	Percentage of pupils who are persistently absent from primary schools - all pupils based on 10% threshold	L	Α		7.2	N/A	6.6	8.7	GREEN	N/A	8.7	7.5	8.1	
EH47	Percentage of pupils who are persistently absent from secondary schools - all pupils based on 10% threshold	L	Α		12.6	N/A	7.5	14.5	GREEN	N/A	14.5	11.1	11.7	

Page 63

Data Sources for Current Report

Code	Indicator	Source Description	Latest data Description	Latest data release date
Activity	y-Volume Measures			dute
CYPE10	Number of Primary Schools	MI School Census Database	Summer 2022 School Census	Aug 2022
CYPE11	Number of Secondary Schools	MI School Census Database	Summer 2022 School Census	Aug 2022
CYPE12	Number of Special Schools	MI School Census Database	Summer 2022 School Census	Aug 2022
CYPE13	Total pupils on roll in Primary Schools	MI School Census Database	Summer 2022 School Census	Aug 2022
CYPE14	Total pupils on roll in Secondary Schools	MI School Census Database	Summer 2022 School Census	Aug 2022
CYPE15	Total pupils on roll in Special Schools	MI School Census Database	Summer 2022 School Census	Aug 2022
CYPE16	Percentage of Primary School pupils eligible for Free School Meals	MI School Census Database	Summer 2022 School Census	Aug 2022
CYPE17	Percentage of Secondary School pupils eligible for Free School Meals	MI School Census Database	Summer 2022 School Census	Aug 2022
CYPE18	Percentage of Special School pupils eligible for Free School Meals	MI School Census Database	Summer 2022 School Census	Aug 2022
EY8	Percentage of EY settings with Good or Outstanding Ofsted Judgements - Overall Effectiveness (non-domestic premises)	MI Ofsted Database	Inspections as at end of June 2022	July 2022
SISE35	Percentage of Primary Schools with Good or Outstanding Ofsted Judgements - Overall Effectiveness	MI Ofsted Database	Inspections as at end of June 2022	July 2022
SISE36	Percentage of Secondary Schools with Good or Outstanding Ofsted Judgements - Overall Effectiveness	MI Ofsted Database	Inspections as at end of June 2022	July 2022
SISE37	Percentage of Special Schools with Good or Outstanding Ofsted Judgements - Overall Effectiveness	MI Ofsted Database	Inspections as at end of June 2022	July 2022
CYPE19	Number of requests for SEND statutory assessment	Synergy reporting	Snapshot data as at end of June 2022	July 2022
EH71-C	Rate of notifications received into Early Help per 10,000 of the 0-17 population (inclusive, rolling 12 months)	Early Help module	Rolling 12 months up to end of June 2022	July 2022
SCS02	Rate of referrals to Children's Social Work Services per 10,000 of the 0-17 population (inclusive, rolling 12 months)	Liberi	Rolling 12 months up to end of June 2022	July 2022
FD01-C	Number of contacts processed in the Front Door	Early Help module	Children referred during the month of June 2022	July 2022
FD145C	Number of Information, Advice and Guidance contacts processed in the Front Door	Early Help module	Children referred during the month of June 2022	July 2022
FD	Number of contacts processed in the Front Door which met the threshold for CSWS involvement	Early Help module	Children referred during the month of June 2022	July 2022
FD03-C	Number of contacts processed in the Front Door which proceeded to Early Help	Early Help module	Children referred during the month of June 2022	July 2022
EH0	Number of cases open to Early Help Units	Early Help module	Snapshot data as at end of June 2022	July 2022
SCS01	Number of open Social Work cases	Liberi	Snapshot data as at end of June 2022	July 2022
50501	Number of Child Protection cases	Liberi	Snapshot data as at end of June 2022	July 2022
	Number of Children in Care	Liberi	Snapshot data as at end of June 2022	July 2022
	Number of Care Leavers	Liberi	Snapshot data as at end of June 2022 Snapshot data as at end of June 2022	July 2022
EH35	Number of First Time Entrants into the Youth Justice system	MI monthly reporting (CareDirector Youth)	Rolling 12 months up to June 2021	July 2022
FS3	Number of Focused Support Requests started during the month	Core+	Snapshot data as at end of June 2022	July 2022
FS3a	Number of Focused Support Requests started during the month - by Children Centre	Core+	Snapshot data as at end of June 2022	July 2022
FS3b	Number of Focused Support Requests started during the month - by Youth Hub	Core+	Snapshot data as at end of June 2022 Snapshot data as at end of June 2022	July 2022
FS8	Percentage of Focused Support Requests started during the months of Focused Support Requests supported by Open Access after 3 months	Core+	Snapshot data as at end of June 2022 Snapshot data as at end of June 2022	July 2022 July 2022
TS3	Number of Clients supported (interventions and sessions)	Core+	Snapshot data as at end of June 2022 Snapshot data as at end of June 2022	July 2022
		Core	Shapshot data as at the or same 2022	July 2022
	rformance Indicators	I the said	Delling 12 growths in 1 2 2022	Tul. 2022
SCS03	Percentage re-referrals to Children's Social Work Services within 12 months of a previous referral (R12M)	Liberi	Rolling 12 months up to June 2022	July 2022
SCS08	Percentage of Returner Interviews completed for those with SCS Involvement	Liberi	Rolling 12 months up to June 2022	July 2022
SCS13	Percentage of children becoming subject to a child protection plan for the second or subsequent time	Liberi	Rolling 12 months up to June 2022	July 2022
SCS18	Children in Care in same placement for the last two years (for those in care for two and a half years or more)	Liberi	Snapshot as at June 2022	July 2022
SCS19	Percentage of CIC Foster Care in KCC Foster Care/Rel & Friends placements (exc UASC)	Liberi Liberi	Snapshot as at June 2022	July 2022
SCS29	Average number of days between becoming a child in care and moving in with an adoptive family		Rolling 12 months up to June 2022	July 2022
SCS34	Percentage of care leavers in education, employment or training (of those KCC is in touch with)	Liberi	Rolling 12 months up to June 2022	July 2022
SCS37	Percentage of Case File Audits graded good or outstanding	Liberi	Rolling 12 months up to June 2022	July 2022
SCS40	Percentage of case holding posts filled by permanent qualified social workers	Area Staffing Spreadsheets	Snapshot as at June 2022	July 2022
SCS42	Average caseloads in the CIC Teams	Liberi / Area Staffing Spreadsheets	Snapshot as at June 2022	July 2022
SCS43	Average caseloads in the CSWT Teams	Liberi / Area Staffing Spreadsheets	Snapshot as at June 2022	July 2022

Data Sources for Current Report

Code	Indicator	Source Description	Latest data Description	Latest data release date
Key Perf	formance Indicators (Continued)			
EH72-F	Percentage of referrals to an Early Help Unit where a previous episode ended within 12 months	Early Help module	Snapshot as at June 2022	July 2022
EH52-F	Percentage of EH Assessments completed in the given month, within 6 weeks of allocation	Early Help module	Snapshot as at June 2022	July 2022
	Percentage of EH Unit Case Audits rated good or outstanding	Early Help module	Snapshot as at June 2022	July 2022
EH16-F	Percentage of EH cases closed with outcomes achieved that come back to EH or CSWS in 3 mths	Early Help module	Snapshot as at June 2022	July 2022
	Average Caseload within EH Units (Families)	Early Help module	Snapshot as at June 2022	July 2022
CYPE8	Rate of proven re-offending by CYP	MOJ quarterly reporting	Data for July 2019 to June 2020 cohort	July 2022
SEND20	Percentage of Education, Health and Care Plans (EHCPs) issued within 20 weeks	Synergy - monthly reported data	Snapshot as at June 2022	July 2022
SISE71	Percentage of Year 12-13 age-group (16-17 year olds) not in education, employment or training (NEET)	Monthly submission to DfE via NCCIS for KCC	Snapshot as at June 2022	July 2022
CYPE1	Percentage of pupils being placed in independent or out-of-county special schools - Kent responsible EHCPs	Synergy - monthly reported data	Snapshot as at June 2022	July 2022
EH43	Number of pupils permanently excluded from the primary phase - all Year R to Year 6 pupils	Synergy - monthly reported data	Rolling 12 months up to June 2022	July 2022
EH44	Number of pupils permanently excluded from the secondary phase - all Year 7 to Year 14 pupils	Synergy - monthly reported data	Rolling 12 months up to June 2022	July 2022
CYPE6	Percentage of Children Missing Education cases, closed within 30 school days	Fair Access Team Synergy reporting	Rolling 12 months up to June 2022	July 2022
CYPE22	Percentage of CYP registered to EHE who receive an offer of a visit within 10 school days of them being brought to our attention	Fair Access Team Synergy reporting	Rolling 12 months up to June 2022	July 2022
EY2	Percentage of DWP and other identified eligible 2 year olds taking up a free early education place	FF2 Team in Early Years & Childcare	Snapshot as at 21st December 2020	Dec 2020
EY14	Percentage of pupils at EYFS achieving a Good Level of Development	End of year assessments based on EYFSP framework	2018-19 DfE published	Oct 2019
EY15	Percentage of pupils at EYFS achieving a Good Level of Development - FSM Eligible achievement gap	End of year assessments based on EYFSP framework	2018-19 DfE published	Nov 2019
SISE D SISE 6	Percentage of pupils at KS2 achieving age-related expectations in Reading, writing & mathematics	Test/TA results for end of academic year	2018-19 DfE published (LA) MI Calcs (Distr)	Dec 2019
SIS(6)6	Percentage of pupils at KS2 achieving age-related expectations in Reading, writing & mathematics - FSM gap	Test/TA results for end of academic year	2018-19 DfE published (LA) MI Calcs (Distr)	Dec 2019
SIS ® 2	Average score at KS4 in Attainment 8	Test results for end of academic year	2018-19 DfE published (LA) NPD Dataset (Distr)	Feb 2020
SISI SI CYPE23	Average score at KS4 in Attainment 8 - FSM gap	Test results for end of academic year	2017-18 DfE published (LA), MI Calcs (Distr)	Feb 2020
CYPE23	Average point score per A Level entry at KS5 [School students only]	Test results for end of academic year	2018-19 DfE published (LA) NPD Dataset (Distr)	Jan 2020
CYPE24	Average point score per Applied General entry at KS5 [School students only]	Test results for end of academic year	2018-19 DfE published (LA) NPD Dataset (Distr)	Jan 2020
CYPE25	Average point score per Tech Level entry at KS5 [School students only]	Test results for end of academic year	2018-19 DfE published (LA) NPD Dataset (Distr)	Jan 2020
SEND10	Percentage of pupils with a Statement or Education, Health and Care Plan (EHCP) - Kent resident pupils	DfE annual snapshot based on school census	Snapshot as at January 2021	July 2021
CYPE2	Percentage of parents getting first preference of primary school	Admissions school places offered for start of academic year	Offers data for academic year 2021-22	June 2021
CYPE3	Percentage of parents getting first preference of secondary school	Admissions school places offered for start of academic year	Offers data for academic year 2021-22	June 2021
EH46	Percentage of pupils who are persistently absent from primary schools - all pupils based on 10% threshold	Autumn and Spring data for academic year 2020-21	2020-21 DfE Published & MI Calculations	Oct 2021
EH47	Percentage of pupils who are persistently absent from secondary schools - all pupils based on 10% threshold	Autumn and Spring data for academic year 2020-21	2020-21 DfE Published & MI Calculations	Oct 2021

Children, Young People and Education Performance Management

Indicator Definitions

Code	Indicator	Definition
Activity	-Volume Measures	
CYPE10	Number of Primary Schools	The number of Kent maintained Primary schools (excluding Nurseries) and Primary academies (including Free Schools). Total is as at the latest available termly school census.
CYPE11	Number of Secondary Schools	The number of Kent maintained Secondary schools and Secondary academies (including Free Schools). Total is as at the latest available termly school census.
CYPE12	Number of Special Schools	The number of Kent maintained Special schools and Special academies. Total is as at the latest available termly school census.
CYPE13	Total pupils on roll in Primary Schools	The number of pupils on roll in Kent maintained Primary schools (excluding Nurseries) and Primary academies (including Free Schools). Total excludes guest and subsidiary pupils and is as at the latest available termly school census.
CYPE14	Total pupils on roll in Secondary Schools	The number of pupils on roll in Kent maintained Secondary schools and Secondary academies (including Free Schools). Total excludes guest and subsidiary pupils and is as at the latest available termly school census.
CYPE15	Total pupils on roll in Special Schools	The number of pupils on roll in Kent maintained Special schools and Special academies. Total excludes guest and subsidiary pupils and is as at the latest available termly school census.
CYPE16	Percentage of Primary School pupils eligible for Free School Meals	The number of pupils eligible for Free School Meals in Kent maintained Primary schools (excluding Nurseries) and Primary academies (including Free Schools) as a proportion of all pupils on roll. Totals for both numerator and denominator are for statutory aged pupils only and excludes guest and subsidiary pupils. Data is as at the latest available termly school census.
CYPED07	Percentage of Secondary School pupils eligible for Free School Meals	The number of pupils eligible for Free School Meals in Kent maintained Secondary schools and Secondary academies (including Free Schools) as a proportion of all pupils on roll. Totals for both numerator and denominator are for statutory aged pupils only and excludes guest and subsidiary pupils. Data is as at the latest available termly school census.
CYPEONS OD	Percentage of Special School pupils eligible for Free School Meals	The number of pupils eligible for Free School Meals in Kent maintained Special schools and Special academies as a proportion of all pupils on roll. Totals for both numerator and denominator are for statutory aged pupils only and excludes guest and subsidiary pupils. Data is as at the latest available termly school census.
EY8	Percentage of EY settings with Good or Outstanding Ofsted Judgements - Overall Effectiveness (non-domestic premises)	The percentage of Kent Early Years settings (non-domestic premises only), judged good or outstanding for overall effectiveness in their latest inspection, as a proportion of all inspected Kent Early Years settings (non domestic premises only).
SISE35	Percentage of Primary Schools with Good or Outstanding Ofsted Judgements - Overall Effectiveness	The percentage of Kent maintained Primary schools and Primary academies judged good or outstanding for Overall Effectiveness in their latest inspection, as a proportion of all inspected Kent maintained Primary schools and Primary academies.
SISE36	Percentage of Secondary Schools with Good or Outstanding Ofsted Judgements - Overall Effectiveness	The percentage of Kent maintained Secondary schools and Secondary academies judged good or outstanding for Overall Effectiveness in their latest inspection, as a proportion of all inspected Kent maintained Secondary schools and Secondary academies.
SISE37	Percentage of Special Schools with Good or Outstanding Ofsted Judgements - Overall Effectiveness	The percentage of Kent maintained Special schools and Special academies judged good or outstanding for Overall Effectiveness in their latest inspection, as a proportion of all inspected Kent maintained Special schools and Special academies.
CYPE19	Number of requests for SEND statutory assessment	The number of initial requests for assessment for Education, Health and Care Plans (EHCPs) for 0-25 year olds in Kent LA.
EH71-C	Rate of notifications received into Early Help per 10,000 of the 0-17 population (inclusive, rolling 12 months)	The total number of referrals to an Early Help Unit completed during the corresponding reporting month per 10,000 (Population figures are updated upon reciept of the latest ONS Mid Year population estimates). This is a child level indicator.
SCS02	Rate of referrals to Children's Social Work Services per 10,000 of the 0-17 population (inclusive, rolling 12 months)	This indicator shows the rate of referrals received by Children's Social Work Services. Numerator: Number of referrals (rolling 12 month period). Denominator: child population figure divided by 10,000 (Population figures are updated upon receipt of the latest ONS Mid Year Estimates).
FD01-C	Number of contacts processed in the Front Door	The total number of notifications received during the corresponding reporting month that were processed by the Front Door. District and Area splits are not available for this indicator. The data includes all contact reasons processed by the Front Door. This is a child level indicator.
FD14-C	Number of Information, Advice and Guidance contacts processed in the Front Door	The total number of notifications with a contact outcome of "Information, Advice & Guidance" received during the corresponding reporting month that were processed by the Front Door. District and Area splits are not available for this indicator. The data includes all contact reasons processed by the Front Door. This is a child level indicator.

Indicator Definitions

Code	Indicator	Definition
Activity	-Volume Measures (Continued)	
FD02-C	Number of contacts processed in the Front Door which met the threshold for CSWS involvement	The total number of notifications with a contact outcome of "Threshold met for CSWS" received during the corresponding reporting month that were processed by the Front Door. District and Area splits are not available for this indicator. The data includes all contact reasons processed by the Front Door. This is a child level indicator.
FD03-C	Number of contacts processed in the Front Door which proceeded to Early Help	The total number of notifications with a contact outcome of "Proceed to Early Help Unit" received during the corresponding reporting month that were processed by the Front Door. District and Area splits are not available for this indicator. The data includes all contact reasons processed by the Front Door. This is a child level indicator.
EH05-F	Number of cases open to Early Help Units	The number of open cases as at the end of the corresponding reporting month. The data includes all cases sent to units at Early Help Record stage prior to the end of the month. This is a family level indicator.
SCS01	Number of open Social Work cases	The total caseload figures for Children's Social Work Services.
	Number of Child Protection cases	The number of Children who have a Child Protection Plan as at the end of the corresponding reporting month.
	Number of Children in Care	The number of Children in Care as at the end of the corresponding reporting month.
ס	Number of Care Leavers	The number of Care Leavers as at the end of the corresponding reporting month.
Page €	Number of First Time Entrants into the Youth Justice system	First time entrants are defined as young people (aged 10 – 17 years) who receive their first substantive outcome (relating to a Youth Caution with or without an intervention, or a Conditional Caution or a Court disposal for those who go directly to Court without a Youth Caution or Conditional Caution).
67 FS3	Number of Focused Support Requests started during the month	The total number of focused support referrals started in the month. The total is the number of family referrals, not number of clients.
FS3a	Number of Focused Support Requests started during the month - by Children Centre	The total number of focused support referrals started in the month by Children Centre. The total is the number of family referrals, not number of clients.
FS3b	Number of Focused Support Requests started during the month - by Youth Hub	The total number of focused support referrals started in the month by Youth Hub. The total is the number of family referrals, not number of clients.
FS8	Percentage of Focused Support Requests supported by Open Access after 3 months	Percentage of referrals still supported by Open Access within 3 months of focus support closing (Further Engagement). Reported month is the date three months after focus support closed date. Further engagement is at least one member of the family to have attended any type of session or taken part in a client/family intervention. Interventions counted as successful are as follows: 'Direct Intervention outside of a group setting', 'Direct Intervention in group setting', 'Email/Telephone/Text', 'Meeting - Client(s) present', 'FF2 Contact', 'NEET Contact', 'Contact with Client'.
TS3	Number of Clients supported (interventions and sessions)	Number of distinct clients who have attended at least one session or client/family intervention (excluding focused support) within the month.
Kev Per	formance Indicators	
SCS03	Percentage re-referrals to Children's Social Work Services within 12 months of a previous referral (R12M)	The percentage of referrals to SCS in the last 12 months where the previous referral date (if any) is within 12 months of the new referral date.
SCS08	Percentage of Returner Interviews completed for those with SCS Involvement	The percentage of returner interviews completed in the last 12 months where the case was open to SCS at the point the child went missing and the child was aged under 18 at the point of going missing.
SCS13	Percenatge of children becoming subject to a child protection plan for the second or subsequent time	The percentage of children who become subject to a Child Protection Plan during the last 12 months who have been subject to a previous plan.

Indicator Definitions

Code	Indicator	Definition
Key Pe	rformance Indicators (Continued)	
SCS18	Children in Care in same placement for the last two years (for those in care for two and a half years or more)	The percentage of Children in Care aged under 16 at the snapshot date who had been looked after continuously for at least 2.5 years who were living in the same placement for at least 2 years, or are placed for adoption and their adoptive placement together with their previous placement together last for at least 2 years.
SCS19	Percentage of CIC Foster Care in KCC Foster Care/Rel & Friends placements (exc UASC)	The percentage of Kent Children in Care at the snapshot date who are in Foster Care and are placed with KCC Foster Carers or with Relatives and Friends. UASC are excluded
SCS29	Average number of days between becoming a child in care and moving in with an adoptive family	The average number of days between becoming a Looked After Child and moving in with Adoptive Family (for children who have been Adopted in the last 12 months)
SCS34	Percentage of care leavers in education, employment or training (of those KCC is in touch with)	The percentage of relevant and former relevant care leavers who we were in contact with in a 4 month window around their birthday who were aged 17, 18, 19, 20 or 21 and were in education, employment or training.
SCS37	Percentage of Case File Audits graded good or outstanding	The percentage of all completed case audits in the last 12 months where the overall grading was good or outstanding
SCS40	Percentage of case holding posts filled by permanent qualified social workers	The percentage of case holding posts (FTE) at the snapshot date which are held by qualified social workers employed by Kent County Council.
SCS4 2	Average caseloads in the CIC Teams	The average caseload of social workers within district based CIC Teams at the snapshot date.
SCS49	Average caseloads in the CSWT Teams	The average caseload of social workers within the district based Children's Social Work Teams (CSWTs) at the snapshot date.
∞ EH72-F	Percentage of re-referrals to an Early Help Unit within 12 months of a previous Unit case (R12M)	The percentage of referrals into an EH Unit (R12M) that previously had an episode open to an Early Help Unit in the preceding 12 months. The data only looks at referrals allocated to a Unit. It is calculated using a comparison between the episode end date of the previous episode and the episode start date of the subsequent referral.
EH52-F	Percentage of Assessments completed in the given month, within 6 weeks of allocation	The percentage of assessments completed in the reporting month, where the assessment was completed within 30 working days of allocation.
	Percentage of EH Unit Case Audits rated good or outstanding	The percentage of all EH Unit completed case audits in the last 12 months where the overall grading was good or outstanding
EH16-F	Percentage of EH cases closed with outcomes achieved that come back to EH or CSWS in 3 mths	The percentage of EH cases that have been closed with an outcome of "outcomes achieved" and then came back into either EH or CSWS in the next 3 months. Please note that there is a 3 month time lag on this data so the result shown for May 2020 is actually looking at all EH Closures in the 12 months up to February 2020.
	Average Caseload within EH Units (Families)	Definition to be confirmed.
CYPE8	Rate of proven re-offending by CYP	An offender enters the cohort if they are released from custody, received a non-custodial conviction at court or received a reprimand or warning (caution) in a three month period. A proven reoffence is defined as any offence committed in a one year follow-up period that leads to a court conviction, caution, reprimand or warning in the one year follow-up or within a further six month waiting period to allow the offence to be proven in court. It is important to note that this is not comparable to previous proven reoffending publications which reported on a 12 month cohort.
SEND20	Percentage of Education, Health and Care Plans (EHCPs) issued within 20 weeks	The percentage of Education and Health Care Plans that are issued within 20 weeks as a proportion of all such plans. The data is a snapshot at the end of the month. An education, health and care plan (EHCP) replaced statements and are for children and young people aged up to 25 who need more support than is available through special educational needs support.
SISE71	Percentage of Year 12-13 age-group (16-17 year olds) not in education, employment or training (NEET)	The percentage of young people who have left compulsory education, up until the end of National Curriculum Year 13, who have not achieved a positive education, employment or training destination.

Indicator Definitions

Code	Indicator	Definition
Key Per	formance Indicators (Continued)	
CYPE1	Percentage of pupils being placed in independent or out-of-county special schools - Kent responsible EHCPs	The number of pupils with an EHCP that are placed in independent Special schools or out-of-county Special schools as a percentage of the total number of pupils with an EHCP
EH43	Number of pupils permanently excluded from the primary phase - all Year R to Year 6 pupils	The total number of pupils in Year R to Year 6 that have been permanently excluded from a Kent maintained Primary school, Special school or Pupil Referral Unit (PRU) or Primary academy or Special academy during the last 12 months.
EH44	Number of pupils permanently excluded from the secondary phase - all Year 7 to Year 14 pupils	The total number of pupils in Year 7 to Year 14 that have been permanently excluded from a Kent maintained Secondary school, Special school or Pupil Referral Unit (PRU) or Secondary academy or Special academy during the last 12 months.
CYPE6	Percentage of Children Missing Education cases, closed within 30 school days	The number of closed cases within 30 school days of their referral to Kent County Council's CME Team, as a percentage of the total number of cases opened within the period.
CYPE22	Percentage of CYP registered to EHE who receive an offer of a visit within 10 school days of them being brought to our attention	The number of CYP who register with the LA to Home Educate contacted to include the offer of a visit, within 10 days of receipt of the referral to Kent County Council's EHE Team, as a percentage of the total number of cases opened within the period.
EY2	Percentage of DWP and other identified eligible 2 year olds taking up a free early education place	The number of two year old children accessing a free early education place at an early years provider as a proportion of the total number of families identified as potentially eligible for funding by the Department for Work and Pensions (DWP).
Page	Percentage of pupils at EYFS achieving a Good Level of Development	Percentage of pupils assessed as achieving Expected or Exceeding in all Prime Learning Goals and all literacy and mathematics Early Learning Goals at the end of reception year, based on the Early Years Foundation Stage framework.
e EY1 <u>5</u> 69	Percentage of pupils at EYFS achieving a Good Level of Development - FSM Eligible achievement gap	The difference between the achievement of non-FSM eligible pupils and FSM eligible pupils in terms of percentage assessed as achieving Expected or Exceeding in all Prime Learning Goals and all literacy and mathematics Early Learning Goals at the end of reception year, based on the Early Years Foundation Stage framework.
SISE4	Percentage of pupils at KS2 achieving age-related expectations in Reading, writing & mathematics	The percentage of pupils at the end of Key Stage 2 working at the Expected Standard in all of Reading, Writing & maths. Includes Kent maintained schools and academies.
SISE16	Percentage of pupils at KS2 achieving age-related expectations in Reading, writing & mathematics - FSM gap	The difference between the achievement of non-FSM eligible pupils and FSM eligible pupils in terms of percentage working at the Expected Standard in all of Reading, Writing & maths at KS2. Includes Kent maintained schools and academies.
SISE12	Average score at KS4 in Attainment 8	The average Attainment 8 score for pupils at end of Key Stage 4. Attainment 8 is a point score based on attainment across eight subjects which must include English; mathematics; three other English Baccalaureate (EBacc) subjects (sciences, computer science, geography, history and languages); and three further subjects, which can be from the range of EBacc subjects, or can be any other approved, high-value arts, academic, or vocational qualification.
SISE19	Average score at KS4 in Attainment 8 - FSM gap	The difference between the Attainment 8 score of non-FSM eligible pupils and FSM eligible pupils at the end of KS4 (see above definition for SISE12a). Includes Kent maintained schools and academies.
CYPE23	Average point score per A Level entry at KS5 [School students only]	The total number of points achieved in A-Level qualifications by pupils at the end of Key Stage 5 divided by the total number of entries made in all A-Level qualifications. Outcomes are for Kent maintained schools and academies only.
CYPE24	Average point score per Applied General entry at KS5 [School students only]	The total number of points achieved in Applied General qualifications by pupils at the end of Key Stage 5 divided by the total number of entries made in all Applied General qualifications. Outcomes are for Kent maintained schools and academies only.
CYPE25	Average point score per Tech Level entry at KS5 [School students only]	The total number of points achieved in Tech Level qualifications by pupils at the end of Key Stage 5 divided by the total number of entries made in all Tech Level qualifications. Outcomes are for Kent maintained schools and academies only.
SEND10	Percentage of pupils with a Statement or Education, Health and Care Plan (EHCP) - Kent resident pupils	Percentage of pupils with an Education, Health and care Plan (EHCP) as a proportion of all pupils on roll in all schools as at January school census. Includes maintained schools and academies, Pupil Referral Units, Free schools and Independent schools (DfE published data).
CYPE2	Percentage of parents getting first preference of primary school	The percentage of parents who got their first preference of Primary school (out of their three ordered preferences) for their child.

Indicator Definitions

Code	Indicator	Definition									
Key Performance Indicators (Continued)											
CYPE3	Percentage of parents getting first preference of secondary school	The percentage of parents who got their first preference of Secondary school (out of their three ordered preferences) for their child.									
EH46	Percentage of pupils who are persistently absent from primary schools - all pupils based on 10% threshold	The percentage of pupils that have been persistently absent from a Kent maintained Primary school or a Primary academy for 10% or more of their expected sessions over the reported time period.									
EH47	Percentage of pupils who are persistently absent from secondary schools - all pupils based on 10% threshold	The percentage of pupils that have been persistently absent from a Kent maintained Secondary school or a Secondary academy for 10% or more of their expected sessions over the reported time period.									

Ag	
en	
ga	
le	
7	

								Short		Full	Full	Full	Full	Full	Full Inspection -
		6.1					Short	Inspection -	Full	Inspection -		spection -	Inspection -	Inspection -	Most Recent
District	DfE School Name	School	I School Sub Type	Status	Academy_Non Dioc	cese SEN Uni	Inspection - Most Recen	Most Recent	Inspection - Most Recent	Most Recent	Most Recent Mo		Most Recent Behaviour	Most Recent	Effectiveness
		Турс	Туре		Academy		Date	Overall	Date			Quality of	and	Personal	of leadership
								Outcome		Effectiveness	Concern E	ducation	Attitudes	Development	and managemen
Ashford	2270 Aldington Primary School	PRI	PRI	Foundation	Non Academy		26/06/18	2	20/11/13	2		9	9	9	2
Ashford	3909 Ashford Oaks Community Primary School	PRI	PRI	Community	Non Academy	Yes	31/10/17		08/05/13	2		9	9	9	2
Ashford	3340 Ashford, St Mary's Church of England Primary School	PRI	PRI	Voluntary Aided	Non Academy Diocese of Ca		29/01/20	2	23/06/16	2		9	9	9	2
Ashford	2060 Beaver Green Primary School	PRI	ACA PRI	Academy	Academy	•			27/09/17	2		9	9	9	2
Ashford	2278 Bethersden Primary School	PRI	PRI	Community	Non Academy		23/01/18	2	06/03/14	2		9	9	9	2
Ashford	3136 Brabourne Church of England Primary School	PRI	PRI	Voluntary Controlled	Non Academy Diocese of Ca	interbury	19/06/18	2	10/10/13	2		9	9	9	2
Ashford	2279 Brook Community Primary School	PRI	PRI	Foundation	Non Academy				01/10/19	3		3	2	2	2
Ashford	2280 Challock Primary School	PRI	PRI	Foundation	Non Academy				13/09/11	1		9	9	9	1
Ashford	3343 Charing Church of England Primary School	PRI	ACA PRI	Academy	Academy Diocese of Ca	interbury	20/10/21	2	27/11/12	2		9	9	9	2
Ashford	3138 Chilham, St Mary's Church of England Primary School	PRI	PRI	Voluntary Controlled	Non Academy Diocese of Ca	interbury	02/02/22	2	24/01/13	2		9	9	9	2
Ashford	2574 Downs View Infant School	PRI	INF	Community	Non Academy				09/06/11	1		9	9	9	1
Ashford	2272 East Stour Primary School	PRI	ACA PRI	Academy	Academy		23/05/19	2	01/07/15	2		9	9	9	2
Ashford	3199 Egerton Church of England Primary School	PRI	PRI	Voluntary Controlled	Non Academy Diocese of Ca	interbury	18/04/18	2	22/05/14	2		9	9	9	2
Ashford	2061 Finberry Primary School	PRI	ACA PRI	Academy	Academy	Yes			26/09/18	2		9	9	9	2
Ashford	2686 Furley Park Primary Academy	PRI	ACA PRI	Academy	Academy		20/09/16		11/11/10	2		9	9	9	1
Ashford	3920 Goat Lees Primary School	PRI	PRI	Foundation	Non Academy		22/01/20	2	09/06/16	2		9	9	9	1
Ashford	2625 Godinton Primary School	PRI	ACA PRI	Academy	Academy		27/03/18	2	22/05/14	2		9	9	9	2
Ashford	7041 Goldwyn School	SPE	SEMH	Foundation	Non Academy		07/12/17		11/06/14	1		9	9	9	1
Ashford	2282 Great Chart Primary School	PRI	PRI	Community	Non Academy		08/12/21		15/03/16	1		9	9	9	1
Ashford	2286 Hamstreet Primary Academy	PRI	ACA PRI	Academy	Academy		23/02/22	2	02/05/13	2		9	9	9	2
Ashford	3139 High Halden Church of England Primary School	PRI	PRI	Voluntary Controlled	Non Academy Diocese of Ca	interbury	24/02/22	2	16/01/13	2		9	9	9	2
Ashford	4092 Highworth Grammar School	SEC	ACA GRA	Academy	Academy				13/06/13	1		9	9	9	1
Ashford	5408 Homewood School and Sixth Form Centre	SEC	ACA WID	Academy	Academy				24/09/19	3		3	2	2	2
Ashford	3134 John Mayne Church of England Primary School, Biddendo	PRI	PRI	Voluntary Controlled	Non Academy Diocese of Ca	interbury			23/01/18	2		9	9	9	2
Ashford	2052 Kennington Church of England Academy	PRI	ACA JUN	Academy	Academy Diocese of Ca	interbury			11/10/17	2		9	9	9	2
Ashford	3140 Kingsnorth Church of England Primary School	PRI	ACA PRI	Academy	Academy Diocese of Ca	interbury	09/10/18	2	27/09/12	2		9	9	9	2
Ashford	3284 Lady Joanna Thornhill Endowed Primary School	PRI	PRI	Voluntary Controlled	Non Academy				04/02/15	1		9	9	9	1
Ashford	2285 Mersham Primary School	PRI	PRI	Foundation	Non Academy		23/02/22	2	18/06/12	2		9	9	9	2
Ashford	3893 Phoenix Community Primary School	PRI	PRI	Foundation	Non Academy		13/12/16		10/07/12	2		9	9	9	2
Ashford	3142 Pluckley Church of England Primary School	PRI	ACA PRI	Academy	Academy Diocese of Ca	interbury	06/06/19	2	24/06/15	2		9	9	9	2
Ashford	2002 Repton Manor Primary School	PRI	PRI	Foundation	Non Academy		16/03/18	2	11/12/13	2		9	9	9	2
Ashford	2287 Rolvenden Primary School	PRI	ACA PRI	Academy	Academy		07/03/17		27/11/12	2		9	9	9	2
Ashford	2288 Smarden Primary School	PRI	ACA PRI	Academy	Academy		05/12/17		14/03/13	2		9	9	9	1
Ashford	2289 Smeeth Community Primary School	PRI	PRI	Foundation	Non Academy				18/09/19	3		3	2	2	2
Ashford	3143 St Michael's Church of England Primary School	PRI	ACA PRI	Academy	Academy Diocese of Ca	interbury			11/12/18	2		9	9	9	2
Ashford	3743 St Simon of England Roman Catholic Primary School, Asl	PRI	ACA PRI	Academy	Academy Archdiocese		12/07/17		22/03/12	2		9	9	9	2
Ashford	3716 St Teresa's Catholic Primary School	PRI	ACA PRI	Academy	Academy Archdiocese		16/01/20	2	15/10/13	2		9	9	9	2
Ashford	3144 Tenterden Church of England Junior School	PRI	ACA JUN	Academy	Academy Diocese of Ca	interbury	11/12/18	2	10/01/13	2		9	9	9	2
Ashford	2290 Tenterden Infant School	PRI	ACA INF	Academy	Academy		05/02/19	2	08/02/12	2		9	9	9	2
Ashford	6919 The John Wallis Church of England Academy	SEC	ACA HIG	Academy	Academy Diocese of Ca	· ·	11/09/18	2	09/01/14	2		9	9	9	2
Ashford	3299 The John Wesley Church of England Methodist Voluntary	PRI	PRI	Voluntary Aided	Non Academy Diocese of Ca	interbury Yes	11/11/21	2	12/01/12	2		9	9	9	2
Ashford	4246 The North School	SEC	ACA HIG	Academy	Academy	Yes			26/09/17	2		9	9	9	2
Ashford	4528 The Norton Knatchbull School	SEC	ACA GRA	Academy	Academy		21/03/17		28/11/12	2		9	9	9	2
Ashford	7069 The Wyvern School (Buxford)	SPE	C&L	Foundation	Non Academy		12/09/17		26/09/12	2		9	9	9	2
Ashford	4196 Towers School and Sixth Form Centre	SEC	ACA HIG	Academy	Academy				22/01/19	2		9	9	9	2
Ashford	2275 Victoria Road Primary School	PRI	PRI	Community	Non Academy		15/01/19	2	17/09/14	2		9	9	9	2
Ashford	2276 Willesborough Infant School	PRI	INF	Foundation	Non Academy		02/05/19	2	29/04/15	2		9	9	9	2
Ashford	5226 Willesborough Junior School	PRI	JUN	Foundation	Non Academy		09/01/18	2	08/05/14	2		9	9	9	2
Ashford	3346 Wittersham Church of England Primary School	PRI	PRI	Voluntary Aided	Non Academy Diocese of Ca	•	28/01/20	2	01/03/12	2		9	9	9	2
Ashford	3145 Woodchurch Church of England Primary School	PRI	PRI	· ·	Non Academy Diocese of Ca	interbury	22/02/18	2	14/03/13	2		9	9	9	2
Ashford	4007 Wye School	SEC	FRE SEC	Free	Academy		11/12/18	2	02/06/15) 2	1	9	9	9	2

	-	τ
	2	ט
- 1	۷	
	(D
	-	_
	١	٠

District	DfE School Name	School Type	School Sub Type	Status	Academy_Non Academy Diocese	SEN Unit	Short Inspection - Most Recent Date	INDST RECENT	Full Inspection - Most Recent Date	Full Inspection - Most Recent Overall Effectiveness	Full Inspection - Most Recent Category of Concern	Full Inspection - Most Recent Quality of Education	Full Inspection - Most Recent Behaviour and Attitudes	Full Inspection - Most Recent Personal Development	Full Inspection - Most Recent Effectiveness of leadership and management
Canterbury	3119 Adisham Church of England Primary School	PRI	ACA PRI	Academy	Academy Diocese of Canterbury		05/07/17		04/07/17	1		9	9	9	1
Canterbury	3120 Barham Church of England Primary School	PRI	PRI	Voluntary Controlled	Non Academy Diocese of Canterbury		09/10/19	2	29/03/11	2		9	9	9	2
Canterbury	5444 Barton Court Grammar School	SEC	ACA GRA	Academy	Academy				11/02/20	2		2	1	1	1
Canterbury	2258 Blean Primary School	PRI	PRI	Community	Non Academy		09/03/22	1	01/03/16	1		9	9	9	1
Canterbury	2569 Briary Primary School	PRI	ACA PRI	Academy	Academy				30/01/18	2		9	9	9	2
Canterbury	3122 Bridge and Patrixbourne Church of England Primary Sci	hc PRI	PRI	Voluntary Controlled	Non Academy Diocese of Canterbury		22/03/18	2	12/06/14	2		9	9	9	2
Canterbury	2259 Chartham Primary School	PRI	ACA PRI	Academy	Academy		07/11/19	2	27/01/16	2		9	9	9	2
Canterbury	3123 Chislet Church of England Primary School	PRI	PRI	Voluntary Controlled	Non Academy Diocese of Canterbury		19/04/17		06/03/13	2		9	9	9	2
Canterbury	2264 Hampton Primary School	PRI	ACA PRI	Academy	Academy				10/03/20	2		2	2	1	2
Canterbury	5448 Herne Bay High School	SEC	ACA HIG	Academy	Academy				23/01/18	2		9	9	9	2
Canterbury	2263 Herne Bay Infant School	PRI	INF	Community	Non Academy		04/12/19	2	20/04/16	2		9	9	9	2
Canterbury	5206 Herne Bay Junior School	PRI	JUN	Foundation	Non Academy		29/01/20	2	08/06/16	2		9	9	9	1
Canterbury	3295 Herne Church of England Infant and Nursery School	PRI	INF	Voluntary Controlled	Non Academy Diocese of Canterbury				28/09/21	1		1	1	1	1
Canterbury	3338 Herne Church of England Junior School	PRI	JUN	Voluntary Aided	Non Academy Diocese of Canterbury				22/03/16	1		9	9	9	1
Canterbury	2265 Hoath Primary School	PRI	PRI	Community	Non Academy		18/01/22	2	23/05/13	2		9	9	9	2
Canterbury	3910 Joy Lane Primary Foundation School	PRI	PRI	Foundation	Non Academy	Yes	19/10/18	2	06/02/14	2		9	9	9	2
Canterbury	3126 Littlebourne Church of England Primary School	PRI	PRI	Voluntary Controlled	Non Academy Diocese of Canterbury				22/05/19	2		9	9	9	2
Canterbury	2607 Parkside Community Primary School	PRI	PRI	Community	Non Academy				05/06/19	3		9	9	9	3
Canterbury	2026 Petham Primary School	PRI	ACA PRI	Academy	Academy		05/07/19	2	07/05/15	2		9	9	9	2
Canterbury	2098 Pilgrims' Way Primary School	PRI	ACA PRI	Academy	Academy				13/09/17	4	SWK	9	9	9	4
Canterbury	2048 Reculver Church of England Primary School	PRI	ACA PRI	Academy	Academy Diocese of Canterbury	Yes			03/07/18	1		9	9	9	1
Canterbury	4534 Simon Langton Girls' Grammar School	SEC	GRA	Voluntary Controlled	Non Academy		17/04/18	2	03/07/14	2		9	9	9	2
Canterbury	5412 Simon Langton Grammar School for Boys	SEC	GRA	Foundation	Non Academy	Yes			13/11/13	1		9	9	9	1
Canterbury	6911 Spires Academy	SEC	ACA HIG	Academy	Academy				17/05/17	2		9	9	9	2
Canterbury	3129 St Alphege Church of England Infant School	PRI	INF	Voluntary Controlled	Non Academy Diocese of Canterbury				21/11/17	2		9	9	9	2
Canterbury	5446 St Anselm's Catholic School, Canterbury	SEC	ACA WID	Academy	Academy Archdiocese of Southwark	Yes	29/03/17		05/02/14	2		9	9	9	2
Canterbury	2000 St Johns Church of England Primary School	PRI	PRI	Voluntary Controlled	Non Academy Diocese of Canterbury				18/09/18	2		9	9	9	2
Canterbury	3715 St Mary's Catholic Primary School, Whitstable	PRI	ACA PRI	Academy	Academy Archdiocese of Southwark		25/04/18	2	07/05/15	2		9	9	9	2
Canterbury	7063 St Nicholas' School		C&L	Community	Non Academy		12/07/18	2	19/03/14	2		9	9	9	2
Canterbury	3289 St Peter's Methodist Primary School		PRI	Voluntary Controlled	Non Academy		12/12/18	2	26/03/15	2		9	9	9	2
Canterbury	2611 St Stephen's Infant School		ACA INF	Academy	Academy		02/10/19	2	23/06/11	2		9	9	9	2
Canterbury	2608 St Stephen's Junior School	PRI	ACA JUN	Academy	Academy		14/11/17		16/05/13	2		9	9	9	2
Canterbury	3749 St Thomas' Catholic Primary School, Canterbury		PRI	Voluntary Aided	Non Academy Archdiocese of Southwark		15/09/21		13/01/16	1		9	9	9	1
Canterbury	3128 Sturry Church of England Primary School		ACA PRI	Academy	Academy Diocese of Canterbury		-,,		27/01/15	1		9	9	9	1
Canterbury	2643 Swalecliffe Community Primary School		PRI	Foundation	Non Academy		31/01/18	2	27/06/13	2		9	9	9	2
Canterbury	5426 The Archbishop's School		WID	Foundation	Non Academy Diocese of Canterbury	Yes			04/02/20	3		3	3	3	3
Canterbury	5421 The Canterbury Academy		ACA HIG	Academy	Academy	Yes			11/10/17	2		9	9	9	2
Canterbury	2654 The Canterbury Primary School		ACA PRI	Academy	Academy	Yes	23/05/17		23/05/12	2		9	9	9	2
Canterbury	7062 The Orchard School		SEMH	Foundation	Non Academy		07/10/21	2	12/07/16	2		9	9	9	2
Canterbury	4091 The Whitstable School		ACA HIG	Academy	Academy		, -,		20/02/18	2		9	9	9	2
Canterbury	2013 Water Meadows Primary School		ACA PRI	Academy	Academy				19/03/19	2		9	9	9	1
Canterbury	2268 Westmeads Community Infant School		INF	Community	Non Academy				10/10/07	 1		9	9	9	1
Canterbury	3339 Whitstable and Seasalter Endowed Church of England 3		JUN	Voluntary Aided	Non Academy Diocese of Canterbury		25/01/17		24/01/17	1		9	9	9	1
Canterbury	2269 Whitstable Junior School		JUN	Foundation	Non Academy		18/06/19	2	23/04/15	2		9	9	9	2
Canterbury	3130 Wickhambreaux Church of England Primary School		PRI		Non Academy Diocese of Canterbury		-0,00,10	-	25/02/15	1		9	9	9	1
Canternury		1	1	T. J. S. S. S. S. J. COLIGIONECO	process of culturally	1	1	1	,,	-	1	_	_	,	

-	τ
9	
٧	
(T
1	`

District		School Name	School Type		Status	Academy_Non Academy	Diocese	SEN Unit	Short Inspection - Most Recent Date	Short Inspection - Most Recent Overall Outcome	Full Inspection - Most Recent Date	Full Inspection - Most Recent Overall Effectiveness	Full Inspection - Most Recent Category of Concern		Full Inspection - Most Recent Behaviour and Attitudes	Full Inspection - Most Recent Personal Development	Full Inspection - Most Recent Effectiveness of leadership and management
Dartford	2120	Bean Primary School	PRI	PRI	Community	Non Academy					05/11/19	2		2	2	2	2
Dartford	d 2076	Cherry Orchard Primary Academy	PRI	ACA PRI	Academy	Academy		Yes			09/11/21	1		1	1	1	1
Dartford	d 2117	Dartford Bridge Community Primary School	PRI	ACA PRI	Academy	Academy					29/01/19	4	SM	9	9	9	4
Dartford	5406	Dartford Grammar School	SEC	ACA GRA	Academy	Academy					21/05/08	1		9	9	9	1
Dartford	5411	Dartford Grammar School for Girls	SEC	ACA GRA	Academy	Academy			20/10/21	1	21/06/16	1		9	9	9	1
Dartford	2069	Dartford Primary Academy	PRI	ACA PRI	Academy	Academy					23/01/18	2		9	9	9	2
Dartford	d 4026	Dartford Science & Technology College	SEC	HIG	Foundation	Non Academy			16/03/22	2	07/03/17	2		9	9	9	2
Dartford	d 5229	Fleetdown Primary Academy	PRI	ACA PRI	Academy	Academy		Yes			25/09/14	1		9	9	9	1
Dartford	d 2062	Greenlands Primary School	PRI	ACA PRI	Academy	Academy					10/06/15	2		9	9	9	2
Dartford	5213	Holy Trinity Church of England Primary School, Dartford	PRI	PRI	Voluntary Aided	Non Academy	Diocese of Rochester				20/09/17	2		9	9	9	2
Dartford	d 2500	Joydens Wood Infant School	PRI	ACA INF	Academy	Academy			10/05/18	2	05/06/14	2		9	9	9	2
Dartford	d 2438	Joydens Wood Junior School	PRI	ACA JUN	Academy	Academy			20/03/19	2	04/03/15	2		9	9	9	2
Dartford	d 2092	Knockhall Primary School	PRI	ACA PRI	Academy	Academy					18/09/19	3		3	3	2	2
Dartford	3296	Langafel Church of England Voluntary Controlled Primary	PRI	PRI	Voluntary Controlled	Non Academy	Diocese of Rochester	Yes	03/10/18	2	05/03/15	2		9	9	9	2
Dartford	d 6914	Longfield Academy	SEC	ACA WID	Academy	Academy		Yes			17/04/18	2		9	9	9	2
Dartford	3915	Manor Community Primary School	PRI	ACA PRI	Academy	Academy			31/10/18	2	07/11/13	2		9	9	9	1
Dartford	2066	Maypole Primary School	PRI	PRI	Community	Non Academy			12/06/18	2	03/10/13	2		9	9	9	2
Dartford	3914	Oakfield Primary Academy	PRI	ACA PRI	Academy	Academy		Yes			05/10/21	2		2	2	2	2
Dartford	d 3733	Our Lady's Catholic Primary School, Dartford	PRI	PRI	Voluntary Aided	Non Academy	Archdiocese of Southwark		12/02/20	2	23/02/12	2		9	9	9	2
Dartford	d 7044	Rowhill School	SPE	SEMH	Community	Non Academy			18/11/21	2	22/06/16	2		9	9	9	2
Dartford	3020	Sedley's Church of England Primary School	PRI	ACA PRI	Academy	Academy	Diocese of Rochester		03/11/21	2	26/09/11	2		9	9	9	2
Dartford	d 3728	St Anselm's Catholic Primary School	PRI	PRI	Voluntary Aided	Non Academy	Archdiocese of Southwark		19/06/19	2	14/03/11	2		9	9	9	2
Dartford	3021	Stone St Mary's CofE Primary School	PRI	ACA PRI	Academy	Academy	Diocese of Rochester		05/02/20	2	07/05/14	2		9	9	9	2
Dartford	5204	Sutton-At-Hone Church of England Primary School	PRI	ACA PRI	Academy	Academy	Diocese of Rochester		04/03/20	2	17/01/13	2		9	9	9	2
Dartford	d 2657	Temple Hill Primary Academy	PRI	ACA PRI	Academy	Academy		Yes			25/06/19	2		9	9	9	2
Dartford	d 2679	The Brent Primary School	PRI	ACA PRI	Academy	Academy					07/03/17	1		9	9	9	1
Dartford	2689	The Craylands School	PRI	PRI	Community	Non Academy			25/09/19	2	11/02/16	2		9	9	9	2
Dartford	d 4001	The Ebbsfleet Academy	SEC	ACA HIG	Academy	Academy					01/10/19	2		2	2	2	2
Dartford	2685	The Gateway Primary Academy	PRI	ACA PRI	Academy	Academy			17/01/17		11/09/12	2		9	9	9	2
Dartford	d 6910	The Leigh Academy	SEC	ACA WID	Academy	Academy		Yes			15/11/17	2		9	9	9	2
Dartford	4012	The Leigh UTC	SEC	FRE UTC	Free	Academy					01/02/17	2		9	9	9	1
Dartford	2684	Wentworth Primary School	PRI	ACA PRI	Academy	Academy			07/11/17		31/01/13	2		9	9	9	2
Dartford	d 2676	West Hill Primary Academy	PRI	ACA PRI	Academy	Academy			01/10/21	2	05/03/13	2		9	9	9	2
Dartford	2077	Westgate Primary School	PRI	ACA PRI	Academy	Academy					05/03/19	2		9	9	9	2
Dartford	6920	Wilmington Academy	SEC	ACA HIG	Academy	Academy		Yes	25/02/22	2	21/05/13	2		9	9	9	1
Dartford	5403	Wilmington Grammar School for Boys	SEC	ACA GRA	Academy	Academy			07/11/17		05/03/13	2		9	9	9	2
Dartford	5400	Wilmington Grammar School for Girls	SEC	ACA GRA	Academy	Academy			06/10/21		03/11/15	1		9	9	9	1
Dartford	5219	Wilmington Primary School	PRI	ACA PRI	Academy	Academy					19/06/19	2		9	9	9	2

Management Information, KCC 27/07/2022

τ	
a	
ā	
Ф	
7	
4	

District		School Name	Туре		Status	Academy_Non Academy	Diocese of Contrology	SEN Unit	Short Inspection - Most Recent Date	Short Inspection - Most Recent Overall Outcome	Date	Full Inspection - Most Recent Overall Effectiveness	Full Inspection - Most Recent Category of Concern	Quality of Education	Full Inspection - Most Recent Behaviour and Attitudes	Full Inspection - Most Recent Personal Development	Full Inspection - Most Recent Effectiveness of leadership and management
Dover		Ash Cartwright and Kelsey Church of England Primary School	+	PRI	Voluntary Aided	+	Diocese of Canterbury				24/09/19	2		2	2	2	2
Dover		Astor Secondary School	SEC	ACA HIG	Academy	Academy			10/05/17		28/01/20	3		3	2	<u>2</u> 9	2
Dover Dover		Aycliffe Community Primary School Aylesham Primary School	PRI PRI	PRI PRI	Community	Non Academy Non Academy			18/05/17		06/06/13 05/12/17	2		9	9	9	2
Dover		Barton Junior School	PRI	ACA JUN	Academy	Academy			05/12/18	2	03/12/17	2		9	9	9	2
Dover		Capel-le-Ferne Primary School	PRI	PRI	Community	Non Academy			03/12/10		29/03/22	2		2	2	2	2
Dover		Charlton Church of England Primary School	PRI	ACA PRI	Academy	Academy	Diocese of Canterbury				20/02/18	2		9	9	9	2
Dover		Deal Parochial Church of England Primary School	PRI	ACA PRI	Academy	Academy	Diocese of Canterbury		01/03/17		08/05/13	2		9	9	9	1
Dover		Dover Christ Church Academy	SEC	ACA HIG	Academy	Academy	, , , , , , , , , , , , , , , , , , , ,	Yes	3-73-7-1		12/03/19	3		9	9	9	2
Dover		Dover Grammar School for Boys	SEC	GRA	Foundation	Non Academy			16/10/19	2	02/02/16	2		9	9	9	2
Dover	4109	Dover Grammar School for Girls	SEC	GRA	Community	Non Academy					14/11/13	1		9	9	9	1
Dover	3356	Dover, St Mary's Church of England Primary School	PRI	PRI	Voluntary Aided	Non Academy	Diocese of Canterbury		21/03/17		06/12/12	2		9	9	9	2
Dover	6918	Duke of York's Royal Military School	SEC	ACA WID	Academy	Academy	,		26/04/18	2	30/04/14	2		9	9	9	2
Dover		Eastry Church of England Primary School	PRI	PRI	Voluntary Controlled		Diocese of Canterbury		, ,		16/10/19	3		3	3	2	2
Dover			SPE	SEMH	Foundation	Non Academy	,		19/10/17		18/10/17	2		9	9	9	2
Dover	2320	Eythorne Elvington Community Primary School	PRI	PRI	Community	Non Academy			02/05/19	2	11/06/15	2		9	9	9	2
Dover	3168	Goodnestone Church of England Primary School	PRI	PRI	Voluntary Controlled	d Non Academy	Diocese of Canterbury				16/01/19	2		9	9	9	2
Dover	4023	Goodwin Academy	SEC	ACA HIG	Academy	Academy		Yes			10/02/16	3		9	9	9	3
Dover	3916	Green Park Community Primary School	PRI	PRI	Community	Non Academy			01/02/17		31/01/17	1		9	9	9	1
Dover	3169	Guston Church of England Primary School	PRI	PRI	Voluntary Controlled	d Non Academy	Diocese of Canterbury		21/10/21	2	29/02/12	2		9	9	9	2
Dover	3911	Hornbeam Primary School	PRI	ACA PRI	Academy	Academy			18/07/18	2	27/03/14	2		9	9	9	2
Dover	3173	Kingsdown and Ringwould Church of England Primary Sc	PRI	ACA PRI	Academy	Academy	Diocese of Canterbury		15/09/21		21/01/16	1		9	9	9	1
Dover	2318	Langdon Primary School	PRI	PRI	Community	Non Academy			28/01/20	2	06/07/16	2		9	9	9	2
Dover	2321	Lydden Primary School	PRI	PRI	Community	Non Academy			05/02/19	2	12/02/15	2		9	9	9	2
Dover	3171	Nonington Church of England Primary School	PRI	PRI	Voluntary Controlled	Non Academy	Diocese of Canterbury				20/04/22	3		3	2	2	2
Dover	3172	Northbourne Church of England Primary School	PRI	ACA PRI	Academy	Academy	Diocese of Canterbury		14/09/16		25/01/12	2		9	9	9	2
Dover	7067	Portal House School	SPE	SEMH	Community	Non Academy			15/05/19	2	04/06/15	2		9	9	9	2
Dover	2322	Preston Primary School	PRI	PRI	Community	Non Academy			22/05/18	2	16/07/13	2		9	9	9	2
Dover		Priory Fields School	PRI	ACA PRI	Academy	Academy			20/11/18	2	20/06/13	2		9	9	9	2
Dover		River Primary School	PRI	PRI	Community	Non Academy		Yes			28/11/13	1		9	9	9	1
Dover		Sandown School	PRI	ACA PRI	Academy	Academy			21/11/17		13/03/13	2		9	9	9	2
Dover		Sandwich Infant School	PRI	ACA INF	Academy	Academy			28/02/17		24/04/13	2		9	9	9	2
Dover		Sandwich Junior School	PRI	JUN	Community	Non Academy			24/03/22	1	21/06/16	1		9	9	9	1
Dover		Sandwich Technology School	SEC	ACA HIG	Academy	Academy					01/05/19	2		9	9	9	2
Dover		Shatterlocks Infant and Nursery School	PRI	ACA INF	Academy	Academy	D: (C)				15/05/19	1		9	9	9	1
Dover		Sholden Church of England Primary School	PRI	ACA PRI	Academy	Academy	Diocese of Canterbury				08/07/15	2		9	9	9	2
Dover		Sibertswold Church of England Primary School at Shephe		PRI AGA GRA	Voluntary Controlled	-	Diocese of Canterbury				19/10/21	2		2	2	2	2
Dover		Sir Roger Manwood's School	SEC	ACA WID	Academy	Academy	Avaladia assa of Cavillaviani.				25/04/12	3		9	9	9	1
Dover		St Edmund's Catholic School	SEC	ACA WID	Academy	Academy	Archdiocese of Southwark		02/11/21	2	02/04/19			9	9	9	2
Dover		St Joseph's Catholic Primary School, Aylesham	PRI PRI	ACA PRI	Academy	Academy	Archdiocese of Southwark		02/11/21	2	19/10/10	2		9	9	9	1
Dover Dover		St Margaret's-at-Cliffe Primary School St Martin's School	PRI	PRI ACA PRI	Community Academy	Non Academy Academy			13/09/18	2	02/07/15 27/03/14	2		9	9	9	2
Dover		St Mary's Catholic Primary School	PRI	ACA PRI	Academy	Academy	Archdiocese of Southwark		20/04/17		09/05/13	2		9	9	9	2
Dover		St Richard's Catholic Primary School	PRI	ACA PRI	Academy	Academy	Archdiocese of Southwark		13/09/17		20/05/14	2		9	9	9	2
Dover		Temple Ewell Church of England Primary School	PRI	ACA PRI	Academy	•	Diocese of Canterbury		13/03/17		07/02/17	1		9	9	9	1
Dover		· · · · · · · · · · · · · · · · · · ·	PRI	ACA PRI	Academy	Academy	Diocese of Canterbury		13/12/16		05/10/11	2		9	9	9	2
Dover		Vale View Community School	PRI	ACA PRI	Academy	Academy	Diocese of Culterbury		13/12/10		26/04/22	2		2	2	2	2
Dover		Warden House Primary School	PRI	ACA PRI	Academy	Academy					02/12/14	1		9	9	9	1
Dover		White Cliffs Primary School	PRI	ACA PRI	Academy	Academy					08/01/19	2		9	9	9	2
Dover		Whitfield Aspen School	PRI	PRI	Community	Non Academy		Yes	12/09/19	2	25/06/12	2		9	9	9	2
Dover		Wingham Primary School	PRI	PRI	Community	Non Academy		1.55	17/11/21	2	28/02/12	2		9	9	9	2
Dover		Worth Primary School	PRI	ACA PRI	Academy	Academy			22/06/17	-	04/10/12	2		9	9	9	2

District	DfE School Name	Schoo Type	School Sub Type	Status	Academy_Non Academy	Diocese	SEN Unit	Short Inspection - Most Recent	Short Inspection - Most Recent Overall	Full Inspection - Most Recent	Full Inspection - Most Recent Overall	Full Inspection - Most Recent Category of		Full Inspection - Most Recent Behaviour	Full Inspection - Most Recent Personal	Full Inspection - Most Recent Effectiveness of leadership
								Date	Outcome	Date	Effectiveness	Concern	Education	and Attitudes	Development	and management
Folkestone and Hythe	5224 All Soul's Church of England Primary School	PRI	ACA PRI	Academy	Academy	Diocese of Canterbury		08/03/17		14/03/13	2		9	9	9	2
Folkestone and Hythe	1124 Birchwood	PRU	PRU	Community	Non Academy					05/02/19	2		9	9	9	2
Folkestone and Hythe	3146 Bodsham Church of England Primary School	PRI	PRI	Voluntary Controlled	Non Academy	Diocese of Canterbury				01/07/08	1		9	9	9	1
Folkestone and Hythe	2081 Brenzett Church of England Primary School	PRI	ACA PRI	Academy	Academy	Diocese of Canterbury				02/07/19	2		9	9	9	1
Folkestone and Hythe	5466 Brockhill Park Performing Arts College	SEC	ACA WID	Academy	Academy					12/10/21	2		2	2	2	2
Folkestone and Hythe	3137 Brookland Church of England Primary School	PRI	PRI	Voluntary Controlled	Non Academy	Diocese of Canterbury		22/11/17		24/04/13	2		9	9	9	2
Folkestone and Hythe	3904 Castle Hill Community Primary School	PRI	PRI	Community	Non Academy		Yes			12/10/21	3		3	2	2	3
Folkestone and Hythe	2510 Cheriton Primary School	PRI	PRI	Foundation	Non Academy			30/10/19	2	27/01/11	2		9	9	9	2
Folkestone and Hythe	3148 Christ Church Cep Academy, Folkestone	PRI	ACA PRI	Academy	Academy	Diocese of Canterbury		26/06/19	2	14/10/15	2		9	9	9	2
Folkestone and Hythe	2650 Dymchurch Primary School	PRI	ACA PRI	Academy	Academy					26/04/22	3		3	2	3	3
Folkestone and Hythe	3347 Elham Church of England Primary School	PRI	PRI	Voluntary Aided	Non Academy	Diocese of Canterbury		19/04/17		24/01/13	2		9	9	9	2
Folkestone and Hythe	4020 Folkestone Academy	SEC	ACA HIG	Academy	Academy					20/04/22	2		2	2	2	1
Folkestone and Hythe	3349 Folkestone St. Mary's Church of England Primary Acaden	PRI	ACA PRI	Academy	Academy	Diocese of Canterbury		20/10/21	2	21/09/16	2		9	9	9	2
Folkestone and Hythe	3149 Folkestone, St Martin's Church of England Primary School	PRI	PRI	Voluntary Controlled	Non Academy	Diocese of Canterbury				23/04/15	1		9	9	9	1
Folkestone and Hythe	3150 Folkestone, St Peter's Church of England Primary School		PRI			Diocese of Canterbury		26/06/19	2	18/11/15	2		9	9	9	2
Folkestone and Hythe	5218 Greatstone Primary School	PRI	PRI	-	Non Academy	,		07/02/17		17/05/12	2		9	9	9	2
Folkestone and Hythe	5225 Harcourt Primary School	PRI	PRI		Non Academy			06/10/21	2	13/03/13	2		9	9	9	2
Folkestone and Hythe	2298 Hawkinge Primary School	PRI	PRI		Non Academy			, ,		11/06/19	1		9	9	9	1
Folkestone and Hythe	3902 Hythe Bay CofE Primary School	PRI	PRI		<u> </u>	Diocese of Canterbury	Yes	05/12/17		23/01/13	2		9	9	9	2
Folkestone and Hythe	2059 Lydd Primary School	PRI	ACA PRI	-	Academy	,				21/03/18	2		9	9	9	2
Folkestone and Hythe	3154 Lyminge Church of England Primary School	PRI	PRI	•	,	Diocese of Canterbury				17/07/18	2		9	9	9	2
Folkestone and Hythe	3155 Lympne Church of England Primary School	PRI	PRI		· ·	Diocese of Canterbury		14/10/21	2	14/03/12	2		9	9	9	2
Folkestone and Hythe	2039 Martello Primary	PRI	ACA PRI	· ·	Academy	Diocese of Cartersary	Yes	11/10/21		08/03/22	2		2	2	2	2
Folkestone and Hythe	2087 Morehall Primary School and Nursery	PRI	ACA PRI	-	Academy		Yes			01/10/19	2		2	2	2	2
Folkestone and Hythe	2296 Mundella Primary School	PRI	ACA PRI	•	Academy		165			26/02/20	3		3	3	2	2
Folkestone and Hythe	2524 Palmarsh Primary School	PRI	PRI	· · · · · · · · · · · · · · · · · · ·	Non Academy			02/10/19	2	15/03/16	2		9	9	9	2
Folkestone and Hythe	3350 Saltwood CofE Primary School	PRI	PRI	*		Diocese of Canterbury		02/10/13		12/07/07	1		9	9	9	1
Folkestone and Hythe	2545 Sandgate Primary School	PRI	PRI	· '	Non Academy	blocese of carterbary				15/09/21	2		2	2	2	2
Folkestone and Hythe	3153 Seabrook Church of England Primary School	PRI	PRI	· · · · · · · · · · · · · · · · · · ·	· ·	Diocese of Canterbury				13/07/11	1		9	9	9	1
Folkestone and Hythe	2300 Sellindge Primary School	PRI	PRI		Non Academy	blocese of Cariterbury				10/06/09	1		9	<u> </u>	9	1
Folkestone and Hythe	3160 Selsted Church of England Primary School	PRI	PRI	· ·		Diocese of Canterbury		06/06/17		08/05/13	2		9	g	9	2
Folkestone and Hythe	3718 St Augustine's Catholic Primary School	PRI	PRI	· '	· · · · · · · · ·	Archdiocese of Southwark		28/09/18	2	12/03/15	2		9	9	9	2
-		-	ACA PRI	•		Diocese of Canterbury		20/03/10			1		9	9	9	1
Folkestone and Hythe	3348 St Eanswythe's Church of England Primary School2078 St Nicholas Church of England Primary Academy	PRI PRI	ACA PRI	•	· · · · · ·	Diocese of Canterbury Diocese of Canterbury				12/03/19 22/05/19	J T		9	9	9	2
Folkestone and Hythe		+		· ·		· · · · · · · · · · · · · · · · · · ·		10/10/17		1	2			9		
Folkestone and Hythe	5216 Stella Maris Catholic Primary School	PRI	ACA PRI	,	· · ·	Archdiocese of Southwark		10/10/17		05/12/13	2		9	9 9	9	2
Folkestone and Hythe	3158 Stelling Minnis Church of England Primary School	PRI	PRI	Voluntary Controlled	•	Diocese of Canterbury		14/03/17		13/12/12	2		9	9	9	2
Folkestone and Hythe	3159 Stowting Church of England Primary School	PRI	PRI	· ·	<u> </u>	Diocese of Canterbury				12/11/19	2		2	1	2	2
Folkestone and Hythe	7043 The Beacon Folkestone	SPE	C&L		Non Academy			22/05/40	2	12/02/19	1		9	9	9	1
Folkestone and Hythe	2692 The Churchill School	PRI	PRI		Non Academy			23/05/19	2	19/05/15	2		9	9	9	2
Folkestone and Hythe	5437 The Folkestone School for Girls	SEC	ACA GRA	•	Academy			47/22/15		11/10/12	1		9	9	9	1
Folkestone and Hythe	4101 The Harvey Grammar School	SEC	ACA GRA	•	Academy			17/03/16		16/03/16	1		9	9	9	1
Folkestone and Hythe	6909 The Marsh Academy	SEC	ACA WID	Academy	Academy		Yes	07/02/17		30/04/13	2		9	9	9	2

	-	7
	ς	ľ
((
	(
		•

District		School Name	School School Type Type	Status	Academy_Non Academy	Diocese	SEN Unit	Date	Short Inspection - Most Recent Overall Outcome	Full Inspection - Most Recent Date	Full Inspection - Most Recent Overall Effectiveness	Full Inspection - Most Recent Category of Concern	Full Inspection - Most Recent Quality of Education	Full Inspection - Most Recent Behaviour and Attitudes	Full Inspection - Most Recent Personal Development	Full Inspection - Most Recent Effectiveness of leadership and management
Gravesham		Cecil Road Primary and Nursery School	PRI PRI	Foundation	Non Academy			05/12/19	2	12/05/16	2		9	9	9	2
Gravesham	2019	Chantry Community Academy	PRI ACA PR	Academy	Academy			27/01/22	2	06/12/16	2		9	9	9	2
Gravesham		Cobham Primary School	PRI PRI	Community	Non Academy					14/11/12	1		9	9	9	1
Gravesham	2024	Copperfield Academy	PRI ACA PR	Academy	Academy					05/05/21	2		2	2	2	2
Gravesham	2110	Culverstone Green Primary School	PRI ACA PR	Academy	Academy			18/10/18	2	18/09/14	2		9	9	9	2
Gravesham	5465	Gravesend Grammar School	SEC ACA GR	A Academy	Academy					25/06/15	1		9	9	9	1
Gravesham	2109	Higham Primary School	PRI PRI	Community	Non Academy			06/06/18	2	03/10/13	2		9	9	9	2
Gravesham	5202	Holy Trinity Church of England Primary School	PRI ACA PR	Academy	Academy	Diocese of Rochester				12/09/18	2		9	9	9	2
Gravesham	7039	Ifield School	SPE C&L	Foundation	Non Academy			01/05/18	1	04/02/14	1		9	9	9	1
Gravesham	2063	Istead Rise Primary School	PRI ACA PR	Academy	Academy					25/09/18	2		9	9	9	1
Gravesham	2674	King's Farm Primary School	PRI PRI	Community	Non Academy		Yes			22/05/18	2		9	9	9	2
Gravesham	2116	Lawn Primary School	PRI PRI	Foundation	Non Academy			14/11/17		20/03/13	2		9	9	9	2
Gravesham	5467	Mayfield Grammar School, Gravesend	SEC ACA GR	A Academy	Academy					11/06/13	1		9	9	9	1
Gravesham	2656	Meopham Community Academy	PRI ACA PR	Academy	Academy			16/10/18	2	25/11/14	2		9	9	9	2
Gravesham	4004	Meopham School	SEC ACA HIG	Academy	Academy		Yes			22/01/19	1		9	9	9	1
Gravesham	1132	North West Kent Alternative Provision Service	PRU ACA PR	J Academy	Academy					11/12/19	3		3	2	1	2
Gravesham	1001	Northfleet Nursery School	NUR NUR	Community	Non Academy			25/01/17		10/09/13	1		9	9	9	1
Gravesham	4040	Northfleet School for Girls	SEC HIG	Foundation	Non Academy			02/03/22	2	26/09/12	2		9	9	9	2
Gravesham	5456	Northfleet Technology College	SEC HIG	Foundation	Non Academy			24/01/17		24/10/12	2		9	9	9	2
Gravesham	2525	Painters Ash Primary School	PRI PRI	Foundation	Non Academy					07/06/17	2		9	9	9	2
Gravesham	2462	Riverview Infant School	PRI ACA INF	Academy	Academy					07/12/21	2		2	2	1	2
Gravesham	2096	Riverview Junior School	PRI ACA JUI	I Academy	Academy					08/02/22	2		2	1	1	1
Gravesham	2107	Rosherville Church of England Academy	PRI ACA PR	Academy	Academy	Diocese of Rochester				19/09/17	3		9	9	9	3
Gravesham	5404	Saint George's Church of England School	SEC ACA WI) Academy	Academy	Diocese of Rochester		21/02/17		02/05/13	2		9	9	9	1
Gravesham	2431	Shears Green Junior School	PRI JUN	Foundation	Non Academy			28/11/17		18/10/12	2		9	9	9	2
Gravesham	3019	Shorne Church of England Primary School	PRI ACA PR	Academy	Academy	Diocese of Rochester		03/10/17		04/10/12	2		9	9	9	2
Gravesham	2509	Singlewell Primary School	PRI PRI	Community	Non Academy			22/11/17		18/04/13	2		9	9	9	2
Gravesham	5210	St Botolph's Church of England Primary School	PRI ACA PR	Academy	Academy	Diocese of Rochester				13/09/17	2		9	9	9	2
Gravesham	5461	St John's Catholic Comprehensive	SEC WID	Voluntary Aided	Non Academy	Archdiocese of Southwark		15/05/18	2	12/11/14	2		9	9	9	2
Gravesham	3708	St John's Catholic Primary School, Gravesend	PRI ACA PR	Academy	Academy	Archdiocese of Southwark		17/04/18	2	15/07/14	2		9	9	9	2
Gravesham	5222	St Joseph's Catholic Primary School, Northfleet	PRI ACA PR	Academy	Academy	Archdiocese of Southwark				06/05/09	1		9	9	9	1
Gravesham	5407	Thamesview School	SEC HIG	Foundation	Non Academy		Yes			19/06/18	2		9	9	9	2
Gravesham	2029	Tymberwood Academy	PRI ACA PR	Academy	Academy		Yes	03/03/22	2	22/02/17	2		9	9	9	1
Gravesham	2519	Vigo Village School	PRI PRI	Community	Non Academy			06/11/19	2	27/01/11	2		9	9	9	2
Gravesham	2658	Westcourt Primary School	PRI ACA PR	Academy	Academy			27/11/19	2	07/03/13	2		9	9	9	2
Gravesham	3900	Whitehill Primary School	PRI ACA PR	Academy	Academy					23/03/22	3		3	3	3	3
Gravesham	2666	Wrotham Road Primary School	PRI ACA PR	Academy	Academy					06/07/16	2		9	9	9	2

District	DfE School Name	School Type		Status	Academy_Non Academy	Diocese		Short spection - ost Recent Date	Short Inspection - Most Recent Overall Outcome	Full Inspection - Most Recent Date		Full Inspection - Most Recent Category of Concern	Full Inspection - Most Recent Quality of Education	Full Inspection - Most Recent Behaviour and Attitudes	Full Inspection - Most Recent Personal Development	Full Inspection - Most Recent Effectiveness of leadership and management
Maidstone	5209 Allington Primary School	PRI	ACA PRI	Academy	Academy					19/11/08	1		9	9	9	1
Maidstone	2027 Archbishop Courtenay Primary School	PRI	ACA PRI	Academy	-	Diocese of Canterbury				10/07/19	3		9	9	9	3
Maidstone	2080 Barming Primary School	PRI	ACA PRI	Academy	Academy					08/05/19	2		9	9	9	2
Maidstone	2161 Boughton Monchelsea Primary School	PRI	PRI	Community	Non Academy					13/03/18	2		9	9	9	2
Maidstone	7032 Bower Grove School	SPE	SEMH	Foundation	Non Academy					18/09/19	1		1	1	1	1
Maidstone	3061 Bredhurst Church of England Voluntary Controlled P		PRI	•	-	Diocese of Rochester				01/12/11	1		9	9	9	1
Maidstone	2171 Brunswick House Primary School	PRI	PRI	Community	Non Academy			20/11/17		27/02/18	2		9	9	9 0	2
Maidstone	6913 Cornwallis Academy	SEC	ACA HIG ACA PRI	Academy	Academy		2	29/11/17		28/11/17	2		9	9	9 0	2
Maidstone	2677 Coxheath Primary School 2163 East Farleigh Primary School	PRI PRI	PRI	Academy	Academy					25/02/15 22/01/19	2		9	9	<u>9</u>	2
Maidstone Maidstone	7056 Five Acre Wood School	SPE	C&L	Community Foundation	Non Academy Non Academy			28/03/19	1	25/03/15	1		9	9	9	1
Maidstone	3898 Greenfields Community Primary School	PRI	PRI	Community	Non Academy		2	20/03/19	1	14/05/19	2		9	9	<u>9</u>	2
Maidstone	3067 Harrietsham Church of England Primary School	PRI	PRI	,	- '	Diocese of Canterbury	1	12/06/18	2	20/11/13	2		9	9	<u>9</u>	2
Maidstone	2165 Headcorn Primary School	PRI	PRI	Community	Non Academy	Diocese of Cariterbury		12/00/10	۷	04/05/22	2		3	2	<u> </u>	2
Maidstone	2166 Hollingbourne Primary School	PRI	PRI	Community	Non Academy			01/03/22	2	04/03/22	2		9	9	2 	2
Maidstone	3323 Hunton Church of England Primary School	PRI	PRI	Voluntary Aided	-	Diocese of Rochester		12/05/21	2	21/09/11	2		9	9	<u>9</u>	2
Maidstone	4058 Invicta Grammar School	SEC	ACA GRA	Academy	Academy	Diocese of Rochester		12/03/21		20/09/11	1		9	9	<u> </u>	1
Maidstone	2043 Jubilee Primary School	PRI	FRE PRI	Free	Academy					04/07/17	1		9	9	<u> </u>	1
Maidstone	2578 Kingswood Primary School	PRI	PRI	Community	Non Academy		1	16/03/17		15/05/13	2		9	9	<u> </u>	2
Maidstone	3091 Laddingford St Mary's Church of England Voluntary		PRI	<u> </u>	-	Diocese of Rochester	+	12/07/17		20/06/13	2		9	9	9	2
Maidstone	2073 Langley Park Primary Academy	PRI	ACA PRI	Academy	Academy	Diocese of Rochester	Yes	12/07/17		18/06/19	2		9	9	9	1
Maidstone	3069 Leeds and Broomfield Church of England Primary Sc		PRI	Voluntary Controlled	•	Diocese of Canterbury	+	19/10/21	2	19/10/16	2		9	9	g	2
Maidstone	2168 Lenham Primary School	PRI	PRI	Community	Non Academy	blocese of carterbary		05/06/18	2	10/10/13	2		9	9	g	2
Maidstone	2044 Loose Primary School	PRI	ACA PRI	Academy	Academy			28/04/22	2	16/11/16	1		9	9	9	1
Maidstone	2520 Madginford Primary School	PRI	PRI	Community	Non Academy			20/01/22		07/06/17	2		9	9	9	2
Maidstone	1127 Maidstone and Malling Alternative Provision	PRU	PRU	Community	Non Academy					05/11/19	2		2	2	1	2
Maidstone	4522 Maidstone Grammar School	SEC	GRA	Foundation	Non Academy					15/01/19	2		9	9	9	2
Maidstone	4523 Maidstone Grammar School for Girls	SEC	GRA	Foundation	Non Academy					19/05/09	1		9	9	9	1
Maidstone	3372 Maidstone, St John's Church of England Primary Sch		ACA PRI	Academy	-	Diocese of Canterbury				15/07/15	1		9	9	9	1
Maidstone	3072 Maidstone, St Michael's Church of England Junior Sc		JUN	Voluntary Controlled		Diocese of Canterbury				13/03/18	2		9	9	9	2
Maidstone	2183 Marden Primary Academy	PRI	ACA PRI	Academy	Academy	Brocese or carrendary	1	16/10/19	2	09/03/16	2		9	9	9	2
Maidstone	2007 Molehill Primary Academy	PRI	ACA PRI	Academy	Academy		Yes	10/10/15		30/01/18	2		9	9	9	2
Maidstone	6912 New Line Learning Academy	SEC	ACA HIG	Academy	Academy		. 55			12/11/19	2		2	2	2	2
Maidstone	2175 North Borough Junior School	PRI	JUN	Community	Non Academy		1	17/07/18	2	24/06/14	2		9	9	9	2
Maidstone	2003 Oaks Primary Academy	PRI	ACA PRI	Academy	Academy			, ., 10	-	21/00/11	1		1	1	1	1
Maidstone	5422 Oakwood Park Grammar School	SEC	ACA GRA	Academy	Academy					06/02/19	2		9	9	9	2
Maidstone	3906 Palace Wood Primary School	PRI	PRI	Community	Non Academy					04/07/17	2		9	9	9	2
Maidstone	2176 Park Way Primary School	PRI	PRI	Community	Non Academy		1	13/11/18	2	15/01/15	2		9	9	9	2
Maidstone	2169 Platts Heath Primary School	PRI	PRI	Community	Non Academy			-,, 10	<u> </u>	20/04/22	2		2	2	2	2
Maidstone	5203 Roseacre Junior School	PRI	JUN	Foundation	Non Academy		1	18/05/16		17/05/16	1		9	9	9	1
Maidstone	2552 Sandling Primary School	PRI	PRI	Community	Non Academy		+	05/02/20	2	14/03/12	2		9	9	9	2
Maidstone	2586 Senacre Wood Primary School	PRI	PRI	Community	Non Academy			04/12/19	2	13/01/16	2		9	9	9	2
Maidstone	2180 South Borough Primary School	PRI	ACA PRI	Academy	Academy			, ,	-	16/01/18	2		9	9	9	2
Maidstone	4000 St Augustine Academy	SEC	ACA HIG	Academy	•	Diocese of Canterbury	Yes			20/02/18	2		9	9	9	2
Maidstone	5207 St Francis' Catholic Primary School, Maidstone	PRI	PRI	Voluntary Aided	· '	Archdiocese of Southwark		18/09/18	2	28/01/15	2		9	9	9	2
Maidstone	3090 St Margaret's, Collier Street Church of England Volu		PRI		- '	Diocese of Rochester		16/03/17		16/07/13	2		9	9	9	2
Maidstone	3073 St Michael's Church of England Infant School Maidst		INF	 	-	Diocese of Canterbury				28/01/14	1		9	9	9	1
Maidstone	2474 St Paul's Infant School	PRI	INF	Community	Non Academy	- 1	1	15/01/20	2	14/06/16	2		9	9	9	2
Maidstone	5432 St Simon Stock Catholic School	SEC	ACA WID	Academy	-	Archdiocese of Southwark		13/10/21	2	21/01/10	2		9	9	9	1
Maidstone	2192 Staplehurst School	PRI	PRI	Community	Non Academy					25/01/22	2		2	2	2	2
Maidstone	2193 Sutton Valence Primary School	PRI	PRI	Community	Non Academy					05/12/17	2		9	9	9	2
Maidstone	2041 The Holy Family Catholic Primary School	PRI	ACA PRI	Academy	-	Archdiocese of Southwark				17/09/19	3		3	3	2	3

Latest Ofsted Inspections as at 30th June 2022

District	DfE School Name	School Type	School Sub Type	Status	Academy_Non Academy	Diocese	SEN Unit	Short Inspection - Most Recent Date	Short Inspection - Most Recent Overall Outcome	Full Inspection - Most Recent Date	Full Inspection - Most Recent Overall Effectiveness	Full Inspection - Most Recent Category of Concern	Full Inspection - Most Recent Quality of Education	Full Inspection - Most Recent Behaviour and Attitudes	Full Inspection - Most Recent Personal Development	Full Inspection - Most Recent Effectiveness of leadership and management
Maidstone	4015 The Lenham School	SEC	ACA HIG	Academy	Academy					05/11/19	2		2	2	2	2
Maidstone	5401 The Maplesden Noakes School	SEC	ACA HIG	Academy	Academy			14/11/18	2	25/09/13	2		9	9	9	2
Maidstone	3081 Thurnham Church of England Infant School	PRI	INF	Voluntary Contr	olled Non Academy	Diocese of Canterbury				29/04/09	1		9	9	9	1
Maidstone	2008 Tiger Primary School	PRI	FRE PRI	Free	Academy					05/11/19	3		3	3	2	3
Maidstone	2004 Tree Tops Primary Academy	PRI	ACA PRI	Academy	Academy					11/06/19	2		9	9	9	1
Maidstone	3083 Ulcombe Church of England Primary School	PRI	PRI	Voluntary Contr	olled Non Academy	Diocese of Canterbury		27/11/19	2	27/04/16	2		9	9	9	2
Maidstone	2172 Valley Invicta Primary School At East Borough	PRI	ACA PRI	Academy	Academy		Yes	14/10/21	2	07/05/15	2		9	9	9	2
Maidstone	4249 Valley Park School	SEC	ACA HIG	Academy	Academy					04/03/20	2		2	2	2	2
Maidstone	2653 West Borough Primary School	PRI	PRI	Community	Non Academy					20/06/17	2		9	9	9	1
Maidstone	3092 Yalding, St Peter and St Paul Church of England Volun	tar PRI	PRI	Voluntary Contr	olled Non Academy	Diocese of Rochester				29/01/19	2		9	9	9	2

Page /

τ
Ø.
Ċ
Œ
_
ď
a

District	DfE School Name	School S Type	School Sub Type	Status	Academy_Non Academy	Diocese	SEN Unit	Short Inspection - Most Recent Date	Short Inspection - Most Recent Overall Outcome	Full Inspection - Most Recent Date	Full Inspection - Most Recent Overall Effectiveness	Full Inspection - Most Recent Category of Concern		Full Inspection - Most Recent Behaviour and Attitudes	Full Inspection - Most Recent Personal Development	Full Inspection - Most Recent Effectiveness of leadership and management
Sevenoaks	2141 Amherst School		ACA JUN	Academy	Academy			17/01/19	2	26/02/15	2		9	9	9	1
Sevenoaks	3307 Chevening, St Botolph's Church of England Voluntary A	Aid PRI F	PRI	Voluntary Aided	Non Academy	Diocese of Rochester				26/11/19	2		2	2	2	2
Sevenoaks	3025 Chiddingstone Church of England School	PRI A	ACA PRI	Academy	Academy	Diocese of Rochester				26/03/15	1		9	9	9	1
Sevenoaks	3055 Churchill Church of England Voluntary Controlled Prima	ary PRI F	PRI	Voluntary Control	led Non Academy	Diocese of Rochester				04/12/19	2		2	2	2	2
Sevenoaks	2088 Crockenhill Primary School	PRI F	PRI	Community	Non Academy			27/03/19	2	24/03/15	2		9	9	9	2
Sevenoaks	3054 Crockham Hill Church of England Voluntary Controlled		PRI	Voluntary Control	led Non Academy	Diocese of Rochester		06/02/18	2	19/06/13	2		9	9	9	2
Sevenoaks	3896 Downsview Community Primary School		PRI	Community	Non Academy			08/01/20	2	07/03/12	2		9	9	9	2
Sevenoaks	2130 Dunton Green Primary School	PRI F	PRI	Community	Non Academy					17/07/18	2		9	9	9	2
Sevenoaks	2099 Edenbridge Primary School	PRI A	ACA PRI	Academy	Academy					28/11/17	4	SM	9	9	9	4
Sevenoaks	3015 Fawkham Church of England Voluntary Controlled Prim	nar PRI 🛭 F	PRI	Voluntary Control	led Non Academy	Diocese of Rochester		04/07/18	2	12/11/13	2		9	9	9	2
Sevenoaks	3313 Fordcombe Church of England Primary School	PRI A	ACA PRI	Academy	Academy	Diocese of Rochester				10/02/16	2		9	9	9	2
Sevenoaks	2134 Four Elms Primary School		PRI	Community	Non Academy					15/10/19	2		2	1	2	2
Sevenoaks	2133 Halstead Community Primary School	PRI A	ACA PRI	Academy	Academy					26/11/19	3		3	2	2	3
Sevenoaks	2511 Hartley Primary Academy	PRI A	ACA PRI	Academy	Academy			03/02/22		09/03/16	1		9	9	9	1
Sevenoaks	3312 Hever Church of England Voluntary Aided Primary Scho	oo PRI F	PRI	Voluntary Aided	Non Academy	Diocese of Rochester				22/03/22	3		3	2	2	3
Sevenoaks	3907 Hextable Primary School	PRI F	PRI	Community	Non Academy					20/03/18	2		9	9	9	2
Sevenoaks	2615 High Firs Primary School	PRI F	PRI	Community	Non Academy			01/02/18	2	15/07/14	2		9	9	9	2
Sevenoaks	2001 Horizon Primary Academy	PRI A	ACA PRI	Academy	Academy					14/11/18	2		9	9	9	2
Sevenoaks	5215 Horton Kirby Church of England Primary School	PRI A	ACA PRI	Academy	Academy	Diocese of Rochester		04/03/20	2	25/02/15	2		9	9	9	2
Sevenoaks	3318 Ide Hill Church of England Primary School	PRI F	PRI	Voluntary Aided	Non Academy	Diocese of Rochester		04/04/19	2	09/06/15	2		9	9	9	2
Sevenoaks	2136 Kemsing Primary School	PRI F	PRI	Community	Non Academy			23/03/17		04/07/13	2		9	9	9	2
Sevenoaks	6905 Knole Academy	SEC A	ACA HIG	Academy	Academy					20/09/17	2		9	9	9	2
Sevenoaks	3317 Lady Boswell's Church of England Voluntary Aided Prim	nai PRI F	PRI	Voluntary Aided	Non Academy	Diocese of Rochester				04/06/08	1		9	9	9	1
Sevenoaks	2137 Leigh Primary School		PRI	Community	Non Academy					21/09/21	3		3	2	2	3
Sevenoaks	7066 Milestone Academy	SPE A	ACA SEMH	Academy	Academy			18/12/19	1	15/11/11	1		9	9	9	1
Sevenoaks	2682 New Ash Green Primary School	PRI F	PRI	Community	Non Academy			25/02/22	2	27/11/12	2		9	9	9	2
Sevenoaks	4031 Orchards Academy	SEC A	ACA WID	Academy	Academy		Yes	02/07/21	2	08/02/12	2		9	9	9	2
Sevenoaks	2138 Otford Primary School	PRI F	PRI	Community	Non Academy			16/05/18	2	14/11/13	2		9	9	9	2
Sevenoaks	5217 Our Lady of Hartley Catholic Primary School, Hartley, L	_or PRI _ A	ACA PRI	Academy	Academy	Archdiocese of Southwark				21/11/13	1		9	9	9	1
Sevenoaks	3314 Penshurst Church of England Voluntary Aided Primary S	Sc PRI F	PRI	Voluntary Aided	Non Academy	Diocese of Rochester		11/07/17		01/05/13	2		9	9	9	2
Sevenoaks	2459 Riverhead Infants' School	PRI I	INF	Community	Non Academy					21/01/09	1		9	9	9	1
Sevenoaks	3035 Seal Church of England Voluntary Controlled Primary S		PRI	Voluntary Control	led Non Academy	Diocese of Rochester		20/01/22	2	03/10/11	2		9	9	9	2
Sevenoaks	2632 Sevenoaks Primary School		PRI	Community	Non Academy			28/11/17		18/04/13	2		9	9	9	2
Sevenoaks	2148 Shoreham Village School		PRI	Community	Non Academy			26/03/19	2	17/03/15	2		9	9	9	2
Sevenoaks	5214 St Bartholomew's Catholic Primary School, Swanley		PRI	Voluntary Aided	Non Academy	Archdiocese of Southwark		05/05/22	2	27/06/13	2		9	9	9	2
Sevenoaks	3037 St John's Church of England Primary School, Sevenoak		PRI	Voluntary Control	led Non Academy	Diocese of Rochester		10/02/22	2	12/03/12	2		9	9	9	2
Sevenoaks	3303 St Katharine's Knockholt Church of England Voluntary A		PRI	Voluntary Aided	Non Academy	Diocese of Rochester		22/02/17		05/02/13	2		9	9	9	2
Sevenoaks	3201 St Lawrence Church of England Primary School		PRI	Voluntary Control	led Non Academy	Diocese of Rochester		20/09/17		17/01/13	2		9	9	9	2
Sevenoaks	3373 St Mary's Church of England Voluntary Aided Primary S		PRI	Voluntary Aided	Non Academy	Diocese of Rochester				25/04/17	2		9	9	9	2
Sevenoaks	3010 St Pauls' Church of England Voluntary Controlled Prima	1	PRI	Voluntary Control	led Non Academy	Diocese of Rochester		28/01/20	2	19/05/16	2		9	9	9	2
Sevenoaks	3751 St Thomas' Catholic Primary School, Sevenoaks		ACA PRI	Academy		Archdiocese of Southwark				11/02/14	1		9	9	9	1
Sevenoaks	3043 Sundridge and Brasted Church of England Voluntary Co		PRI	Voluntary Control	led Non Academy	Diocese of Rochester				05/11/19	3		3	3	2	3
Sevenoaks	2089 The Anthony Roper Primary School		PRI	Foundation	Non Academy			27/06/19	2	09/07/15	2		9	9	9	2
Sevenoaks	4006 Trinity School		FRE SEC	Free	Academy			02/10/18	2	23/06/15	2		9	9	9	2
Sevenoaks	7021 Valence School		P&S	Foundation	Non Academy					03/12/19	2		2	1	1	2
Sevenoaks	2147 Weald Community Primary School		PRI	Community	Non Academy			04/03/20	2	06/10/11	2		9	9	9	2
Sevenoaks	3298 West Kingsdown CofE VC Primary School	PRI F	PRI	Voluntary Control	led Non Academy	Diocese of Rochester				13/11/18	2		9	9	9	2

	τ
	تو
C	0
-	Φ
	\sim
	$\underline{\alpha}$
	C

									Short		Full	Full	Full	Full	Full	Full Inspection -
								Short	Inspection -	Full	Inspection -	Inspection -	Inspection -	Inspection -	Inspection -	Most Recent
District	DfE School Name	Type	School Sub Type	Status	Academy_Non Academy	Diocese	SEN Uni	Inspection - Most Recent	Most Recent	Inspection - Most Recent	Most Recent		Most Recent	Most Recent Behaviour	Most Recent	Effectiveness
		Турс	Турс		Academy			Date	Overall	Date	Overall	Category of	Quality of	and	Personal	of leadership
									Outcome		Effectiveness	Concern	Education	Attitudes	Development	and management
								/ - / -	_		_		_		_	
Swale	3328 Bapchild and Tonge Church of England Primary School a		PRI	Voluntary Aided		Diocese of Canterbury		17/07/19	2	30/04/15	2		9	9	9	2
Swale	2223 Bobbing Village School	_	ACA PRI	Academy	Academy			11/05/17		09/05/17	1		9	9	9	1
Swale	3329 Borden Church of England Primary School		ACA PRI	Academy	Academy	Diocese of Canterbury			_	12/03/08	1		9	9	9	1
Swale	4527 Borden Grammar School		ACA GRA	Academy	Academy			24/11/21	2	12/11/13	2		9	9	9	2
Swale	3282 Boughton-under-Blean and Dunkirk Primary School		PRI	Voluntary Controll				11/07/19	2	15/10/15	2		9	9	9	2
Swale	3330 Bredgar Church of England Primary School		ACA PRI	Academy	Academy	Diocese of Canterbury		12/01/22	2	01/02/12	2		9	9	9	2
Swale	2534 Bysing Wood Primary School		ACA PRI	Academy	Academy			28/02/17		27/02/12	2		9	9	9	2
Swale	2254 Canterbury Road Primary School		PRI	Community	Non Academy					15/01/19	2		9	9	9	2
Swale	2228 Davington Primary School		PRI	Community	Non Academy			20/02/18	2	18/09/13	2		9	9	9	2
Swale	3106 Eastchurch Church of England Primary School		ACA PRI	Academy	Academy	Diocese of Canterbury				16/07/19	3		9	9	9	3
Swale	2226 Eastling Primary School		PRI	Community	Non Academy			20/10/21	2	13/09/16	2		9	9	9	2
Swale	2227 Ethelbert Road Primary School		PRI	Community	Non Academy					30/09/14	1		9	9	9	1
Swale	5414 Fulston Manor School		ACA HIG	Academy	Academy					13/12/17	2		9	9	9	2
Swale	2229 Graveney Primary School		ACA PRI	Academy	Academy					13/03/18	2		9	9	9	2
Swale	2595 Grove Park Primary School	PRI	ACA PRI	Academy	Academy			03/10/17		03/07/13	2		9	9	9	2
Swale	5220 Halfway Houses Primary School	PRI	ACA PRI	Academy	Academy			13/11/18	2	29/04/15	2		9	9	9	2
Swale	3332 Hartlip Endowed Church of England Primary School	PRI	PRI	Voluntary Aided	Non Academy	Diocese of Canterbury				20/04/22	2		2	2	2	2
Swale	3109 Hernhill Church of England Primary School	PRI	PRI	Voluntary Controll	ed Non Academy	Diocese of Canterbury		01/11/17		31/10/17	1		9	9	9	1
Swale	4080 Highsted Grammar School	SEC	ACA GRA	Academy	Academy					11/02/09	1		9	9	9	1
Swale	2629 Holywell Primary School	PRI	ACA PRI	Academy	Academy			02/11/17		24/04/13	2		9	9	9	2
Swale	2230 Iwade School	PRI	ACA PRI	Academy	Academy			09/05/17		06/11/12	2		9	9	9	2
Swale	2021 Kemsley Primary Academy	PRI	ACA PRI	Academy	Academy			14/02/19	2	10/02/15	2		9	9	9	2
Swale	2055 Lansdowne Primary School	PRI	ACA PRI	Academy	Academy					20/09/17	2		9	9	9	1
Swale	2231 Lower Halstow Primary School	PRI	PRI	Community	Non Academy					13/03/19	2		9	9	9	2
Swale	2232 Luddenham School	PRI	ACA PRI	Academy	Academy					26/02/19	2		9	9	9	2
Swale	2233 Lynsted and Norton Primary School	PRI	ACA PRI	Academy	Academy					19/05/21	4	SWK	4	3	4	3
Swale	7072 Meadowfield School	SPE	C&L	Foundation	Non Academy			26/03/19	1	13/11/14	1		9	9	9	1
Swale	3110 Milstead and Frinsted Church of England Primary Schoo		ACA PRI	Academy	Academy	Diocese of Canterbury		14/03/17		02/07/13	2		9	9	9	2
Swale	2022 Milton Court Primary Academy		ACA PRI	Academy	Academy	,				17/09/19	2		2	2	2	2
Swale	2235 Minster in Sheppey Primary School		ACA PRI	Academy	Academy					09/03/22	2		2	2	2	2
Swale	2463 Minterne Junior School		ACA JUN	Academy	Academy		Yes	06/10/21	2	01/04/14	2		9	9	9	2
Swale	3111 Newington Church of England Primary School		PRI	· · · · · · · · · · · · · · · · · · ·		Diocese of Canterbury		, ,		14/05/19	2		9	9	9	2
Swale	6915 Oasis Academy Isle of Sheppey		ACA WID	Academy	Academy	,				02/07/19	3		9	9	9	3
Swale	3108 Ospringe Church of England Primary School		PRI	+ '		Diocese of Canterbury		15/11/17		15/11/12	2		9	9	9	2
Swale	5449 Queen Elizabeth's Grammar School		ACA GRA	Academy	Academy	Diocese of carrensary		13/11/17		24/03/15	1		9	9	9	1
Swale	2237 Queenborough School and Nursery		ACA PRI	Academy	Academy			12/01/22		05/10/16	1		9	9	9	1
Swale	2249 Regis Manor Primary School		ACA PRI	Academy	Academy			12/01/22		06/03/18	2		9	9	9	2
Swale	2090 Richmond Academy		ACA PRI	Academy	Academy					30/01/19	3		9	9	9	2
Swale	2239 Rodmersham School		PRI	Community	Non Academy					21/09/11	1		9	9	9	1
Swale	2245 Rose Street Primary School		PRI	Community	Non Academy			25/04/17		12/12/12	2		9	9	9	2
	3112 Selling Church of England Primary School		ACA PRI	Academy		Diocese of Canterbury			2	1	2		9	9	9	2
Swale	2246 Sheldwich Primary School		ACA PRI	 	Academy	Diocese of Califerbury		11/11/21	<u> </u>	15/09/11	1		9	9	9	1
Swale	2445 South Avenue Primary School		ACA PRI	Academy	Academy					08/11/12	2		9	9	9	2
Swale	·			Academy	Academy	Archdiacoca of Courthwest				03/05/17	_				9	
Swale	2054 St Edward's Catholic Primary School		ACA PRI	Academy	Academy	Archdiocese of Southwark		02/10/10	2	21/05/19	2		9	9	9	2
Swale	5228 St Georges CofE (Aided) Primary School		ACA PRI	Academy	Academy	Diocese of Canterbury		02/10/18	2	17/04/13	2		9	9	9	2
Swale	2051 St Mary of Charity CofE (Aided) Primary School		ACA PRI	Academy	Academy	Diocese of Canterbury				10/07/18	1		9	9	9	1
Swale	3714 St Peter's Catholic Primary School		ACA PRI	Academy	Academy	Archdiocese of Southwark				11/05/10	1	C::	9	9	9	1
Swale	2126 Sunny Bank Primary School		ACA PRI	Academy	Academy	D: (0 : 1		07/07/		18/06/19	4	SM	9	9	9	4
Swale	3117 Teynham Parochial Church of England Primary School		PRI	'		Diocese of Canterbury		07/02/18	2	15/05/13	2		9	9	9	2
Swale	4242 The Abbey School	-	ACA HIG	Academy	Academy		Yes	21/02/17	_	09/05/13	2		9	9	9	2
Swale	2513 The Oaks Infant School		ACA INF	Academy	Academy		Yes	24/11/21	2	27/06/11	2		9	9	9	2
Swale	4002 The Sittingbourne School	SEC	ACA HIG	Academy	Academy		Yes			21/11/17	2		9	9	9	2

Latest Ofsted Inspections as at 30th June 2022

District	DfE School Name	Schoo Type	I School Sub Type	Status	Academy_Non Academy	Diocese	SEN Unit	Short Inspection - Most Recent Date	Short Inspection - Most Recent Overall Outcome	Full Inspection - Most Recent Date	Full Inspection - Most Recent Overall Effectiveness	Full Inspection - Most Recent Category of Concern	Full Inspection - Most Recent Quality of Education	Full Inspection - Most Recent Behaviour and Attitudes	Full Inspection - Most Recent Personal Development	Full Inspection - Most Recent Effectiveness of leadership and management
Swale	2034 Thistle Hill Academy	PRI	ACA PRI	Academy	Academy		Yes			22/05/18	3		9	9	9	3
Swale	3337 Tunstall Church of England (Aided) Primary School	PRI	PRI	Voluntary Aided	Non Academy	Diocese of Canterbury		04/03/16		03/03/16	1		9	9	9	1
Swale	2434 West Minster Primary School	PRI	PRI	Community	Non Academy		Yes	01/12/21	2	29/11/16	2		9	9	9	1
Swale	3912 Westlands Primary School	PRI	ACA PRI	Academy	Academy			26/06/19	2	20/05/15	2		9	9	9	1
Swale	5434 Westlands School	SEC	ACA HIG	Academy	Academy		Yes			26/02/19	2		9	9	9	2

	_	
	٠,	,
	9	
(=	
	Œ	
	α)
	Ň.	١

District	С	ofE :	School Name	School Type		Status	Academy_Non Academy	Diocese	SEN Unit	Short Inspection - Most Recent Date	Short Inspection - Most Recent Overall Outcome	Full Inspection - Most Recent Date	Full Inspection - Most Recent Overall Effectiveness	Full Inspection - Most Recent Category of Concern	Full Inspection - Most Recent Quality of Education	Full Inspection - Most Recent Behaviour and Attitudes	Full Inspection - Most Recent Personal Development	Full Inspection - Most Recent Effectiveness of leadership and management
Thanet			Birchington Church of England Primary School	PRI	PRI	Voluntary Controlled	Non Academy	Diocese of Canterbury		25/09/19	2	13/01/16	2		9	9	9	2
Thanet			Bromstone Primary School, Broadstairs	PRI	PRI	Foundation	Non Academy		Yes			26/03/19	2		9	9	9	2
Thanet			Callis Grange Nursery and Infant School	PRI	INF	Community	Non Academy					20/04/22	2		2	1	1	2
Thanet			Chatham & Clarendon Grammar School	SEC	ACA GRA	Academy	Academy			16/05/18	2	11/09/14	2		9	9	9	2
Thanet			Chilton Primary School	PRI		Academy	Academy				_	09/01/19	1		9	9	9	1
Thanet			Christ Church Church of England Junior School, Ramsga		ACA JUN	Academy	<u> </u>	Diocese of Canterbury		10/11/21	2	05/10/16	2		9	9	9	2
Thanet			Cliftonville Primary School	PRI		Academy	Academy					30/11/16	1		9	9	9	1
Thanet		-	Dame Janet Primary Academy	PRI	ACA PRI	Academy	Academy					02/10/18	2		9	9	9	2
Thanet			Dane Court Grammar School	SEC		Academy	Academy					06/06/07	1		9	9		1
Thanet			Drapers Mills Primary Academy Ellington Infant School	PRI		Academy	Academy					13/03/18	2		9	9	9	1
Thanet			Enterprise Learning Alliance	PRI PRU		Community	Non Academy					28/02/17	2		9	9	9	2
Thanet Thanet			Foreland Fields School	SPE		Foundation	Non Academy Non Academy			29/11/17		05/06/19 19/06/13	2		9	9	9	2
Thanet			Garlinge Primary School and Nursery	PRI	PRI	Foundation	Non Academy		Yes	15/03/18	2	25/06/14	2		9	9	9	1
Thanet			Hartsdown Academy	SEC	ACA HIG	Academy	Academy		Yes	13/03/10	2	07/12/21	2		2	2	2	2
Thanet			King Ethelbert School	SEC	ACA HIG	Academy	Academy		163			02/10/18	2		9	9	9	2
Thanet		-	Laleham Gap School	SPE	C&I	Foundation	Non Academy			05/07/17		21/03/13	2		9	9	9	2
Thanet		-	Margate, Holy Trinity and St John's Church of England P	+	PRI		<u> </u>	Diocese of Canterbury	Yes	03/07/17		21/11/17	2		9	9	9	2
Thanet			Minster Church of England Primary School	PRI	PRI	· ·	· ·	Diocese of Canterbury	165	07/11/17		27/11/12	2		9	9	9	2
Thanet			Monkton Church of England Primary School	PRI	PRI	·	·	Diocese of Canterbury				11/09/18	2		9	9	9	2
Thanet			Newington Community Primary School	PRI	PRI	Community	Non Academy	,		16/03/17		14/03/17	1		9	9	9	1
Thanet			Newlands Primary School	PRI	ACA PRI	Academy	Academy					17/05/17	2		9	9	9	2
Thanet	20	009	Northdown Primary School	PRI	ACA PRI	Academy	Academy					23/11/21	2		2	2	2	2
Thanet	26	572	Palm Bay Primary School	PRI	ACA PRI	Academy	Academy			13/12/18	2	23/10/14	2		9	9	9	2
Thanet	23	345	Priory Infant School	PRI	INF	Community	Non Academy			27/02/18	2	06/02/14	2		9	9	9	2
Thanet	20	064	Ramsgate Arts Primary School	PRI	FRE PRI	Free	Academy					02/05/18	2		9	9	9	2
Thanet	33	364	Ramsgate, Holy Trinity Church of England Primary School	PRI	PRI	Voluntary Aided	Non Academy	Diocese of Canterbury				28/09/21	1		1	1	1	1
Thanet	20	011	Salmestone Primary School	PRI	ACA PRI	Academy	Academy					22/01/19	2		9	9	9	2
Thanet	70	033	St Anthony's School	SPE	SEMH	Foundation	Non Academy			02/07/19	2	01/07/15	2		9	9	9	2
Thanet	23	337	St Crispin's Community Primary Infant School	PRI	INF	Community	Non Academy			11/09/19	2	25/05/11	2		9	9	9	2
Thanet	37	722	St Ethelbert's Catholic Primary School	PRI	PRI	Voluntary Aided	Non Academy	Archdiocese of Southwark		13/06/19	2	09/07/15	2		9	9	9	2
Thanet	54	147	St George's Church of England Foundation School	SEC	HIG	Foundation	Non Academy	Diocese of Canterbury				12/06/19	2		9	9	9	1
Thanet	38	389	St Gregory's Catholic Primary School, Margate	PRI	ACA PRI	Academy	Academy	Archdiocese of Southwark				18/09/19	2		2	2	2	2
Thanet			St Joseph's Catholic Primary School, Broadstairs	PRI	ACA PRI	Academy	Academy	Archdiocese of Southwark		01/02/17		01/10/13	2		9	9	9	2
Thanet			St Laurence In Thanet Church of England Junior Acaden	PRI	ACA JUN	Academy	Academy	Diocese of Canterbury				03/07/18	2		9	9	9	2
Thanet			St Mildred's Primary Infant School	PRI	INF	Foundation	Non Academy			24/11/21	1	27/01/16	1		9	9	9	1
Thanet			St Nicholas At Wade Church of England Primary School	PRI	PRI	· · ·	· ·	Diocese of Canterbury				01/10/19	2		2	2	2	2
Thanet			St Peter-in-Thanet CofE Junior School	PRI	JUN	Voluntary Aided	· ·	Diocese of Canterbury		08/05/19	2	29/04/15	2		9	9	9	2
Thanet			St Saviour's Church of England Junior School	PRI	JUN	•		Diocese of Canterbury		27/03/18	2	13/03/14	2		9	9	9	2
Thanet			Stone Bay School	SPE	C&I	Foundation	Non Academy			16/01/18	2	12/06/13	2		9	9	9	2
Thanet			The Charles Dickens School	SEC	ACA HIG	Academy	Academy		Yes			25/06/19	3		9	9	9	2
Thanet		-	The Royal Harbour Academy	SEC	HIG	Foundation	Non Academy					08/01/20	3		3	2	2	3
Thanet			Upton Junior School	PRI	ACA JUN	Academy	Academy					20/11/14	1		9	9	9	1
Thanet	46	533	Ursuline College	SEC	ACA WID	Academy	Academy	Archdiocese of Southwark		25/04/17		13/06/12	2		9	9	9	2

	·
	ھ
(9
	o
	α
	تن

District	DfE School Name	Schoo Type	l School Sub Type	Status	Academy_Non Academy	Diocese	SEN Unit	Short Inspection - Most Recent Date	Short Inspection - Most Recent Overall Outcome	Full Inspection - Most Recent Date	Most Recent	Full Inspection - Most Recent Category of Concern		Full Inspection - Most Recent Behaviour and Attitudes	Full Inspection - Most Recent Personal Development	Full Inspection - Most Recent Effectiveness of leadership and management
Tonbridge and Malling	5410 Aylesford School	SEC	HIG	Foundation	Non Academy					03/03/20	2		2	2	2	2
Tonbridge and Malling	2086 Bishop Chavasse Primary School	PRI	FRE PRI	Free	Academy	Diocese of Rochester				11/01/22	4	SWK	3	2	2	4
Tonbridge and Malling	5201 Borough Green Primary School	PRI	PRI	Foundation	Non Academy			03/07/18	2	25/06/14	2		9	9	9	2
Tonbridge and Malling	2514 Brookfield Infant School	PRI	INF	Community	Non Academy			23/03/22		15/03/16	1		9	9	9	1
Tonbridge and Malling	5223 Brookfield Junior School	PRI	JUN	Community	Non Academy					21/11/17	2		9	9	9	2
Tonbridge and Malling	3062 Burham Church of England Primary School	PRI	PRI	,	-	Diocese of Rochester		05/12/18	2	02/10/14	2		9	9	9	2
Tonbridge and Malling	2114 Cage Green Primary School	PRI	ACA PRI	Academy	Academy		Yes			30/01/19	4	SWK	9	9	9	4
Tonbridge and Malling	5208 Ditton Church of England Junior School	PRI	JUN	Voluntary Aided	-	Diocese of Rochester				29/10/19	3		3	2	2	3
Tonbridge and Malling	5212 Ditton Infant School	PRI	INF	Foundation	Non Academy				_	25/09/08	1		9	9	9	1
Tonbridge and Malling	2164 East Peckham Primary School	PRI	PRI	Community	Non Academy			13/03/18	2	10/10/13	2		9	9	9	2
Tonbridge and Malling	7052 Grange Park School	SPE	C&I	Foundation	Non Academy			11/10/16	2	21/11/12	2		9	9	9	2
Tonbridge and Malling	2132 Hadlow Primary School	PRI	PRI EDE SEC	Community	Non Academy			02/10/19	2	22/03/16	2		9	9	9	2
Tonbridge and Malling Tonbridge and Malling	4009 Hadlow Rural Community School 5455 Hayesbrook Academy	SEC SEC	FRE SEC ACA HIG	Free Academy	Academy Academy			26/02/19 17/01/17	2	23/06/15 13/06/13	2		9	9	9	2
Tonbridge and Malling	3033 Hildenborough Church of England Primary School	PRI	PRI	•		Diocese of Rochester		23/05/17		04/10/12	2		9	9	9	2
Tonbridge and Malling	5450 Hillview School for Girls	SEC	ACA HIG	Academy	Academy	Diocese of Rochester		27/03/18	2	11/12/13	2		9	9	9	2
Tonbridge and Malling	5431 Hugh Christie School	SEC	HIG	Foundation	Non Academy		Yes	27/03/10		05/12/17	2		9	9	9	2
Tonbridge and Malling	2167 Ightham Primary School	PRI	PRI	Community	Non Academy					03/03/20	1		1	1	1	1
Tonbridge and Malling	2680 Kings Hill School Primary and Nursery	PRI	PRI	Community	Non Academy			11/07/17		23/01/13	2		9	9	9	2
Tonbridge and Malling	3324 Leybourne, St Peter and St Paul Church of England Prima		ACA PRI	Academy	Academy	Diocese of Rochester		, - ,		02/11/21	2		2	2	2	2
Tonbridge and Malling	2662 Long Mead Community Primary School	PRI	PRI	Foundation	Non Academy					17/09/19	2		2	2	2	2
Tonbridge and Malling	2562 Lunsford Primary School	PRI	PRI	Community	Non Academy			22/11/17		12/06/13	2		9	9	9	2
Tonbridge and Malling	2185 Mereworth Community Primary School	PRI	PRI	Community	Non Academy			14/03/17		06/02/13	2		9	9	9	2
Tonbridge and Malling	3745 More Park Catholic Primary School	PRI	ACA PRI	Academy	Academy	Archdiocese of Southwark		13/09/17		04/07/13	2		9	9	9	2
Tonbridge and Malling	7051 Nexus Foundation Special School	SPE	C&L	Foundation	Non Academy					11/09/19	3		3	2	2	2
Tonbridge and Malling	2187 Offham Primary School	PRI	PRI	Community	Non Academy					19/05/15	1		9	9	9	1
Tonbridge and Malling	3325 Platt Church of England Voluntary Aided Primary School	PRI	PRI	Voluntary Aided	Non Academy	Diocese of Rochester		24/04/19	2	21/10/15	2		9	9	9	2
Tonbridge and Malling	2188 Plaxtol Primary School	PRI	PRI	Community	Non Academy			01/02/18	2	24/01/13	2		9	9	9	2
Tonbridge and Malling	2085 Royal Rise Primary School	PRI	ACA PRI	Academy	Academy					14/09/21	2		2	2	2	2
Tonbridge and Malling	2189 Ryarsh Primary School	PRI	PRI	Community	Non Academy					25/04/12	1		9	9	9	1
Tonbridge and Malling	2190 Shipbourne School	PRI	PRI	Community	Non Academy			28/03/19	2	24/03/15	2		9	9	9	2
Tonbridge and Malling	2155 Slade Primary School and Attached Unit for Children with		PRI	Community	Non Academy		Yes			21/09/11	1		9	9	9	1
Tonbridge and Malling	5200 Snodland CofE Primary School	PRI	PRI	Voluntary Aided	,	Diocese of Rochester		14/03/17		17/10/12	2		9	9	9	2
Tonbridge and Malling	3089 St George's Church of England Voluntary Controlled Prim		PRI ACA DDI	•	•	Diocese of Rochester				27/03/08	1		9	9	9	1
Tonbridge and Malling	2006 St James the Great Academy	PRI	ACA PRI	Academy	Academy					07/03/18	2		9			2
Tonbridge and Malling	2118 St Katherine's School & Nursery	PRI	ACA PRI ACA PRI	Academy	Academy	Archdiocese of Southwark				14/11/17	3		9	9	9	3
Tonbridge and Malling Tonbridge and Malling	3744 St Margaret Clitherow Catholic Primary School 3059 St Mark's Church of England Primary School, Eccles	PRI PRI	ACA PRI	Academy Academy	Academy Academy	Diocese of Rochester		22/03/22	2	21/06/07 30/09/15	2		9	9	9	2
Tonbridge and Malling	3057 St Peter's Church of England Primary School	PRI	PRI	·	•	Diocese of Rochester		20/03/19	2	20/01/15	2		9	9	9	2
Tonbridge and Malling	2539 Stocks Green Primary School	PRI	PRI	Community	Non Academy	PIOCESE OF NOCHESTER		19/06/18	2	05/03/14	2		9	9	9	2
Tonbridge and Malling	2156 Sussex Road Community Primary School	PRI	PRI	Community	Non Academy			24/11/21	2	22/11/16	2		9	9	9	2
Tonbridge and Malling	2065 The Discovery School	PRI	PRI	Community	Non Academy			- 1/ 11/ -1		12/11/08	1		9	9	9	1
Tonbridge and Malling	4065 The Holmesdale School	SEC	HIG	Foundation	Non Academy		Yes			06/07/21	3		3	2	2	2
Tonbridge and Malling	4622 The Judd School	SEC	GRA	Voluntary Aided	Non Academy		Yes			06/05/15	1		9	9	9	1
Tonbridge and Malling	5425 The Malling School	SEC	HIG	Foundation	Non Academy		Yes			18/06/19	3		9	9	9	2
Tonbridge and Malling	1123 The Rosewood School	PRU	PRU	Community	Non Academy					03/07/18	3		9	9	9	3
Tonbridge and Malling	5443 Tonbridge Grammar School	SEC	ACA GRA	Academy	Academy					16/10/19	1		1	1	1	1
Tonbridge and Malling	3082 Trottiscliffe Church of England Primary School	PRI	PRI	Voluntary Controlled	Non Academy	Diocese of Rochester		21/03/17		11/06/13	2		9	9	9	2
Tonbridge and Malling	2530 Tunbury Primary School	PRI	PRI	Community	Non Academy			17/10/17		10/07/13	2		9	9	9	2
Tonbridge and Malling	2030 Valley Invicta Primary School At Aylesford	PRI	ACA PRI	Academy	Academy			19/01/22	2	09/11/16	2		9	9	9	3
Tonbridge and Malling	2037 Valley Invicta Primary School at Holborough Lakes	PRI	ACA PRI	Academy	Academy		Yes			03/10/18	2		9	9	9	2
Tonbridge and Malling	2038 Valley Invicta Primary School At Kings Hill	PRI	ACA PRI	Academy	Academy		Yes			27/09/18	2		9	9	9	2

Latest Ofsted Inspections as at 30th June 2022

District	DfE	School Name	Schoo Type	I School Sub Type	Status	Academy_Non Academy	Diocese	SEN Unit	Short Inspection - Most Recent Date	Overall Mos	st Recent	Full Inspection - Most Recent Overall Effectiveness	Category of		Full Inspection - Most Recent Behaviour and Attitudes	Full Inspection - Most Recent Personal Development	Full Inspection - Most Recent Effectiveness of leadership and management
Tonbridge and Malling	2036	Valley Invicta Primary School At Leybourne Chase	PRI	ACA PRI	Academy	Academy		Yes		2	5/09/18	2		9	9	9	2
Tonbridge and Malling	3084	Wateringbury Church of England Primary School	PRI	PRI	Voluntary Aided	Non Academy	Diocese of Rochester			08	8/11/17	2		9	9	9	2
Tonbridge and Malling	4046	Weald of Kent Grammar School	SEC	ACA GRA	Academy	Academy				2	5/04/07	1		9	9	9	1
Tonbridge and Malling	3086	West Malling Church of England Primary School and McC	PRI	ACA PRI	Academy	Academy	Diocese of Rochester	Yes	17/10/17	1.	5/05/13	2		9	9	9	2
Tonbridge and Malling	2079	Woodlands Primary School	PRI	PRI	Community	Non Academy				1	1/06/19	2		9	9	9	2
Tonbridge and Malling	3088	Wouldham, All Saints Church of England Voluntary Contr	PRI	PRI	Voluntary Controlled	d Non Academy	Diocese of Rochester		01/11/17	1:	3/02/13	2		9	9	9	2
Tonbridge and Malling	5409	Wrotham School	SEC	ACA HIG	Academy	Academy				2	1/05/19	2		9	9	9	1

rage o

	-	Į	Į
	9)
(2	ī	2
		_	
	Ì	כ	,

District	DfE	School Name	Scho Type	ol School Sub e Type	Status	Academy_Non Academy	Diocese	SEN Unit	Short Inspection - Most Recent Date	Short Inspection - Most Recent Overall Outcome	Full Inspection - Most Recent Date	Full Inspection - Most Recent Overall Effectiveness	Full Inspection - Most Recent Category of Concern	Full Inspection - Most Recent Quality of Education	Full Inspection - Most Recent Behaviour and Attitudes	Full Inspection - Most Recent Personal Development	Full Inspection - Most Recent Effectiveness of leadership and management
Tunbridge Wells	3022	Benenden Church of England Primary School	PRI	PRI	Voluntary Controlled	Non Academy	Diocese of Canterbury		24/02/22	2	13/12/16	2		9	9	9	2
Tunbridge Wells	5464	Bennett Memorial Diocesan School	SEC	ACA WID	Academy	Academy	Diocese of Rochester				27/06/12	1		9	9	9	1
Tunbridge Wells	3023	Bidborough Church of England Voluntary Controlled Prin	n PRI	PRI	Voluntary Controlled	Non Academy	Diocese of Rochester		05/07/17		10/07/13	2		9	9	9	2
Tunbridge Wells		Bishops Down Primary School	PRI	PRI	Community	Non Academy		Yes	21/02/17		20/03/12	2		9	9	9	2
Tunbridge Wells		Brenchley and Matfield Church of England Primary Scho	d PRI		Academy	· · ·	Diocese of Rochester		15/11/18	2	28/11/13	2		9	9	9	2
Tunbridge Wells		Broadwater Down Primary School	PRI	PRI	Community	Non Academy			21/11/17		31/01/13	2		9	9	9	2
Tunbridge Wells		Broomhill Bank School	SPE	C&I	Foundation	Non Academy					06/03/18	2		9	9	9	2
Tunbridge Wells		Capel Primary School	PRI	PRI	Community	Non Academy			15/01/19	2	05/02/15	2		9	9	9	2
Tunbridge Wells		Claremont Primary School	PRI	PRI	Community	Non Academy					27/03/09	1		9	9	9	1
Tunbridge Wells		Colliers Green Church of England Primary School	PRI	PRI	Voluntary Aided		Diocese of Canterbury		07/03/19	2	25/03/15	2		9	9	9	2
Tunbridge Wells		Cranbrook Church of England Primary School	PRI	PRI	-		Diocese of Canterbury				25/04/17	2		9	9	9	2
Tunbridge Wells		Cranbrook School	SEC	ACA GRA	Academy	Academy					22/03/22	2		2	1	1	2
Tunbridge Wells	-	Frittenden Church of England Primary School	PRI	PRI	-	-	Diocese of Canterbury		13/06/17		21/03/13	2		9	9	9	2
Tunbridge Wells		Goudhurst and Kilndown Church of England Primary Sch		PRI	· · · · · · · · · · · · · · · · · · ·		Diocese of Canterbury				19/03/14	1		9	9	9	1
Tunbridge Wells		Hawkhurst Church of England Primary School	PRI	PRI	-		Diocese of Canterbury		21/11/17		03/07/13	2		9	9	9	2
Tunbridge Wells		High Weald Academy	SEC	ACA HIG	Academy	Academy					02/04/19	3		9	9	9	2
Tunbridge Wells		Horsmonden Primary Academy	PRI		Academy	Academy			0.440=44=		06/07/16	2		9	9	9	2
Tunbridge Wells		Lamberhurst St Mary's CofE (Voluntary Controlled) Prim		PRI	•	-	Diocese of Rochester		04/07/17		08/05/13	2		9	9	9	2
Tunbridge Wells		Langton Green Primary School	PRI	PRI	Community	Non Academy			17/11/01		19/06/12	1		9	9	9	1
Tunbridge Wells		·	SEC	ACA WID	Academy	Academy			17/11/21	2	02/05/12	2		9	9	9	2
Tunbridge Wells		Oakley School	SPE	C&L	Community	Non Academy			26/03/19	2	11/03/15	2		9	9	9	2
Tunbridge Wells		, ,	PRI	ACA PRI	Academy	Academy			12/07/16		28/11/11	2		9	9	9	2
Tunbridge Wells	<u> </u>	Pembury School	PRI	PRI	Community	Non Academy	5		26/02/19	2	03/02/15	2		9	9	9	2
Tunbridge Wells		Rusthall St Paul's CofE VA Primary School	PRI	PRI	Voluntary Aided	+	Diocese of Rochester		22/01/20	2	29/06/16	2		9	9	9	2
Tunbridge Wells		Sandhurst Primary School	PRI	PRI	Community	Non Academy	D: (C		06/02/40	2	05/02/19	2		9	9	9	2
Tunbridge Wells		Sissinghurst Voluntary Aided Church of England Primary	+	PRI	Voluntary Aided	-	Diocese of Canterbury		06/02/18	2	06/06/13	2		9	9	9	2
Tunbridge Wells		Skinners' Kent Academy	SEC	ACA HIG	Academy	Academy			23/02/22		08/06/16	1		9	9	9	1
Tunbridge Wells		Skinners' Kent Primary School	PRI	_	Academy	Academy	D: (D)		24 /06 /40	2	25/09/18	2		9	,	, ,	1
Tunbridge Wells		Southborough Cofe Primary School	PRI	PRI	-		Diocese of Rochester		21/06/18	2	27/03/14	2		9	9	9	2
Tunbridge Wells		Speldhurst Church of England Voluntary Aided Primary S		PRI ACA PRI	Voluntary Aided				15/00/21	2	06/02/14	1		9	9	9	1
Tunbridge Wells		St Augustine's Catholic Primary School	PRI		Academy	•	Archdiocese of Southwark		15/09/21	2	12/11/15	2		9	9	9	2
Tunbridge Wells		St Barnabas Cofe VA Primary School	PRI	PRI	Voluntary Aided	+	Diocese of Rochester	Vaa	04/10/18	2	27/11/14	2		9	9	9	2
Tunbridge Wells		St Gregory's Catholic School	SEC	ACA WID	Academy	+ '	Archdiocese of Southwark	Yes			15/10/13	1		9	9	9	1
Tunbridge Wells		St James' Church of England Voluntary Aided Primary So		PRI	Voluntary Aided	+					27/03/08	2		9	,	9	1
Tunbridge Wells		St John's Church of England Primary School	PRI	PRI	· ·	+	Diocese of Rochester		24/01/17		08/11/17	2		9	9	9	2
Tunbridge Wells		St Mark's Church of England Primary School	PRI	PRI	· · · · · · · · · · · · · · · · · · ·	· ·	Diocese of Rochester		24/01/17	2	21/05/13	2		9	9	9	2
Tunbridge Wells		St Matthew's High Brooms Church of England Voluntary	1	PRI	-		Diocese of Rochester		19/07/18	2	16/07/14	2		9	9	9	2
Tunbridge Wells		St Peter's Church of England Primary School	PRI	PRI ACA DDI	· · · · · · · · · · · · · · · · · · ·	<u> </u>	Diocese of Rochester				19/03/14	2		9	2	2	1
Tunbridge Wells		Temple Grove Academy The Skippers' School	PRI		Academy	Academy					17/09/19	2		2	2	2	2
Tunbridge Wells		The Skinners' School	SEC	ACA GRA	Academy	Academy			10/06/10	2	16/11/21	2		2	9	1	2
Tunbridge Wells		The Wells Free School	PRI		Free	Academy			18/06/19	2	19/05/15	2		9	9	9	2
Tunbridge Wells		Tunbridge Wells Girls' Grammar School	SEC	GRA	Foundation	Non Academy			25/11/21	2	02/11/11	2		9	9	9	2
Tunbridge Wells		Tunbridge Wells Grammar School for Boys	SEC	GRA	Community	Non Academy			25/11/21	2	10/01/13	2		9	,		2
Tunbridge Wells	1129	Two Bridges School	PRU	PRU	Community	Non Academy					06/03/18	1	<u> </u>	9	9	9	1

An outcome of 9 indicates no available data due to school being inspected under a previous framework

SWK = Serious Weaknesses

SM = Special Measures

This page is intentionally left blank

Children, Young People and Education Directorate

Ofsted Dashboard

Inspections up to 30th June 2022

Produced by: Management Information (Education), KCC

Ofsted Monthly Dataset Publication Date: 14th July 2022



Ofsted Inspection Results Dashboard

				Most Recent I	nspection Out	comes - ALL				
Туре	Number of schools inspected	Number Inadequate	Number RI	Number Good	Number Outstanding	% Inadequate	% RI	% Good	% Outstanding	% Good or Outstanding
Primary	453	7	25	340	81	1.5	5.5	75.1	17.9	92.9
Secondary	98	0	12	62	24	0.0	12.2	63.3	24.5	87.8
Special	22	0	1	14	7	0.0	4.5	63.6	31.8	95.5
PRU	6	0	2	3	1	0.0	33.3	50.0	16.7	66.7
TOTAL	579	7	40	419	113	1.2	6.9	72.4	19.5	91.9
No. of schools not inspected	12									
National						3	9	69	18	87
School Sixth Form	66	0	4	43	19	0.0	6.1	65.2	28.8	93.9
School Early Years Provision	291	3	19	189	80	1.0	6.5	64.9	27.5	92.4
EY Settings	564	7	13	450	94	1.2	2.3	79.8	16.7	96.5

Notes:

In addition to the above outcomes for EY Settings, there were 56 Settings with an outcome of Met, 0 Settings with an outcome of Not Met (enforcement) and 3 Settings with an outcome of Not Met (with actions)

This table includes the most recent inspection result for a school based on either their current or previous DfE number/status National data is based on the published Ofsted dataset as at 30/06/22

	Most Recent Inspection Outcomes - CURRENT ACADEMIC YEAR ONLY												
Туре	Number of schools inspected	Number Inadequate	Number RI	Number Good	Number Outstanding	% Inadequate	% RI	% Good	% Outstanding	% Good or Outstanding			
Primary	75	1	7	53	14	1.3	9.3	70.7	18.7	89.3			
Secondary	15	0	0	12	3	0.0	0.0	80.0	20.0	100.0			
Special	2	0	0	2	0	0.0	0.0	100.0	0.0	100.0			
PRU													
TOTAL	92	1	7	67	17	1.1	7.6	72.8	18.5	91.3			
EY Settings	127	7	12	95	13	5.5	9.4	74.8	10.2	85.0			

Notes:

The above totals for EY settings include all available Ofsted published data as at 4th July for inspections so far in the 2021/22 academic year. In addition to the above outcomes for EY Settings, there were 33 Settings with an outcome of Met, 0 Settings with an outcome of

Not Met (enforcement) and 1 Setting with an outcome of Not Met (with actions)

	Direction of trav	el - ALL SCHOOI	S - Numbers								
		Latest inspection result									
Previous inspection result	Outstanding	Good	RI	Inadequate							
Outstanding	19	37	3	0							
Good	71	141	16	2							
RI	7	199	12	3							
Inadequate	1	26	8	0							

Direction	on of travel - CU	RRENT ACADEM	IIC YEAR - Numb	oers						
		Latest inspection result								
Previous inspection result	Outstanding	Good	RI	Inadequate						
Outstanding	2	6	0	0						
Good	13	24	4	0						
RI	0	31	3	0						
Inadequate	0	6	0	0						

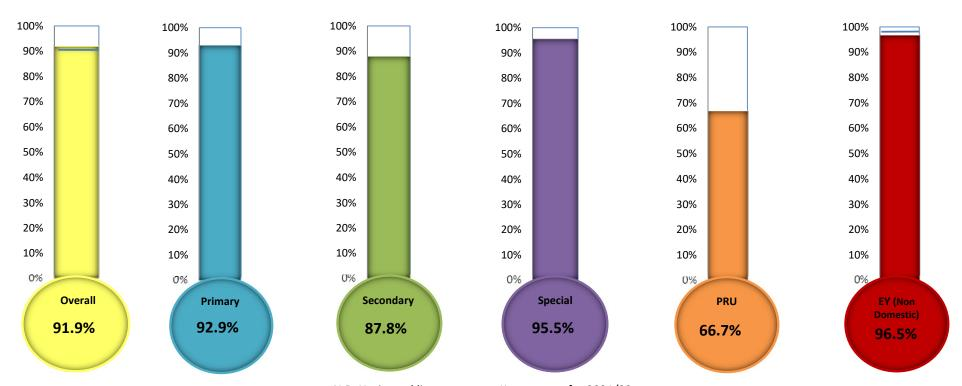
	Direction of trav	vel - ALL SCHOO	LS - Percentages								
		Latest inspection result									
Previous inspection result	Outstanding	Good	RI	Inadequate							
Outstanding	3.5	6.8	0.6	0.0							
Good	13.0	25.9	2.9	0.4							
RI	1.3	36.5	2.2	0.6							
Inadequate	0.2	4.8	1.5	0.0							

Directi	on of travel - CU	IRRENT ACADEN	/IIC YEAR - Perce	entages
		Latest inspe	ection result	
Previous inspection result	Outstanding	Good	RI	Inadequate
Outstanding	2.2	6.7	0.0	0.0
Good	14.6	27.0	4.5	0.0
RI	0.0	34.8	3.4	0.0
Inadequate	0.0	6.7	0.0	0.0

Note: The total numbers in these tables will not add up to the totals in the summary tables above, as a school must have both a current and a previous inspection result to be included in the direction of travel analysis, whereas all schools are included in the summary tables above.

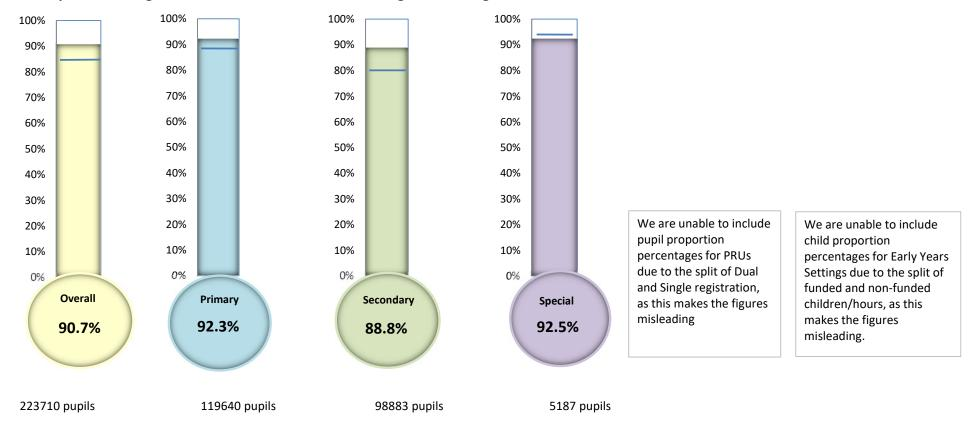
Ofsted Inspection Results Dashboard

% of Schools and EY Settings with Good and Outstanding Ofsted Judgements - as at 30th June 2022



N.B. Horizontal lines represent Kent targets for 2021/22 $\,$

% of Pupils attending Schools with Good and Outstanding Ofsted Judgements



N.B. Horizontal line represents the national % of pupils attending Schools with Good or Outstanding Ofsted Judgements as at 31/08/2021 January 2022 School Census data has been used for total roll numbers

		0	ofsted Inspectio	n Results - Over	rall Effectivenes	s - 30th June 20	022 - All Schools	,
District	Туре	Total Inspected	Oustanding	Good	Requires Improvement	Inadequate	Total Good or Outstanding	% Good or Outstanding
Ashford	PRI	42	4	36	2	0	40	95.2
Canterbury	PRI	35	10	23	1	1	33	94.3
Dartford	PRI	27	3	22	1	1	25	92.0
Dover	PRI	41	8	31	2	0	39	95.:
Folkestone and Hythe	PRI	35	7	25	3	0	32	91.4
Gravesham	PRI	27	3	22	2	0	25	92.0
Maidstone	PRI	48	9	34	5	0	43	89.6
Sevenoaks	PRI	42	6	31	4	1	37	88.1
Swale	PRI	48	10	33	3	2	43	89.6
Thanet	PRI	31	6	25	0	0	31	100.0
Tonbridge and Malling	PRI	45	9	32	2	2	41	91.1
Tunbridge Wells	PRI	32	6	26	0	0	32	100.0
Kent	PRI	453	81	340	25	7	421	92.9
					<u> </u>			
Ashford	PRU	0	0	0	0	0	0	0.0
Canterbury	PRU	0	0	0	0	0	0	0.0
Dartford	PRU	0	0	0	0	0	0	0.0
Dover	PRU	0	0	0	0	0	0	0.0
Folkestone and Hythe	PRU	1	0	1	0	0	1	100.0
Gravesham	PRU	1	0	0	1	0	0	0.0
Maidstone	PRU	1	0	1	0	0	1	100.0
Sevenoaks	PRU	0	0	0	0	0	0	0.0
Swale	PRU	0	0	0	0	0	0	0.0
Thanet	PRU	1	0	1	0	0	1	100.0
Tonbridge and Malling	PRU	1	0	0	1	0	0	0.0
Tunbridge Wells	PRU	1	1	0	0	0	1	100.0
Kent	PRU	6	1	3	2	0	4	66.7

		0	fsted Inspection	Results - Ove	rall Effectivenes	ss - 30th June 2	022 - All Schools	;
District	Туре	Total Inspected	Oustanding	Good	Requires Improvement	Inadequate	Total Good or Outstanding	% Good or Outstanding
Ashford	SEC	7	1	5	1	0	6	85.7
Canterbury	SEC	9	1	7	1	0	8	88.9
Dartford	SEC	10	3	7	0	0	10	100.0
Dover	SEC	9	2	3	4	0	5	55.6
Folkestone and Hythe	SEC	5	2	3	0	0	5	100.0
Gravesham	SEC	8	3	5	0	0	8	100.0
Maidstone	SEC	11	2	9	0	0	11	100.0
Sevenoaks	SEC	3	0	3	0	0	3	100.0
Swale	SEC	8	2	5	1	0	7	87.5
Thanet	SEC	8	1	5	2	0	6	75.0
Tonbridge and Malling	SEC	11	3	6	2	0	9	81.8
Tunbridge Wells	SEC	9	4	4	1	0	8	88.9
Kent	SEC	98	24	62	12	0	86	87.8
Ashford	SPE	2	1	1	0	0	2	100.0
Canterbury	SPE	2	2	0	0	0	2	100.0
Dartford	SPE	1	0	1	0	0	1	100.0
Dover	SPE	2	0	2	0	0	2	100.0
Folkestone and Hythe	SPE	1	1	0	0	0	1	100.0
Gravesham	SPE	1	1	0	0	0	1	100.0
Maidstone	SPE	2	2	0	0	0	2	100.0
Sevenoaks	SPE	2	1	1	0	0	2	100.0
Swale	SPE	1	1	0	0	0	1	100.0
Thanet	SPE	4	0	4	0	0	4	100.0
Tonbridge and Malling	SPE	2	0	1	1	0	1	50.0
Tunbridge Wells	SPE	2	0	2	0	0	2	100.0
Kent	SPE	22	9	12	1	0	21	95.5

		C	Ofsted Inspection Results - Overall Effectiveness - 30th June 2022 - All Schools									
District	Туре	Total Inspected	Oustanding	Good	Requires Improvement	Inadequate	Total Good or Outstanding	% Good or Outstanding				
Ashford	ALL	51	6	42	3	0	48	94.1				
Canterbury	ALL	44	11	30	2	1	41	93.2				
Dartford	ALL	38	6	30	1	1	36	94.7				
Dover	ALL	52	10	36	6	0	46	88.5				
Folkestone and Hythe	ALL	42	10	29	3	0	39	92.9				
Gravesham	ALL	37	7	27	3	0	34	91.9				
Maidstone	ALL	62	13	44	5	0	57	91.9				
Sevenoaks	ALL	47	7	35	4	1	42	89.4				
Swale	ALL	57	13	38	4	2	51	89.5				
Thanet	ALL	44	7	35	2	0	42	95.5				
Tonbridge and Malling	ALL	59	12	39	6	2	51	86.4				
Tunbridge Wells	ALL	44	11	32	1	0	43	97.7				
Kent	ALL	577	113	417	40	7	530	91.9				
Ashford	EY	40	4	35	1	0	39	97.5				
Canterbury	EY	44	9	35	0	0	44	100.0				
Dartford	EY	41	4	33	2	2	37	90.2				
Dover	EY	38	7	31	0	0	38	100.0				
Folkestone and Hythe	EY	35	6	29	0	0	35	100.0				
Gravesham	EY	24	3	20	0	1	23	95.8				
Maidstone	EY	65	10	53	2	0	63	96.9				
Sevenoaks	EY	53	8	43	2	0	51	96.2				
Swale	EY	50	7	40	2	1	47	94.0				
Thanet	EY	32	8	24	0	0	32	100.0				
Tonbridge and Malling	EY	49	6	41	1	1	47	95.9				
Tunbridge Wells	EY	46	9	34	0	3	43	93.5				
Kent	EY	564	94	450	13	7	544	96.5				

Note: EY District Totals are based on Settings matched to Kent Districts only and the sum does not equal the overall Kent total.

		Ofsted Inspection Results - Overall Effectiveness - June 2022								Ofsted Inspection Results - Overall Effectiveness - June 2022						
			Maintained Schools						Academies							
District	Туре	Total Inspected	Oustanding	Good	Requires Improvement	Inadequate	Total Good or Outstanding	% Good or Outstanding	Total Inspected	Oustanding	Good	Requires Improvement	Inadequate	Total Good or Outstanding	% Good or Outstanding	
Ashford	PRI	25	4	19	2	0	23	92.0	17	0	17	0	0	17	100.0	
Canterbury	PRI	22	7	14	1	0	21	95.5	13	3	9	0	1	12	92.3	
Dartford	PRI	7	0	7	0	0	7	100.0	20	3	15	1	1	18	90.0	
Dover	PRI	20	4	14	2	0	18	90.0	21	4	17	0	0	21	100.0	
Folkestone and Hythe	PRI	23	6	16	1	0	22	95.7	12	1	9	2	0	10	83.3	
Gravesham	PRI	10	2	8	0	0	10	100.0	17	1	14	2	0	15	88.2	
Maidstone	PRI	32	4	26	2	0	30	93.8	16	5	8	3	0	13	81.3	
Sevenoaks	PRI	32	2	27	3	0	29	90.6	10	4	4	1	1	8	80.0	
Swale	PRI	16	4	12	0	0	16	100.0	32	6	21	3	2	27	84.4	
Thanet	PRI	17	3	14	0	0	17	100.0	14	3	11	0	0	14	100.0	
Tonbridge and Malling	PRI	31	8	22	1	0	30	96.8	14	1	10	1	2	11	78.6	
Tunbridge Wells	PRI	25	6	19	0	0	25	100.0	7	0	7	0	0	7	100.0	
Kent	PRI	260	50	198	12	0	248	95.4	193	31	142	13	7	173	89.6	
Ashford	PRU	0	0	0	0	0	0	0.0								
Canterbury	PRU	0	0	0		_	0	0.0								
Dartford	PRU	0	0	0	_	0	0	0.0								
Dover	PRU	0	0	0	0	0	0	0.0								
Folkestone and Hythe	PRU	1	0	1	0	0	1	100.0								
Gravesham	PRU	0	0	0	0	0	0	0.0		0	0	1	0	0	0.0	
Maidstone	PRU	1	0	1	0	0	1	100.0								
Sevenoaks	PRU	0	0	0	0	0	0	0.0								
Swale	PRU	0	0	0	0	0	0	0.0								
Thanet	PRU	1	0	1	0	0	1	100.0								
Tonbridge and Malling	PRU	1	0	0	1	0	0	0.0								
Tunbridge Wells	PRU	1	1	0	0	0	1	100.0								
Kent	SEC	5	1	3	1	0	4	80.0		0	0	1	0	0	0.0	

Produced by: Management Information, KCC
27/07/2022 Source: Ofsted Published Data 300622
Ofsted Dashboard as at 30_06_2022

		(Ofsted Inspection Results - Overall Effectiveness - June 2022 Maintained Schools							Ofsted Inspection Results - Overall Effectiveness - June 2022 Academies						
District	Туре	Total Inspected	Oustanding	Good	Requires Improvement	Inadequate	Total Good or Outstanding	% Good or Outstanding	Total Inspected	Oustanding	Good	Requires Improvement	Inadequate	Total Good or Outstanding	% Good or Outstanding	
Ashford	SEC	0	0	0	0	0	0	0.0	7	1	5	1	0	6	85.7	
Canterbury	SEC	3	1	1	1	0	2	66.7	6	0	6	0	0	6	100.0	
Dartford	SEC	1	0	1	0	0	1	100.0	9	3	6	0	0	9	100.0	
Dover	SEC	2	1	1	0	0	2	100.0	7	1	2	4	0	3	42.9	
Folkestone and Hythe	SEC	0	0	0	0	0	0	0.0	5	2	3	0	0	5	100.0	
Gravesham	SEC	4	0	4	0	0	4	100.0	4	3	1	0	0	4	100.0	
Maidstone	SEC	2	1	1	0	0	2	100.0	9	1	8	0	0	9	100.0	
Sevenoaks	SEC	0	0	0	0	0	0		3	0	3	0	0	3	100.0	
Swale	SEC	0	0	0		0			8	2	5	1	0		87.5	
Thanet	SEC	2	0	1	1	0	1	50.0	6	1	4	1	0		83.3	
Tonbridge and Malling	SEC	5	1	2	_	0	3		6	2	4	0	0		100.0	
Tunbridge Wells	SEC	2	1	1	0		2		7		3	1	0		85.7	
Kent	SEC	21	5	12					77		50	8	0		89.6	
	1															
Ashford	SPE	2	1	1	0	0	2	100.0	0	0	0	0	0	0	0.0	
Canterbury	SPE	2	2	0	_		2		0		0	0	0		0.0	
Dartford	SPE	1	0	1	0		1	100.0	0	0	0	0	0		0.0	
Dover	SPE	2	0	2			2		0	0	0	0	0		0.0	
Folkestone and Hythe	SPE	1	1	0			1		0	0	0	0	0		0.0	
Gravesham	SPE	1	1	0	0	0	1		0	0	0	0	0	0	0.0	
Maidstone	SPE	2	2	0	0	0	2		0	0	0	0	0	0	0.0	
Sevenoaks	SPE	1	0	1	0				1	1	0	0	0		100.0	
Swale	SPE	1	1	0			1		0	0	0	0	0		0.0	
Thanet	SPE	4	0	4	0		4		0	0	0	0	0		0.0	
Tonbridge and Malling	SPE	2	0	1	1	0	1	50.0	0	0	0	0	0		0.0	
Tunbridge Wells	SPE	2	0	2	0	0	2		0	0	0	0	0		0.0	
Kent	SPE	21	8	12					1	-	0	0	0		100.0	
					l.	II.	l	l	ı			l .	I			
Ashford	ALL	27	5	20	2	0	25	92.6	24	1	22	1	0	23	95.8	
Canterbury	ALL	25	8	15		0	23		19		15	0	1	18	94.7	
Dartford	ALL	9	0	9			9		29	6	21	1	1	27	93.1	
Dover	ALL	24	5	17			22		28		19	4	0		85.7	
Folkestone and Hythe	ALL	25	7	17		0	24		17	3	12	2	0		88.2	
Gravesham	ALL	15	3	12		0	15			-	15	3	0		86.4	
Maidstone	ALL	37		28								3			88.0	
Sevenoaks	ALL	33		28								1	1		85.7	
Swale	ALL	17		12							26		2		85.0	
Thanet	ALL	24		20							15	1	0		95.0	
Tonbridge and Malling	ALL	39		25							14		2		85.0	
Tunbridge Wells	ALL	30		22							10		0		92.9	
Kent	ALL	305		225							192				89.3	

EXECUTIVE DECISION

From: Sue Chandler, Cabinet Member for Integrated Children's

Services

Sarah Hammond, Corporate Director of Children, Young

People and Education

To: Children, Young People and Education Cabinet Committee -

12 October 2022

Subject: Special Educational Needs – External Tuition Services

Key decision Overall service value exceeds £1m and affects more than two

Electoral Divisions.

Decision Number: 22/00078

Classification: Unrestricted

Past Pathway of report: N/A

Future Pathway of report: Cabinet Member Decision

Electoral Division: All

Summary:

This report provides the Children, Young People and Education Cabinet Committee with the background and rationale for establishing a formal contractual arrangement for Special Educational Needs provision for Tuition services that do not form part of the Service Level Agreement with The Education Programme and are currently delivered by external suppliers. This will ensure suitable quality of provision and establish an onward destination for children receiving the service.

Recommendation(s):

The Children, Young People and Education Cabinet Committee is asked to **CONSIDER** and **ENDORSE**, or **MAKE RECOMMENDATIONS** to the Cabinet Member for Integrated Children's Services on the proposed decision (attached as Appendix A) to:

- A) Implement a 'Modified Dynamic Purchasing System' for Special Educational Needs External Tuition provision to fulfil the Council's responsibilities in meeting the needs identified in a child's Education, Health and Care Plan.
- B) Delegate decisions on the establishment of the new arrangements to the Corporate Director for Children, Young People and Education, or other Officer as instructed by the Corporate Director for Children, Young People and Education, in consultation with the Cabinet Member.

1. Introduction

- 1.1. In April 2020, Commissioners embarked on a programme of work to understand the direct delivery and external purchasing of Tuition services. The first phase was to understand the direct delivery, and support the development of a Service Level Agreement with The Education Programme for internal tuition services. The second phase was to review what services KCC purchases externally, and make sure that Children and Young People (CYP) are getting the best outcomes possible.
- 1.2. In September 2021 the SEND Service established a formal Service Level Agreement with the Fair Access Team in the Education division. This expanded The Education Programme tuition service to allow for CYP with SEND to access tuition whilst awaiting placement within a school environment. This service is intended to be delivered over a 12-week period prior to placement, though some pupils may access the service for longer for a variety of reasons. In addition, there is a cohort of CYP who currently receive tuition from external private providers. These students were not included in the initial commissioning activity that developed the SLA.
- 1.3. Kent County Council is currently purchasing tuition services from a variety of external suppliers, providing educational support to CYP. These services are spot purchased without formal contracts and a clearly defined specification, leading to concerns of due diligence for suppliers, inconsistent outcomes, and an inability to evidence value for money. SEND is seeking to establish a framework with a range of suitably experienced providers to deliver Tuition Services for those children of compulsory school age and post 16 who, by reason of exclusion from school or otherwise, will not receive a suitable education without such arrangements.
- 1.4. Currently the SEND Service consult with The Education Programme before referring to the external market. A Service Level Agreement (SLA) is now in place and will be fully operational by January 2023 between the SEND Service and The Education Programme. This has increased capacity within The Education Programme to meet the requirements of the SEND Service for all equivalent standard placements, one to one tuition for a significant number of CYP under 16-years-old.
- 1.5. However, The Education Programme currently does not offer:
 - provision for over 16-years-old;
 - aroup tuition:
 - Educated other Than At School (EoTAS) in non-academic subjects e.g., riding therapy; and
 - formal qualifications such as GCSEs.
- 1.6. A decision is needed on the future contracting arrangements for external tuition provision outside the scope of the SLA and this paper sets options for consideration.

2. Current Arrangements

2.1. Usage of the external market for both equivalent standard and other tuition has grown steadily. The allocated budget for 2021-2022 was £2.35m although this financial year (March 2022) the out-turn spend had exceeded £3.26m.

SEN Spend	Financial Year				
	2017-2018	2018-2019	2019-2020	2020-2021	2021-2022
External	£862,000	£924,000	£1,391,000	£2,244,000	£ 3,054,000
Tuition					
Spend					
The	£141,000	£130,000	£ 157,000	£274,000	£ 206,000
Education					
Programme					
Total	£1,003,000	£1,054,000	£1,548,000	£2,518,000	£3,260,000
SEND					
Spend					
Allocated		£851,000	£ 851,000	£ 851,000	£ 2,350,000
budget					

- 2.2. All provision was spot purchased from the market, excluding The Education Programme. This has meant no clarity on costs, or control over cost increases as well as insufficient tools to manage supplier performance when this is poor. The overall outcome is to create a consistent commissioning approach for SEN external tuition provision for a named child with a clear pathway back to other educational settings where appropriate, a common specification, clarity of costs and improved contract management tools.
- 2.3. The increased staffing growth budgeted for in the SLA should give the service, capacity for a 108 CYP per term if the 12-week programme of tuition is adhered to. At present (2021-2022) standard tuition services work with 293 CYP, it is predicted that the majority of these will move to SLA when it is fully operational, post January 2023 however, for 115 CYP within the post 16 cohort (2021-2022) we still need to engage with the external market to meet their needs and provide the outcomes required.
- 2.4. A full breakdown for 2021-2022, can be found below including current providers, number of CYP and breakdown of cost inclusive to all post 16 requiring standard tuition.
- 2.5. The table below shows the current providers, spend and number of the CYP cohort requiring tuition post 16

Provider for Post 16 Standard Tuition	Total Spend 2021-2022	Number of CYP per provider			
Tuition Extra (current spend which will include CYP under new scope of SLA)	£1,056,030.00	86			
Classroom Ltd	£16,200.00	1			
Fair Ways Community Benefit Society	£17,760.00	1			
Fresh Start in Education	£15,420.00	1			
Independence Development Ltd	£21,342.00	1			
KMS Kent Ltd	£72,426.45	8			
Teaching Personnel	£305.18	1			
Tuition – KCC re-charge	£15,152.50	5			

Winchmore Tutors	£98,539.00	11
Grand Total	£1,313,175.13	115

- 2.6 For a variety of reasons some CYP will not be able to access mainstream education or be within the scope of the SLA within the Education Programme. Currently their needs are being met by individual bespoke packages delivered via the external market. For example, CYP undertaking GCSEs, riding therapy, vocational programmes and post 16 educational provision or EoTAS.
- 2.7 The table below shows the External Tuition Providers outside the scope of the SLA (The Education Programme), the spend the number of the CYP cohort with complex tuition needs

External Tuition Provider	Total Spend 2021-2022	Number of CYP
		per provider
Tuition Extra (>12hrs)	£388,166.50	14
Write-Trak Ltd	£504,322.00	49
Kings Reach	£171,410.00	6
National Teaching & Advisory Service	£82,550.00	5
Beeline Behaviour Change Ltd	£20,000.00	1
Pay parent	£13,192.00	1
Independence Development Ltd - Edwin	£10,671.00	2
Therapeutic Unit		
Nicola Lythgoe – Sunflowers	£10,500.00	1
Symbol	£5,837.00	1
Nisai Learning	£2,916.66	3
Cambridge Online Education Ltd	£4,000.00	1
Wiltshire Wildlife Trust	£2,600.00	1
Nelson Park Riding Centre	£1,666.68	1
The Reading Doctor (Herne Bay) Ltd	£1,520.00	1
A+bility	£840.00	1
Creepy Claws	£6,210.00	2
Grand Total	£1,226,401.84	90

2.8 The need of the cohorts shown at 2.5 and 2.7 above cannot currently be met by the Education Programme and therefore their needs must be met by the external market.

3. Legislative Context

- 3.1 Kent County Council has a statutory responsibility under The Education Act 1996 to provide education for all Children and Young People until the age of 19, or 25 for those with an EHCP. Associated legislation includes The Children and Families Act 2014, the SEN Code of Practice (2015), the Equality Act 2010 and The Special Educational Needs and Disabilities Regulations 2014.
- 3.2 This work is taking place as a result of the Ofsted and Care Quality Commission (CQC) joint review of SEND provision for Kent CYP and the resulting Written Statement of Action (WSoA) KCC implemented to address the concerns of the review. The commissioning of External Tuition placements is a result of several areas found lacking in the review which are addressed through the following workstreams of the WSoA:

- 2. Inclusive Practice and the Outcomes, Progress and Attainment of Children and Young People
- 3. Quality of Education, Health, and Care Plans
- 4. Joint commissioning and governance

Kent Local Area SEND Written Statement of Action 2019 (https://www.kent.gov.uk/ data/assets/pdf_file/0008/99719/SEND-Written-Statement-of-Action.pdf)

4. Options Appraisal

- 4.1 The Public Contracts Regulations (PCR) 2015 mean that spot purchasing arrangements above the specified financial threshold of £213,477 are not acceptable.
- 4.2 This paper sets out to introduce the available options with further details on the options listed after the table.

Option 1	Do nothing	The services would continue to be delivered via the current spot purchasing arrangements, with no clear pathway out of Tuition, no consistent contract terms or
		contract management tools, no
		clarity of costs and not compliant with PCR 2015.
Funding	Total spend would continue to increase.	
Option 2	Implement a Dynamic Purchasing	The new contractual
	System	arrangements would commence
		on 1 January 2023 (TBC).
Funding	Current spend on External tuition is £3,05	54,000 per annum
Option 3	Expand the current SLA for The	The new contractual
	Education Programme's capacity	arrangements would commence
	and amend to fully meet the	on 1 January 2023 (TBC).
	service's tuition needs (increasing the offer per student)	
Funding	Until the SLA is live and operational it is option.	not possible to fully cost this
Option 4	Recommended Option – Purchase	The new contractual
	services through a 'Modified	arrangements would commence
	Dynamic Purchasing System'	on 1 January 2023 (TBC).
Funding	Current spend on External tuition is £3,05	54,000 per annum

4.3 Option 1 – Do nothing

- 4.4 The services continue to be delivered via the current spot purchasing arrangements no additional staff resources would be required or disruption to delivery of current service to CYP.
- 4.5 **This option is not recommended** as it does not comply with the Public Contract Regulations 2015. Therefore, the current arrangements limit KCC's ability to shape and control the market to ensure the right capacity is available and the right service being delivered. KCC has limited influence over the outcomes of the service and limited contract management tools to improve supplier poor-performance and there is no clear pathway out of tuition for CYP.

4.6 Option 2 – Implement a Dynamic Purchasing System (DPS)

- 4.7 This option would tender and let a DPS to deliver Tuition services. The procurement would use the 'light touch' regime as defined in the Public Contracts Regulations 2015, allowing the tender and contract to be designed around the specific needs of service users.
- 4.8 Implementing a DPS would have limited disruption to the status quo and delivery of current services, though market engagement and support would be required for some providers as part of the procurement. The DPS would allow new entrants into the market to apply to join, with providers being required to pass a quality threshold to be awarded a place on the contract. The DPS can be split into lots to accommodate different specialisms or geographic locations to improve the delivery of services at a local level.
- 4.9 The tender documentation and evaluation methodology can be designed to ensure the procedure is clear and that the tendering process is not a barrier. Support and training will be made available in the use of an eTendering portal such as ProContract. Market engagement will be essential to ensure all suppliers continue to be involved in the tender process.
- 4.10 A formalised contract with a defined pathway out of tuition would enable improved control of costs for tuition services. Establishing a pathway out of tuition would reduce spend in this area.
- 4.11 This option is not recommended as the supply market is a mixture of smaller and more established providers; this could result in a variable appetite for a formal tender process. It is possible that smaller providers lack capacity to complete an 'Invitation To Tender' and therefore impact the continuity of supply.
- 4.12 Option 3 Expand the current SLA for The Education Programme's capacity and amend to fully meet the service's tuition needs (increasing the offer per student)
- 4.13 This option would analyse and assess whether The Education Programme could be expanded to fully meet the SEND Service's need for Tuition services. Increasing the offer, using the new virtual learning platform, and considering other options (e.g., offering small groups at Adult Education Centres etc.) to offer a well-rounded service, as well as linking with Therapies/other areas to ensure the full provision set out in the EHCP is met. There would also be a well-defined pathway out of tuition where appropriate.

- 4.14 Internal provision would enable SEND to provide a holistic service supporting a CYP and delivering education, incorporating wider services as required, such as SEN Therapies. Referrals can be made more quickly through internal processes. Offer would be compliant with statutory guidance by providing full-time education, or as close as possible with needs considered. This approach would also be compliant with Spending the Council's Money and the PCR 2015.
- 4.15 **This option is not recommended**, further increasing the scope of The Education Programme would require additional resources and staffing to ensure the service is able to meet the needs of a wider group of CYP. Additionally, until the new SLA is fully mobilised it is difficult to analyse whether the service can support CYP with specific needs that are not covered at present. This includes alternative EoTAS learning, formal qualifications, and post 16.
- 4.16 If the Education Programme is unable to support these CYP then such services would need to be commissioned separately.
- 4.17 The SLA with The Education Programme has not yet been fully mobilised and will not be at full capacity until January 2023. Moreover, one model of tuition may not meet all the needs of CYP with an EHCP, and the SLA might not be capable of being expanded to meet the current capacity levels required, and variety of services needed.

4.18 Option 4: Recommended Option – Purchase services through a 'Modified Dynamic Purchasing System'

- 4.19 This recommended option would explore whether tuition could be purchased through a 'Modified Dynamic Purchasing System' (MDPS) created using the provisions of the 'light touch' regime in the PCR 2015. Providers would have to be registered with appropriate professional bodies to deliver their services. Provision suitable for the needs of each CYP could be selected primarily on quality, ensuring that the needs of the CYP is paramount. Price will be included in award decision ensuring transparency of costs is made available.
- 4.20 The same challenges with the market as outlined in option 2 need to be considered; market engagement would be required to ensure all providers are involved in the tender and able to submit bids. The tender process would also be less formal than for option 2 and can be adapted to better suit smaller providers.
- 4.21 This framework will establish standard terms and conditions for all providers and ensure clarity of costs. It would provide improved contract management tools, the remedies available to manage performance would be enhanced, and it would ensure a minimum standard of provider capability. It would also provide a defined pathway for each CYP to an onward destination.

- 4.22 Providers will be able to apply to join the MDPS by submitting a Selection Questionnaire (SQ), this will include evaluation against agreed quality criteria and provide an indicative pricing schedule. Support would be made available for providers in the use of ProContract to improve market engagement with the procurement. Providers will be required to confirm they possess appropriate professional qualifications, as described within the specification.
- 4.23 To be awarded a place on the MDPS, Providers will need to evidence that they have suitable professional expertise, suitable insurance cover, relevant Health and Safety policy and appropriate Safeguarding policy. SEND will advise on the requisite quality threshold and evaluation criteria to determine professional competence. Wider support will be sought from Legal, Finance and Health and Safety to ensure all aspects of the contract adhere to KCC policy.
- 4.24 Providers on the framework can join, leave, or resubmit pricing schedules at any time. Call-offs will be based on the most suitable provider to meet the specific educational need of the CYP identified in the EHCP. Selection will be based on a combination of professional expertise and price.
- 4.25 SEND do not currently have an established contract in place, tuition services are spot-purchased. There are no standard contract terms, or specification used to provide consistent outcomes for CYP. Additionally, there is also no due diligence of providers undertaken to ensure a sufficient Safeguarding Policy, Health and Safety Policy, adequate insurance cover and financial robustness.
- 4.26 Tendering and establishing a MDPS, will provide stability and sustainability to this market, begin developing capability with providers and provide a compliant contractual basis for working more closely with providers when planning future requirements. It will also ensure that the above risks are mitigated.
- 4.27 The SEND Service ambition is that fewer children are out of school for less time, therefore providers on the MDPS will be invited to engage in dialogue with KCC to enable shared learning and continuous improvement, driving improvement in the quality of provision. A formalised contractual relationship will enable SEND to identify suitable tuition support to meet the needs of CYP and ensure that capacity is available in the market when needed.
- 4.28 The MDPS will be designed to ensure that tuition for CYP can be purchased quickly using a combination of quality and price criteria, quality will be based on the most suitable provider to meet the needs of the CYP. This process can allow services to be procured quickly and easily. In addition, 'flexible block contracts' (also known as 'soft–block contracts') could be used to reduce costs where there are several CYP requiring tuition from the same provider.
- 4.29 A formalised contract with a defined pathway out of tuition would enable improved control of costs for tuition services. Establishing a pathway out of tuition would reduce spend in this area.

4.30 The table below outlines an indicative timetable for the key procurement activities:

Stage	Date
Prior Information Notice (PIN) issued	September 2022
Call for Competition and SQ issued to Tenderers	September 2022
Deadline for Tenderers questions	November 2022
The Authority's response to Tenderers questions	November 2022
SQ returned by Tenderers	December 2022
Evaluation and tender list approval	January 2023
Award	February 2023
Issue intent to award letters	February 2023
Standstill period complete	February 2023
Mobilisation Period	February 2023

5. Voice of the Child

- 5.1 To make sure that the voice of children and young people is embedded in this commissioning activity, Commissioners will contact the Participation Team to seek views from anyone that has or is receiving Tuition services. We would then talk to the CYP and for them to tell us what it is like to receive these services, what they do or do not like and how and where we can improve, in order that we can include their views in the development of the Service Specification. This will also identify which CYP want to be involved in the creation of the evaluation process, including developing a question from the perceptive of CYP on what is important to them from a Tuition service. This will require Providers to bid using an evidence-based response which the CYP will evaluate and score. In addition to this evaluation process, providers will be required to demonstrate and be scored on how they are able to capture the voice of the child and young person themselves.
- 5.2 We will also liaise with SEN colleagues to contact those CYP in receipt of Tuition services and identify whether they would also like to contribute.
- 5.3 In order for the voices of CYP to be continually heard, it is proposed that the Educational Psychologist Team alongside Commissioners will design a draft survey to be shared with CYP to assess the appropriateness of language and content. This in turn will be incorporated into the survey which will be sent annually to all CYP who are in receipt of Tuition. Specific themes will be identified by the Educational Psychologists who will follow up through a process of qualitative interviews with CYP and feedback accordingly. This will ensure that Tuition Providers are delivering provision in a way that supports CYP in their development and re-engagement with Education.

6. Legal involvement

6.1 The Office of the General Council will be approached to provide legal support to draft the Modified Dynamic Purchasing System contract and advise/support the procurement using the light touch procurement process.

7. Equalities implications

7.1 An EqIA screening has been completed and found a full action plan was not required. This will continue to be developed and reviewed as this project progresses.

8. Other corporate considerations

8.1 Other parts of the Council access Tuition services from the private market. A scoping exercise will be undertaken to see whether this Framework can be adapted to include the requirements of the Virtual School Kent and Community Learning and Skills.

9. Governance

9.1 Overall budget responsibility sits within the Children and Young People and Education's Directorate, with service accountability in the Special Educational Needs and Disabled Children and Young People's Services Division.

10. Conclusions

- 10.1 There is an urgent need to establish a formalised contractual arrangement with suppliers of External Tuition services. This will establish a pathway out of Tuition and ensure consistent outcomes for CYP. It will also provide enhanced contract monitoring tools and control of costs. Considering the supply market involved, a Modified Dynamic Purchasing System is the most appropriate contracting model
- 10.2 Commissioning have worked with SEND to identify methods to improve the use of Tuition to ensure that there is an agreed onward destination for CYP receiving the service. At present the new SLA with the Education Programme is still being mobilised, it is not therefore appropriate to consider further expansion of this service until the SLA is live.

11. Recommendation(s)

- 11.1 The Children, Young People and Education Cabinet Committee is asked to CONSIDER and ENDORSE, or MAKE RECOMMENDATIONS to the Cabinet Member for Integrated Children's Services on the proposed decision to:
- A) Implement a 'Modified Dynamic Purchasing System' for Special Educational Needs External Tuition provision to fulfil the Council's responsibilities in meeting the needs identified in a child's Education, Health and Care Plan.
- B) Delegate decisions on the establishment of the new arrangements to the Corporate Director for Children, Young People and Education, or other Officer as instructed by the Corporate Director for Children, Young People and Education, in consultation with the Cabinet Member, to implement the Decision.

12. Background Documents

Internal Tuition SLA Key Decision

13. Contact details:

Report Authors:

Christy Holden, Head of Strategic Commissioning (Children and Young People) 03000 415356 Christy.Holden@kent.gov.uk

Jamie Brooks, Senior Commissioner 03000 419430 Jamie.brooks@kent.gov.uk

Relevant Directors:

Mark Walker, Director of SEN and Disabled Children and Young People Services 03000 415534 Mark.walker@kent.gov.uk



KENT COUNTY COUNCIL - PROPOSED RECORD OF DECISION

DECISION TO BE TAKEN BY:

Sue Chandler

Cabinet Member for Integrated Children's Services

DECISION NO:

22/00078

For publication [Do not include information which is exempt from publication under schedule 12a of the Local Government Act 1972]

Key decision: YES

Key decision criteria. The decision will:

- a) result in savings or expenditure which is significant having regard to the budget for the service or function (currently defined by the Council as in excess of £1,000,000); or
- b) be significant in terms of its effects on a significant proportion of the community living or working within two or more electoral divisions which will include those decisions that involve:
 - the adoption or significant amendment of major strategies or frameworks;
 - significant service developments, significant service reductions, or significant changes in the way that services are delivered, whether County-wide or in a particular locality.

Subject Matter / Title of Decision

Special Educational Needs (SEN) - External Tuition Services

Decision:

As Cabinet Member for Integrated Children's Services, I agree to:

- A) Implement a Modified Dynamic Purchasing System for Special Educational Needs External Tuition provision to fulfil the Council's responsibilities in meeting the needs identified in a child's Education, Health and Care Plan (EHCP).
- B) Delegate decisions on the establishment of the new arrangements to the Corporate Director for Children, Young People and Education, or other Officer as instructed by the Corporate Director for Children, Young People and Education, in consultation with the Cabinet Member

Reason(s) for decision:

- Decision
 - Decision required because the total value of contracts will exceed threshold for a Key Decision.
- Background
 - Kent County Council currently purchases Tuition Services from a variety of external suppliers, providing educational support to Children and Young People (CYP). These services are currently spot purchased without formal established contracts and specifications, leading to concerns of due diligence of providers, inconsistent outcomes, and questionable value for money. SEND is seeking to secure a range of suitable and experienced providers to deliver Tuition Services for those children of compulsory school Page 107

age and post 16 who, by reason of exclusion from school or otherwise, will not receive a suitable education without such arrangements.

Options Appraisal

- 1. Do nothing
- 2. Establish a Dynamic Purchasing System (DPS)
- 3. Expand the current Service Level Agreement SLA for the Education Programme capacity and amend to fully meet the service's tuition needs (increasing the offer per student)
- 4. Establish a Modified Dynamic Purchasing System (MDPS)

Recommended is Option 4, to establish a Modified Dynamic Purchasing System, as this would enable KCC to stabilise this market and allow better planning for future demand for services. This option is also preferrable for smaller providers.

A MDPS framework is to ensure best outcomes for children and young people. Will provide some stability and sustainability to this market and provide a compliant contractual basis to work more closely with providers when planning future requirements.

- The risks involved with not taking this decision include:
 - continued non-compliant spend (PCR 2015)
 - inconsistent provision and outcomes for CYP with EHC Plans.
 - KCC limited influence to shape and control the market to ensure the right capacity and provision is available.

Strategic Plan

- This will support the following strategic outcomes of KCC:
 - Respond to national policy changes on SEND provision, work with SEND families to rapidly improve the service provided to SEND children and work with mainstream schools so more can accept and meet the needs of children with SEND, increasing choice and proximity of school places.

- Framing Kent's Future Our Council Strategy, 2022-2026

- .

In addition, this service will support achievement of the following priorities:

- Special Educational Needs and Disability (SEND): We are committed to working in partnership to make the necessary improvements for children and young people with SEND and their families.
- Implementing the Kent Special Educational Needs and Disabilities (SEND) Written Statement of Action Plan: [...] Following the result of our Ofsted and Care Quality Commission (CQC) inspection in 2019, we are focusing on designing better, more inclusive services to improve the quality of services for children and young people with SEND.
- Support for vulnerable young people: Our role is to champion children, young people, parents and families. We want to improve life chances and close the achievement gap for vulnerable young people.

KCC Strategic Delivery Plan, 2020-23

Financial Implications

- The SEN spend for External Tuition Provision is summarised below:

SEN Spe	nd	Financial Year				
		2017-2018	2018-2019	2019-2020	2020-2021	2021-2022
External	Tuition	£862,000	£924,000	£1,391,000	£2,244,000	£ 3,054,000
Spend						
The	Education	£141,000	£130,000	£ 157,000	£274,000	£ 206,000
Programn	ne					
Total		£1,003,000	£1,054,000	£1,548,000	£2,518,000	£3,260,000
SEND Sp	end					
Allocated	budget		£851,000	£ 851,000	£ 851,000	£ 2,350,000

- These provisions fall under the Special Educational Needs & Psychology Services key service line within Special Educational Needs and Disabilities (SEND) Division budget, line 65 in the 2021/22 KCC Budget.

Legal Implications

- Kent County Council has a statutory responsibility under The Education Act 1996 to provide education for all CYP until the age of 19, or 25 for those with EHC Plans. Associated legislation includes The Children and Families Act 2014, the SEN Code of Practice (2015), the Equality Act 2010 and The Special Educational Needs and Disabilities Regulations 2014.
- Continuing with the current arrangements will remain non-compliant with PCR 2015.

• Equalities implications

- An Equality Impact Assessment (EqIA) screening has been completed and has concluded that the proposed decision does not present any adverse equality impact.

Cabinet Committee recommendations and other consultation:

The Children's and Young People Cabinet Committee will consider this decision on 13 September 2022.

Any alternatives considered and rejected:

- Option 1, to do nothing, was discounted because the spend is non-compliant with the Public Contract Regulations (PCR) 2015. Therefore, the current arrangements limit KCC's ability to shape and control the market to ensure the right capacity and provision is available. KCC has limited influence over the outcomes of the service and limited contract management tools to improve supplier poor-performance.
- **Option 2**, Implementing a Dynamic Purchasing System (DPS), would have limited disruption to status quo and delivery of current services. The market is complex, with a mixture of size and type of suppliers. These differing categories of supplier could result in a variable appetite for a formal tender process, possibly impacting continuity of supply.
- **Option 3**, Expand The Education Programme's capacity to fully meet the service's needs (maintaining the current offer per student)
- Spend would be compliant with PCR 2015. Internal provision does enable SEND to manage all aspects of provision supporting a CYP and delivering education, incorporating other services as required, such as SEN Therapies.

- Further increasing the scope of The Education Programme would require additional resources and staffing to ensure the needs of CYP are met. There will still be CYP with specific needs that are not covered, such as alternative Educated other Than At School (EoTAS) learning and qualifications and post 16, such services can be commissioned as a separate activity.
- The new SLA with The Education Programme has not yet been fully implemented.

	lessons learnt, and potential risks have not been fully explored. The service will not be a full capacity until January 2023. Moreover, one model of tuition would not meet all th needs of CYP with an EHCP, and the SLA could not meet the current capacity level required.			
•	rest declared when the decis Officer: None	ion was taken ai	nd any dispensation	granted by the
Signed			 Date	

From: Shellina Prendergast, Cabinet Member for Education and Skills

Sarah Hammond, Corporate Director for Children, Young People

and Education

To: Children's, Young People and Education Cabinet Committee -

12 October 2022

Subject: Alterations to the Academic School Year 2022-23

Decision Number: 22/00091

Past Pathway of Decision: Cabinet Member decision 21/00054 - School Term

Dates for 2022-23

Future Pathway of Paper: Cabinet Member Decision

Electoral Division: All

Classification: Unrestricted

Summary:

Following the Government announcement that there will be an additional bank holiday on Monday 19 September 2022 to mark the occasion of the State Funeral of Her late Majesty Queen Elizabeth II, this report advises the Cabinet Committee that the school academic calendar 2022-23 for LA controlled Schools should be updated accordingly to mark the occasion.

Recommendation(s):

The Children's, Young People and Education Cabinet Committee is asked to consider and endorse or make recommendations to the Cabinet Member for Education and Skills on the proposed decision to:

(i) alter the school academic calendar 2022-23 for local authority-maintained schools to allow for the additional bank holiday on 19 September 2022.

1. Introduction

- 1.1 In England, local authority-maintained schools operating according to the School Teachers' Pay and Conditions Document (STPCD) must open for 195 days.
- 1.2 Of these, a maximum of 190 days involve teaching children and young people. The remaining five days are non-teaching days when teachers may be asked to undertake other duties related to their role as a teacher. These are often known as in-service training (INSET) days.
- 1.3 The school term dates for Kent community, voluntary-controlled, community special or maintained nursery schools are determined by KCC and the local authority is the employer.

2. Proposal

- 2.1 In the DfE guidance *National Mourning Advisory Education Guidance under* section 15 *Bank Holidays*, it states:
 - The bank holiday announcement will not mean teachers will be required to teach an additional day. The DfE will reduce the minimum number of sessions for this school year via regulations and change the definitions in the schoolteachers' pay and conditions document for the current year.
- 2.2 In essence, teachers will teach one less day for the academic year 2022/23, down from 195 to 194 (including INSET days), or down from 190 to 189 (excluding INSET days) across 1,258.5 hours as opposed to 1,265 hours of directed time. An extra day of holiday will therefore need to be allocated by KCC as the employer.

3. Legal Implications

3.1 KCC as the employer must administer these changes enacted by the DfE

4. Equalities implications

4.1 The original EqIA has been reviewed and no updates were necessary. The document was presented to the Cabinet member and CYPE Cabinet Committee, as part of the democratic process.

5. Recommendation

The Children's, Young People and Education Cabinet Committee is asked to consider and endorse or make recommendations to the Cabinet Member for Education and Skills on the proposed decision to:

(i) alter the school academic calendar 2022-23 for local authority-maintained schools to allow for the additional bank holiday on 19 September 2022.

Background Documents

10.1 Term Dates 2022-23
School Term Dates for 2022/23 | Let's talk Kent

11. Contact details

Relevant Director
Christine McInnes
Director of Education
Tel number: 03000418913
Christine.mcinnes@kent.gov.uk

Lead Officer:
Ian Watts
AEO North Kent
Telephone number 03000414302
Email address; ian.Watts@kent.gov.uk

KENT COUNTY COUNCIL - PROPOSED RECORD OF DECISION

DECISION TAKEN BY:

Shellina Prendergast,

Cabinet Member for Education and Skills

DECISION NO: 22/00091

For publication [Do not include information which is exempt from publication under schedule 12a of the Local Government Act 1972]

Key decision: No

Subject Matter / Title of Decision

Alteration to Academic School Year 2022-23

Decision:

As Cabinet Member for Education and Skills, I agree to: alter the school academic calendar 2022-23 for local authority-maintained school to allow for the additional bank holiday on 19 September 2022.

Reason(s) for decision:

- 1.1 In England, local authority-maintained schools operating according to the School Teachers' Pay and Conditions Document (STPCD) must open for 195 days.
- 1.2 Of these, a maximum of 190 days involve teaching children and young people. The remaining five days are non-teaching days when teachers may be asked to undertake other duties related to their role as a teacher. These are often known as in-service training (INSET) days.
- 1.3 The school term dates for Kent community, voluntary-controlled, community special or maintained nursery schools are determined by KCC and the local authority is the employer.
- 2. Proposal
- 2.1 In the DfE guidance National Mourning Advisory Education Guidance under section 15 Bank Holidays, it states:

The bank holiday announcement will not mean teachers will be required to teach an additional day. The DfE will reduce the minimum number of sessions for this school year via regulations and change the definitions in the schoolteachers' pay and conditions document for the current year.

- 2.2 In essence, teachers will teach one less day for the academic year 2022/23, down from 195 to 194 (including INSET days), or down from 190 to 189 (excluding INSET days) across 1,258.5 hours as opposed to 1,265 hours of directed time. An extra day of holiday will therefore need to be allocated by KCC as the employer.
- 3. Legal Implications
- 3.1 KCC as the employer must administer these changes enacted by the DfE
- 4. Equalities implications

4.1 The original EqIA has been reviewed and no update was presented to the Cabinet member and CYPE Cabinet process.	•
Cabinet Committee recommendations and other consumers of the Cabinet Committee on 20 September 2022. https://democracy.kent.gov.uk/ieListDocuments.aspx?Cld=	Children's, Young People and Education
Any alternatives considered and rejected: The Government have announced that there will be an September 2022 to mark the occasion of the State Funer KCC as the employer must administer these changes enactions.	al of Her late Majesty Queen Elizabeth II
Any interest declared when the decision was taken Proper Officer: None	and any dispensation granted by the
signed	date

From: Shellina Prendergast, Cabinet Member for Education and Skills

Sue Chandler, Cabinet member for Integrated Children's

Services

Sarah Hammond, Corporate Director for Children, Young People

and Education

To: Children's and Young People's Cabinet Committee – 12 October

2022

Subject: DECISIONS TAKEN OUTSIDE OF THE CABINET COMMITTEE

MEETING CYCLE

Classification: Unrestricted

FOR INFORMATION ONLY

Summary: The attached decisions were taken between meetings as they could not reasonably be deferred to the next programmed meeting of the Children's, Young People and Education Cabinet Committee for the reason set out below.

Recommendation(s):

Cabinet Committee is asked to NOTE that the following decisions have been taken in accordance with the process as set out in Part 2 paragraph 12.35 of the Constitution: 22-00077 - Whitfield Aspen Primary School (Dover) sports field

20/00007 - Proposal to expand Pilgrims Way Primary school, Pilgrims Way,

Canterbury, Kent, CT1 1XU by increasing the Published Admissions Number (PAN) from 45 places to 60 places from September 2024.

22/00079 - Supported Accommodation

22/00064 - Additional funding to complete the expansion of Whitfield Aspen Primary School (Dover) onto a satellite site

22/00080 - Provision of temporary premises to enable Chilmington Green Secondary School to open off-site in September 2023.

1. Introduction

- 1.1 Set in accordance with the Council's governance arrangements, all Significant or Key Decisions must be listed in the Forward Plan of Key Decisions and should be submitted to the relevant Cabinet Committee for endorsement or recommendation prior to the decision being taken by the Cabinet Member or Cabinet.
- 1.2 For the reason set out below it has not been possible for these decisions to be discussed by the Cabinet Committee prior to being taken by the Cabinet Member or Cabinet. Therefore, in accordance with process as set out in Part 2 paragraph 12.35 of the Constitution, the following decisions were taken and published to all Members of this Cabinet Committee and the Scrutiny Committee.

2. Decision

22/00077 - Whitfield Aspen Primary School (Dover) sports field

- 2.1 To complete the works to provide the School with the facilities it requires at a quality level that is appropriate, safe, and long lasting, £1.5m of additional funding is needed. One aspect of the works, the provision of the sports field, is time critical. The seasonal nature of these works necessitates the commencing in September 2022, in order to ensure this was available for September 2023.
- 2.2 Delaying any approval for the works would mean the field not being available until Easter 2024. To enable the contract to progress this work to be let, a non-key decision (22/00077) was taken by the Cabinet member for Education and Skills to allocate £275,000 of funding. The contract cost is circa £450k. Other funding in the project is covering the difference, pending a key decision 22/00064 Additional funding required to complete the construction of the expansion of Whitfield Aspen Primary School (Dover) onto a satellite site on the remaining funding required, which is £1.225m. Decision 22/00064 will be considered by the Children's, Young People and Education Cabinet Committee on 13 September 2022.

20/00007 - Proposal to expand Pilgrims Way Primary school, Pilgrims Way, Canterbury, Kent, CT1 1XU by increasing the Published Admissions Number (PAN) from 45 places to 60 places from September 2024.

2.3 It has been necessary to take this decision outside of the committee cycle as the Children's, Young People and Education (CYPE) Cabinet Committee on 13 September 2022 had to be postponed following the sad passing of Queen Elizabeth II. The reason this decision cannot wait until the next CYPE Cabinet Committee is that the DfE have confirmed that they need to receive a signed s151 letter for Pilgrims Way by 30th September at the latest. Failure to do this will cause a delay to the project and additional costs will be incurred to ensure the project is completed on time.

22/00079 - Supported Accommodation

- 2.4 It has been necessary to take this decision outside of the committee cycle as the Children's, Young People and Education (CYPE) Cabinet Committee on 13 September 2022 had to be postponed following the sad passing of Queen Elizabeth II. The reason this decision cannot wait until the next CYPE Cabinet Committee is that the contract providers have requested a 10% increase for the 5 and 6 month contracts that end in March, and any delay means
 - a) we cannot communicate and negotiate for as long,
 - b) contractors realise KCC will have no other option and are likely to increase costs from April, and
 - c) Commissioning want to focus on the contract from October 2023, which if delayed it will reduce the time they have to carry out this task.
 - d) Members of the Committee feel pressurised into agreeing a contract when the contracts are nearing the end date and this has led to previous decisions being taken to Scrutiny over timings.

22/00064 - Additional funding to complete the expansion of Whitfield Aspen Primary School (Dover) onto a satellite site

2.5 It has been necessary to take this decision outside of the committee cycle as the Children's, Young People and Education (CYPE) Cabinet Committee on 13 September 2022 had to be postponed following the sad passing of Queen Elizabeth II. The decision cannot wait until the next CYPE Cabinet Committee

as there are safety concerns which need to be addressed and a delay in moving forward on these matters would exacerbate the issue. Although the immediate issue of letting the contract for the playing field has been addressed in decision 22-00077 other issues highlighted in this report remain.

22/00080 - Provision of temporary premises to enable Chilmington Green Secondary School to open off-site in September 2023.

2.6 It has been necessary to take this decision outside of the committee cycle as the Children's, Young People and Education (CYPE) Cabinet Committee on 13 September 2022 had to be postponed following the sad passing of Queen Elizabeth II. The reason this decision cannot wait until the next CYPE Cabinet Committee is the DfE wish to confirm to United Learning Trust that, subject to the Secretary of State for Education approving a funding agreement, move forward with a September 2023 opening. To give this confirmation, DfE require KCC to commit to providing a temporary site and buildings for the school to open in. Delay in providing this will delay the DfE's decision, which has a knock on for the timing of them entering contract to build the new school, which in turn increases the risk that KCC would need to provide temporary accommodation for a longer period, with the costs associated. It also reduces the time the new school has to market, recruit and provides parents with less opportunity to apply for school places with knowledge of the changing options. This would not be able to wait until October or November 2022.

3. Recommendations:

Cabinet Committee is asked to NOTE that the following decisions have been taken in accordance with the process as set out in Part 2 paragraph 12.35 of the Constitution:

- 22/00077 Whitfield Aspen Primary School (Dover) sports field 20/00007 Proposal to expand Pilgrims Way Primary school, Pilgrims Way, Canterbury, Kent, CT1 1XU by increasing the Published Admissions Number (PAN) from 45 places to 60 places from September 2024.
- 20/00007 -Proposal to expand Pilgrims Way Primary school, Pilgrims Way, Canterbury, Kent, CT1 1XU by increasing the Published Admissions Number (PAN) from 45 places to 60 places from September 2024.
- 22/00079 Supported Accommodation
- 22/00064 Additional funding to complete the expansion of Whitfield Aspen Primary School (Dover) onto a satellite site
- 22/00080 Provision of temporary premises to enable Chilmington Green Secondary School to open off-site in September 2023.

4. Background Documents

- 1. 22/00077 Whitfield Aspen Primary School (Dover) sports field
- 2. 20/00007 Proposal to expand Pilgrims Way Primary school, Pilgrims Way, Canterbury, Kent, CT1 1XU by increasing the Published Admissions Number (PAN) from 45 places to 60 places from September 2024.
- 3. 22/00079 Supported Accommodation
- 4. 22/00064 Additional funding to complete the expansion of Whitfield Aspen Primary School (Dover) onto a satellite site
- 5. 22/00080 Provision of temporary premises to enable Chilmington Green Secondary School to open off-site in September 2023.

5. Contact details

Report Author:
Louise Dench
Democratic and Business Process
Senior Officer
03000 416027
Louise.dench@kent.gov.uk

Relevant Corporate Director:
Sarah Hammond
Corporate Director Children, Young
People and Education
03000 411488
sarah.hammond@kent.gov.uk

CHILDREN'S, YOUNG PEOPLE AND EDUCATION CABINET COMMITTEE - WORK PROGRAMME 2022/23

29 NO	OVEMBER 2022	
•	School Expansions/Alterations	Standing Item
•	Performance Monitoring	Standing item
•	SEND Update	Standing Item
•	Ofsted Update	Standing item
•	Kent Commissioning Plan update	Added at 4 August agenda setting
•	Contracts Register – TBC by Louise Dench	Added at 4 August agenda setting
•	The Government's response to the Care review expected by November	Added at 4 August agenda setting
•	Inflationary Pressures on Capital Construction Programmes	Added at 4 August agenda setting
• Pag	Adolescent Response Team and the extension of the project	NEW
Эе ,	Open Access – Commissioned Services Contracts	NEW
119	LADO Annual Report	NEW
•	Work Programme 2023	Standing item
17 JA	NUARY 2023	
•	Coordinated Schemes for primary and secondary schools in Kent and admission arrangements for infant, junior and primary and secondary community and voluntary controlled schools 2023-	
<u> </u>	24 School Evancions/Alterations	Standing Itom
•	School Expansions/Alterations	Standing Item
•	Performance Monitoring	Standing item Standing Item Standing item
•	SEND Update	Standing Item 9
•	Ofsted Update	Standing item

Family Hub update	Added at 4 August agenda setting	
Update on Safety Valve agreement	Added at 4 August agenda setting	
Kent Safeguarding Children Multi-Agency	NEW	
Partnership Annual Report	INC. VV	
Work Programme 2023	Standing item	
VVOIKT TOGICITITIC 2023		
8 MARCH 2023		
Post-16 Transport Policy	Annual Decision	
 Annual presentation of risk reports 	Annual report	
SACRE Report	Annual report	
Complaints and Representations Report	Annual report	
School Expansions/Alterations	Standing Item	
¬ • Performance Monitoring	Standing item	
⊕ SEND Update	Standing Item	
 Ofsted Update 	Standing item	
8 • 0 − 5 Strategy	Added at 4 August agenda setting	
Work Programme 2023	Standing item	
16 MAY 2023		
School Term dates 2024-25		
Kent Commissioning Plan Update	Bi-annual report	
 Post 16 Transport Policy Statement 2022/23 	Annual report	
 School Expansions/Alterations 	Standing Item	
Performance Monitoring	Standing item	
SEND Update	Standing Item	
Ofsted Update	Standing item	
Work Programme 2023	Standing item	

18 JULY 2023			
School Expansions/Alterations	Standing Item		
Performance Monitoring	Standing item		
SEND Update	Standing Item		
Ofsted Update	Standing item		
 Work Programme 2023 	Standing item		

Items for Consideration that have not yet been allocated to a meeting	

Updated: 27/09/22

Page 121

This page is intentionally left blank